# **Mission Training Plan**

# for

# Headquarters and Headquarters Detachment,

# **Personnel Group**

OCTOBER 2003

DISTRIBUTION RESTRICTION: Approved for public release; distribution is unlimited

HEADQUARTERS DEPARTMENT OF THE ARMY This publication is available at Army Knowledge Online (<u>www.us.army.mil</u>) and the General Dennis J. Reimer Training and Doctrine Digital Library at (<u>www.adtdl.army.mil</u>)

HEADQUARTERS DEPARTMENT OF THE ARMY Washington, DC, 17 October 2003

<sup>\*</sup>ARMY TRAINING AND EVALUATION PROGRAM No. 12-402-MTP

# **MISSION TRAINING PLAN**

# MISSION TRAINING PLAN FOR HEADQUARTERS AND HEADQUARTERS DETACHMENT, PERSONNEL GROUP

# TABLE OF CONTENTS

#### PAGE

TABLE OF CONTENTS	i
PREFACE	iii
CHAPTER 1. UNIT TRAINING 1-1. General 1-2. Supporting Material 1-3. Contents	<b>1-1</b> 1-1 1-1 1-2
<ul> <li>1-4. Operational Environment</li> <li>1-5. Missions and Tasks</li> <li>1-6. Warrior Ethos</li></ul>	1-2 1-3 1-3 1-3 1-5 1-8 1-8
CHAPTER 2. TRAINING MATRIX 2-1. General 2-2. Mission to Collective Tasks Matrix	<b>2-1</b> 2-1 2-1
CHAPTER 3. MISSION OUTLINE/TRAINING PLAN	<b>3-1</b> 3-1 3-2 3-3 3-3 3-4 3-5
CHAPTER 4. TRAINING EXERCISES	<b>4-1</b> 4-1 4-1 4-1 4-1

<sup>\*</sup>This publication supersedes ARTEP 12-402-MTP, 30 Sep 1993.

DISTRIBUTION RESTRICTION: Approved for public release; distribution is unlimited.

### Page

CHAPTER 5.	TRAIN	NG AND EVALUATION OUTLINES	5-1
	5-1.	Introduction	5-1
	5-2.	Structure	5-1
	5-3.	Format	5-1
	5-4.	Use	5-2
CHAPTER 6.	EXTER	NAL EVALUATION	6-1
	6-1.	General	6-1
		Preparing the Evaluation	6-1
	6-3.	Selecting Observer Controllers	6-1
	6-4.	Training the Observer Controllers	6-1
	6-5.	Recording External Evaluation Information	6-2
	6-6.	Selecting and Training Opposing Forces	6-2
		Conducting the Evaluation	6-3
	6-8.	Conducting the After-Action Review	6-4
APPENDIX A	- THRE	AT ASSESSMENT	A-1
APPENDIX B	- TRAIN	IING SAFETY AND ENVIRONMENTAL PROTECTION	B-1
GLOSSARY		Gloss	ary - 1
REFERENCE	S	Referen	ces - 1
USER FEEDE	ВАСК	Questionn	aire - 1

### PREFACE

1. This Army Training and Evaluation Program (ARTEP) Mission Training Plan (MTP) provides the primary comprehensive training program for a Personnel Group, table of organization and equipment (TOE) 12402L000, to perform its critical wartime mission. The ARTEP MTP is for use by unit leaders, the primary trainers, to prepare for, conduct, and evaluate their training.

2. The cornerstone of this ARTEP MTP is the unit's TOE mission. All ARTEP MTP materials focus on helping the unit train the collective and individual tasks that, when performed together, enable the unit to accomplish its TOE missions. The ARTEP MTP directly links individual tasks and collective tasks to mission accomplishment. In addition to stating what tasks a unit must accomplish to perform its mission, this document also suggests how a unit should train the tasks.

3. All training must be task-based and performed to standard. The standards in this ARTEP MTP describe the minimum level of performance a unit must achieve in order to successfully perform its mission. While higher headquarters may raise these standards, it should never reduce them.

4. Basic doctrinal guidance for the Personnel Group is contained in FM 12-6, Personnel Doctrine. How doctrine is trained is addressed in FMs 7-0, Training the Force, and 7-1, Battle Focused Training.

5. Unless otherwise stated, whenever the masculine gender is used, both men and women are included.

6. The proponent for this publication is Headquarters, Training and Doctrine Command (HQ TRADOC). Submit recommendations for changes to improve this publication on Department of the Army Form (DA Form) 2028, Recommended Changes to Publications and Blank Forms, to COMMANDER, US ARMY SOLDIER SUPPORT INSTITUTE (USASSI), ATTN: ATSG-TD, 10000 HAMPTON PARKWAY, FORT JACKSON, SOUTH CAROLINA 29207-7025.

# **CHAPTER 1**

### **Unit Training**

1-1. <u>General</u>. This Army Training and Evaluation Program Mission Training Plan (ARTEP MTP) provides the commander and leaders with guidance on how to train the key missions of the unit. The specific details of the unit's training program will depend on the following factors:

- a. Unit's Mission Essential Task List (METL).
- b. Chain of command training directives and guidance.
- c. Training priorities of the unit.
- d. Availability of training resources and areas.

1-2. <u>Supporting Material</u>. This MTP describes a critical mission-oriented unit-training program that is part of the next higher echelon's training program. Figure 1-1 illustrates the relationship of the following supporting materials for this unit's training program:

a. ARTEP 12-602-MTP and 12-402-MTP. These MTPs indicate the relationship of the next higher headquarters training program to the unit's training mission.

b. Soldier Training Publications:

(1) Soldier's Manuals (SM) and Soldier's Manual/Trainer's Guide (SM/TG) for the appropriate Military Occupational Specialty (MOS) and skill levels.

(2) Officer Foundation Standards (OFS) Manuals (formerly Military Qualification Standards (MQS)).

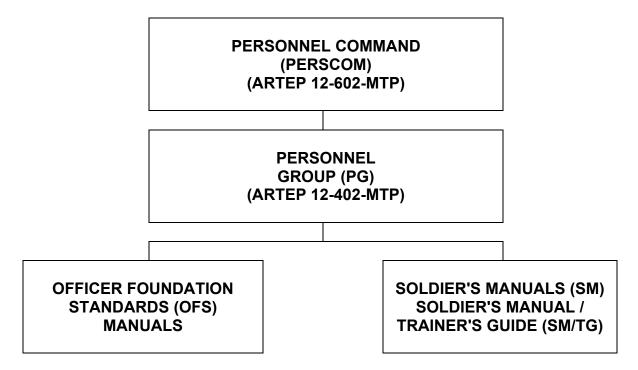


Figure 1-1. MTP Echelon Relationship Diagram

1-3. Contents. The MTP is organized into six chapters:

a. Chapter 1, Unit Training, provides the explanation and organization of the MTP. This chapter explains how to use this MTP for establishing an effective training program.

b. Chapter 2, Training Matrix, provides the relationship between missions and collective tasks.

c. Chapter 3, Mission Outline/Training Plan, provides the mission orientation for training. It is used to determine training activities to be performed to achieve critical wartime proficiency. The mission outline presents a graphic portrayal of the relationship between the critical wartime mission and the subordinate tasks inherent to that mission.

d. Chapter 4, Training Exercises, consists of a field training exercise (FTX) and its supporting situational training exercises (STX). They provide training information and a pre-constructed scenario, and can serve as a part of an internal or external evaluation. Commanders can modify these exercises to suit their units' training needs.

e. Chapter 5, Training and Evaluation Outlines (T&EO), provides the training and evaluation criteria for all the tasks this unit must master to effectively perform its mission. Each task is a T&EO that identifies task steps, performance measures, individual and leader tasks, and opposing force (OPFOR) counter-tasks. Each T&EO is part of a mission and, in various combinations, composes training exercises in Chapter 4.

f. Chapter 6, External Evaluation, provides instructions and examples for the planning, preparation, and execution of an external evaluation.

#### 1-4. Operational Environment.

a. Commanders and leaders at all levels must conduct training with respect to a wide variety of missions across the full spectrum of operations. These operations may include combined arms, joint, multinational, and interagency considerations, and span the entire breadth of terrain and environmental possibilities. Commanders must always strive to set the training conditions as closely as possible to those expected for actual operations.

b. The operational missions of the Army include not only war, but also military operations other than war (MOOTW). Offensive and defensive operations normally dominate military operations in war, along with some small-scale contingencies. Stability operations and support operations normally dominate in MOOTW. Commanders may combine different types of operations simultaneously or sequentially to accomplish missions in war and MOOTW. The wide range of possible missions complicates training, as Army forces cannot train for every possible mission. Army forces train for war and prepare for other specific missions as time and circumstances permit and contingencies direct.

c. Army forces use a train-alert-deploy sequence. We cannot count on the time or opportunity to correct or make up training deficiencies after alert or deployment. Maintaining forces that are ready now, places increased emphasis on training and the priority of training. This concept is a key link between operational and training doctrine.

d. Units train to be ready for war based on the requirements of a concise and specific mission; in the process they develop a foundation of combat skills that can be refined based on the requirements of the assigned mission. In the train-alert-deploy process, commanders use whatever time the alert cycle provides to continue refinement of mission-focused training. Training continues during time available between alert notification and deployment, between deployment and employment, and even during employment as units adapt to the specific battlefield environment and assimilate combat replacements.

1-5. <u>Missions and Tasks</u>. This MTP will support the specified mission found in the table of organization and equipment (TOE), and implied missions that this unit must perform in order to accomplish that mission. The commander may supplement these missions with his own. The following is a listing of the missions for this unit:

a. TOE Mission. Provide Human Resources Support. Sustain corps personnel readiness and exercise command and control over assigned personnel units. This mission includes management of critical personnel systems and synchronization of the corps personnel network.

- b. Implied Missions:
  - (1) Conduct Mobilization/Deployment Operations.
  - (2) Relocate Unit.
  - (3) Conduct Human Resources Support Operations.
  - (4) Conduct Redeployment/Demobilization Operations.

c. Each of these missions may be trained individually or jointly with other missions. Training is based on the criteria described in the T&EOs. Several T&EOs can be trained as an STX. Various combinations of STXs can be used to develop an FTX for the unit to practice its entire mission responsibility. Several STXs can be used to evaluate the unit's ability to perform multiple missions under stress in a realistic environment.

d. Individual soldier tasks (including those identified in chapter 5 as "leader tasks") that support the unit's missions are trained and mastered to appropriate STP (SM, SM/TG, OFS Manual) standards through unit training, battle simulations, and execution of the unit's missions.

#### 1-6. Warrior Ethos.

a. The Warrior Ethos, introduced in initial entry training and emphasized throughout all phases of institutional training, must continue to be developed and emphasized in unit training. It must become a way of life for all soldiers. It must be the foundation of all Army operations and activities. Leaders must assess and refine all unit training, operations, and other activities to assure that they clearly and emphatically support building and maintaining the Warrior Ethos.

b. The Warrior Ethos drives personal commitment to excellence and ethical mission accomplishment. It is a fundamental characteristic of our soldiers, which sets them apart from all others in the world. It exemplifies ethical behavior and Army values. The Warrior Ethos forms the foundation for the American Soldier's spirit and total commitment to victory, in peace and war. Soldiers put the mission first, refuse to accept defeat, never quit, and never leave a fellow soldier behind. Their absolute faith in themselves and their comrades and their unwavering commitment to the nation makes the United States Army invariably persuasive in peace and invincible in war.

1-7. <u>Principles of Training</u>. This MTP is based on the following ten training principles as described in FMs 7-0, Training the Force, and 7-1, Battle Focused Training.

#### a. Commanders are Responsible for Training.

(1) Commanders are responsible for the training and performance of their soldiers and units. They are the primary training managers and trainers for their unit, are actively engaged in the training process, and adhere to the principles of training. To accomplish their responsibilities, commanders must.

- -- Be present at training to maximum extent possible
- -- Base training on mission requirements

- -- Train to applicable Army standards
- -- Assess current levels of proficiency
- -- Provide the required resources
- -- Develop and execute training plans that result in proficient individuals, leaders, and units

(2) Commanders delegate authority to NCOs within the chain of command as the primary trainers of individuals, crews, and small teams. They hold NCOs responsible for conducting standards-based, performance-oriented, battle-focused training and provide feedback on individual, crew, and team proficiency.

b. <u>NCOs Train Individuals and Small Teams</u>. NCOs continue the soldierization process of newly assigned enlisted soldiers, and begin their professional development. NCOs are responsible for conducting standards-based, performance-oriented, battle-focused training. They identify specific individual and small team tasks that support the unit's collective mission essential tasks. They plan, prepare, rehearse, execute, and evaluate training. They conduct after action reviews (AAR) to provide feedback to the commander on individual and small team proficiency. Senior NCOs coach junior NCOs to master a wide range of individual tasks.

c. <u>Train as a Combined Arms and Joint Team</u>. The Army provides a Joint Force Commander (JFC) with trained and ready forces that expand the command's range of military options in full spectrum operations. Army commanders tailor and train forces to react quickly to any crisis. Army forces provide a JFC the capability to:

- -- Seize areas previously denied by the enemy
- -- Dominate land operations
- -- Provide support to civil authorities

d. <u>Train for Combat Proficiency</u>. The goal of all training is to achieve defined standards. This develops and sustains combat capable warfighting organizations. To achieve this, units must train to standard under realistic conditions. Achieving standards requires hard work by commanders, staff officers, unit leaders, and soldiers. Commanders and leaders must seek realism in training, yet must operate within the confines of safety and common sense. They must also be willing to initially accept less than perfect results.

(1) Realistic conditions. Tough, realistic, and intellectually and physically challenging training excites and motivates soldiers and leaders. Realistic training builds competence and confidence by developing and honing skills, and inspires excellence by fostering initiative, enthusiasm, and eagerness to learn. Successful completion of each training phase increases the capability and motivation of individuals and units for more sophisticated and challenging achievements. This is a commander's continuous quest.

(2) Performance oriented. Units become proficient in the performance of critical tasks and missions by actually practicing or doing the tasks and missions. Soldiers learn best by doing, using an experiential, hands-on approach. Commanders and subordinate leaders are responsible to plan and develop training that will provide these opportunities.

e. <u>Train to Standard Using Appropriate Doctrine</u>. Training must be done to the Army standard and conform to Army doctrine. In cases where mission tasks involve emerging doctrine or non-standard tasks, commanders establish the tasks, conditions and standards using mission orders and guidance, lessons learned from similar operations, and their professional judgment. FM 3-0, Operations, provides the doctrinal foundation, and supporting doctrinal manuals describe common tactics, techniques, and procedures (TTP) that permit commanders and organizations to adjust rapidly to changing situations. In units, new soldiers will have little time to learn non-standard procedures. Therefore, units must train to the Army standard contained in the MTP and soldier training publications, while applying Army doctrine and current regulatory guidance.

f. <u>Train to Adapt</u>. Commanders train and develop adaptive leaders and units, and prepare their subordinates to operate in positions of increased responsibility. Repetitive, standards-based training provides relevant experience. Commanders intensify training experiences by varying training conditions. Training experiences coupled with timely feedback build competence. Leaders build unit, staff and soldier confidence when they consistently demonstrate competence. Competence, confidence, and discipline promote initiative and enable leaders to adapt to changing situations and conditions. They improvise with the resources at hand, exploit opportunities and accomplish their assigned mission in the absence of orders. Commanders at every echelon integrate training events in their training plans to develop and train imaginative, adaptive leaders and units.

g. <u>Train to Maintain and Sustain</u>. Soldier and equipment maintenance is a vital part of every training program. Soldiers and leaders are responsible for maintaining all assigned equipment and supplies in a high state of readiness to support training or operational missions. Units must be capable of fighting for sustained periods of time with the equipment they are issued. Soldiers must become experts in both the operation and maintenance of their equipment. This link between training and sustainment is vital to mission success.

h. <u>Train Using Multi-echelon Techniques</u>. Multi-echelon training is the most effective and efficient way of sustaining proficiency on mission essential tasks with limited time and resources. Commanders use multi-echelon training to:

- -- Train leaders, battle staffs, units, and individuals at each echelon of the organization simultaneously.
- -- Maximize use of allocated resources and available time.
- -- Reduce the effects of personnel turbulence.

i. <u>Train to Sustain Proficiency</u>. Once individuals and units have trained to a required level of proficiency, leaders must structure individual and collective training plans to retrain critical tasks at the minimum frequency necessary to sustain proficiency. Your unit must be prepared to go to war on short notice. In order to sustain proficiency, you must train-evaluate-train. Sustainment requires practice and repetition. Evaluation of these practices illuminates training weaknesses. Training emphasis must always stay on sustaining skills and correcting identified weaknesses simultaneously. The mission outline and sequentially smaller training components allow you to select tasks and groups of tasks to facilitate this process and reduce planning time.

j. <u>Train and Develop Leaders</u>. Commanders have a duty and execute a vital role in leader training and leader development. They teach subordinates how to fight and how to train. They mentor, guide, listen to, and "think with" subordinates. They train leaders to plan training in detail, prepare for training thoroughly, execute training aggressively, and evaluate short-term training proficiency in terms of desired long-term results. Training and developing leaders are embedded components of every training event. Nothing is more important to the Army than building confident, competent, adaptive leaders for tomorrow.

1-8. <u>Conducting Training</u>. This MTP will facilitate the planning, preparation, and conduct of unit training as explained in FMs 7-0, Training the Force, and 7-1, Battle Focused Training.

a. The commander will assign the missions and tasks for training based on his mission essential task list (METL) and training guidance from the next higher HQ. Trainers must plan and execute training in support of this guidance.

b. The commander will review the mission outlines in Chapter 3 to determine whether the FTXs and STXs provided will support or can be modified to support command guidance.

c. Commanders will prioritize the tasks that need training. Time is seldom available to train everything. The commander must consider his assessment of the unit's proficiency, the most likely critical missions, and the most difficult sustainment skills.

d. Commanders, after approving task lists, will integrate training tasks into the training schedule by:

(1) Listing the tasks in the priority and frequency they need to be trained.

(2) Estimating the training time required and how multi-echelon training can be used for the best results.

(3) Determining where the training can take place.

(4) Establishing training responsibilities. The leaders of the elements being trained must always be involved.

(5) Organizing the training into blocks of time and training vehicles.

e. Commanders must determine the equipment, training aids, devices, simulations and simulators (TADSS), and supplies needed to conduct training.

f. Commanders must keep subordinate leaders informed and oversee their training. Standards must be enforced.

g. Training Execution. All good training, regardless of the specific collective, leader, and individual tasks being executed, must comply with certain common requirements. These include adequate preparation, effective presentation and practice, and thorough evaluation. The execution of training includes preparation for training, conduct of training, and recovery from training.

(1) Preparation for Training. Formal near-term planning for training begins with the publication of the unit training schedule. Informal planning, detailed coordination, and preparation for executing the training continue until the training is performed. Commanders and other trainers use training meetings to assign responsibility for preparation of all scheduled training. Preparation for training includes selecting tasks to be trained, planning the conduct of the training, training the trainers, reconnaissance of the site, issuing the training execution plan, and conducting rehearsals and pre-execution checks. Pre-execution checks are preliminary actions commanders and trainers use to identify responsibility for these and other training is conducted to standard. During preparation for training, commanders identify and eliminate potential training distracters that develop within their own organizations. They also assure maximum attendance at training.

(a) Subordinate leaders, as a result of the bottom-up feedback from internal training meetings, identify and select the collective, leader, and individual tasks necessary to support the identified training objectives. Commanders develop the tentative plan to include requirements for preparatory training, concurrent training, and training resources. At a minimum, the training plan should include confirmation of training areas and locations, training ammunition allocations, availability of training simulations and simulators, transportation requirements, soldier support items, a risk management analysis, assignment of responsibility for the training, designation of trainers responsible for approved training, and final coordination. The time and other necessary resources for retraining must also be an integral part of the original training plan.

(b) Leaders, trainers, evaluators, observer-controllers (OC), and opposing forces (OPFOR) must be identified, trained to standard, and rehearsed prior to the conduct of the training. They must be coached on how to train, given time to prepare, and rehearsed so that training will be challenging and doctrinally correct. Commanders ensure that trainers and evaluators are not only tactically and technically competent on their training tasks, but also understand how the training relates to the organization's METL. Properly prepared trainers, evaluators, and leaders project confidence and enthusiasm to those being trained. Trainer and leader training is a critical event in the preparation phase of training. These individuals must demonstrate proficiency on the selected tasks prior to the conduct of training.

(c) Commanders, with their subordinate leaders and trainers, conduct site reconnaissance, identify additional training support requirements, and refine and issue the training execution plan. The training plan should identify all those elements necessary to ensure the conduct of training to standard. Rehearsals are essential to the execution of good training. Realistic, standards-based, performance-oriented training requires rehearsals for trainers, support personnel, evaluators, OCs and OPFOR. Preparing for training in reserve component (RC) organizations can require complex pre-execution checks. RC trainers must often conduct detailed coordination to obtain equipment, training support system products and ammunition from distant locations.

(2) Conduct of Training. Ideally, training is executed using the crawl-walk-run approach. This allows and promotes an objective, standards-based approach to training. Crawl events are relatively simple to conduct and require minimum support from the unit. After the crawl stage, training becomes incrementally more difficult, requiring more resources from the unit and home station, and increasing the level of realism. At the run stage, the level of difficulty for the training event intensifies. Run stage training requires optimum resources and ideally approaches the level of realism expected in combat. Progression from the walk to the run stage for a particular task may occur during a one-day training exercise or may require a succession of training periods over time. Achievement of the Army standard determines progression between stages.

(a) In crawl-walk-run training, the tasks and the standards remain the same; however, the conditions under which they are trained change. Commanders may change the conditions, for example, by increasing the difficulty of the conditions under which the task is being performed, increasing the tempo of the task training, increasing the number of tasks being trained, or by increasing the number of personnel involved in the training. Whichever approach is used, it is important that all leaders and soldiers involved understand in which stage they are currently training and understand the Army standard.

(b) An example of the crawl-walk-run approach occurs in the unit executing an STX. In the crawl stage, the unit conducts a dismounted rehearsal of the task. In the walk stage, the unit conducts a full rehearsal of the task. In the run stage, the unit executes several iterations of the task against an OPFOR. Some iterations are conducted under nuclear, biological and chemical conditions (NBC), and some during periods of limited visibility. During each iteration of the task, the unit strives to achieve the objective to the standard described in the T&EO.

(c) An AAR is immediately conducted and may result in the need for additional training. Any task that was not conducted to standard should be retrained. Retraining should be conducted at the earliest opportunity. Commanders should program time and other resources for retraining as an integral part of their training plan. Training is incomplete until the task is trained to standard. Soldiers remember the standard enforced, not the one discussed.

(3) Recovery From Training. The recovery process is an extension of training, and once completed, it signifies the end of the training event. At a minimum, recovery includes conduct of maintenance training, turn-in of training support items, and the conduct of AARs that review the overall effectiveness of the training just completed.

(a) Maintenance training is the conduct of post-operations preventive maintenance checks and services, accountability of organizational and individual equipment, and final inspections. Support items are maintained, accounted for, and turned-in. Training sites and facilities are closed out.

(b) AARs conducted during recovery focus on collective, leader, and individual task performance, and on the planning, preparation and conduct of the training just completed. Unit AARs focus on individual and collective task performance, and identify shortcomings and the training required to correct deficiencies. AARs with leaders focus on tactical judgment. These AARs contribute to leader learning and provide opportunities for leader development. AARs with trainers, evaluators, OCs, and OPFOR provide additional opportunities for leader development.

#### 1-9. Combined Arms Training Strategy (CATS).

a. Commanders can use CATS when developing unit-training plans. CATS is a guide, a flexible system that provides commanders with a menu of training tasks and events from which they can plan training based on their current assessment of METL proficiency and available resources. CATS assists commanders to optimize allocation of available training resources against training required to attain and sustain METL proficiency. It helps balance training requirements with allocated training resources. CATS outlines a recommended mix of live training and simulations to execute unit training. CATS is not prescriptive, but merely a guide to assist commanders in developing training plans, and frequently resources are not available to execute all the training events recommended in CATS.

b. This unit's training strategy, a document to be published separately on the Reimer Digital Library, is a descriptive training strategy that provides a means for training to standard by listing required training events, critical training gates, training event frequencies, and training resources. The commander selects from this MTP those tasks required to train his METL. The training strategies provided in the MTP provide the means whereby those tasks can be trained through a focused and integrated training plan.

1-10. <u>Feedback</u>. Recommendations for improvement of this MTP are requested. Feedback will help to ensure that this MTP answers the training needs of units in the field. There is a questionnaire at the end of the MTP to make it easier to send recommendations and comments.

# **CHAPTER 2**

# **Training Matrix**

2-1. <u>General</u>. The training matrix assists the commander in planning the training of his unit's personnel.

2-2. <u>Mission-to-Collective-Tasks Matrix</u>. This matrix (Figure 2-2), identifies the missions and their supporting collective tasks. The tasks are listed under the appropriate battlefield operating system (BOS) A specific mission is trained by identifying collective tasks in the vertical column for the mission. Based on the proficiency of the unit, training is focused on operational weaknesses. Figure 2-1 provides mission identification for the unit.

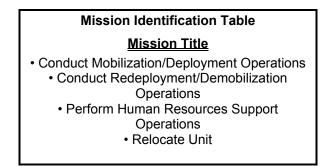


Figure 2-1.	Mission le	dentification Table
-------------	------------	---------------------

	LLECTIVE TASKS	CONDUCT MOBILIZATION/ DEPLOYMENT OPERATIONS	CONDUCT REDEPLOYMENT/ DEMOBILIZATION OPERATIONS	PERFORM HUMAN RESOURCES SUPPORT OPERATIONS	RELOCATE UNIT
Develop In	itelligence				
34-1-2015.12	2-2015 Provide Intelligence Support	X	X	X	X
Deploy/Co	nduct Maneuver				
12-7-8001	Perform Recall Activities	Х			
12-7-3612	Move to Mobilization Station	X			
12-7-3510	Conduct Mobilization Activities	X			
12-7-0601	Prepare Personnel for Deployment	X			
63-2-8004.12	-8004 Perform Predeployment Supply Activities	x			
63-2-8005.12	-8005 Perform Predeployment Maintenance	x			
63-1-8003.12	-8003 Perform Predeployment Training	X			
12-7-8018	Prepare Vehicles and Equipment for Deployment and Redeployment	x	X		

COL	LECTIVE TASKS	CONDUCT MOBILIZATION/ DEPLOYMENT OPERATIONS	CONDUCT REDEPLOYMENT/ DEMOBILIZATION OPERATIONS	PERFORM HUMAN RESOURCES SUPPORT OPERATIONS	RELOCATE UNIT
12-7-8021	Perform Port of Embarkation/ Debarkation Activities	x	x		
12-7-3402	Deploy to Theater of Operations	X			
63-2-1002.12-	1002 Prepare Unit to Move	X	x		X
63-2-1008.12-	1008 Perform Advance/Quartering Party Activities				x
07-2-1123.12-	1123 Conduct Tactical Road March				x
12-7-8014	Prepare Personnel for Redeployment		x		
63-2-8016.12-	8016 Perform Redeployment Supply Activities		x		
63-2-8017.12-	8017 Perform Redeployment Maintenance		x		
12-7-3615	Redeploy from a Theater of Operations		x		
63-2-8022.12-	8022 Perform Home Station Activities for Redeployment		x		
63-2-8024.12-	8024 Conduct Demobilization Activities		x		
Protect the	Force				_
12-7-4028	Defend March Elements				х
03-3-C226.12-	-C226 Cross a Chemically Contaminated Area	X	X		x
03-3-C208.12-	-C208 Cross a Radiologically Contaminated Area	x	x		x
44-1-C221.12-	-C221 Take Active Air Defense Measures Against Hostile Aerial Platforms			x	x
12-7-4030	Establish Unit Defense			х	
07-3-4130.12-	4130 Defend Unit Area			X	
12-7-1016	Employ OPSEC Measures	X	x	X	X
12-7-1000	React to Terrorist Operations	X	X	X	x
12-7-1200	Prepare for Chemical Biological Attack	X	x	X	X
03-3-C203.12-	-C203 Respond to a Chemical Attack	X	x	X	X
03-4-0019.12-	0019 Respond to a Biological Attack	X	x	x	x
03-3-C206.12-	-C206 Prepare for a Nuclear Attack	X	x	x	X

COLL	ECTIVE TASKS	CONDUCT MOBILIZATION/ DEPLOYMENT OPERATIONS	CONDUCT REDEPLOYMENT/ DEMOBILIZATION OPERATIONS	PERFORM HUMAN RESOURCES SUPPORT OPERATIONS	RELOCATE UNIT
03-3-C223.12-C	223 Respond to the Initial Effects of a Nuclear Attack	x	x	X	x
03-3-C222.12-C	222 Respond to the Residual Effects of a Nuclear Attack	x	x	X	x
12-7-4060	Perform Area Damage Control			X	
03-3-C224.12-C	224 Conduct Operational Decontamination	X	X	X	x
12-7-4032	Conduct Hasty Displacement			X	
Perform CSS	S and Sustainment				
12-7-4000	Establish Support Site			Х	
12-6-3712	Provide Human Resources Technical Support to Supported and Subordinate Units			x	
12-6-3715	Establish the Corps Personnel Operations Center			x	
12-6-3710	Manage Corps Personnel Database			X	
12-6-3711	Manage Corps Personnel Strength/Separations/Ca sualties			x	
12-6-3713	Provide Corps Line of Duty, Awards and Promotion Systems Support			x	
12-6-3201	Maintain Unit Strength			х	
63-1-9025.12-9	025 Conduct Logistics Operations	X	x	X	X
10-2-R320.12-R	320 Provide Unit Supply Support			X	
43-2-R002.12-R	2002 Perform Operator- Level Maintenance Operations	x	x	x	x
11-2-C302.12-C	C302 Operate a Single- Channel Voice Radio Net	x	x	X	x
12-6-3403	Report Casualties	Х	X	x	x
08-2-0003.12-0	003 Treat Casualties	Х	X	х	X
08-2-C316.12-C	316 Transport Casualties	x	X	X	Х
10-2-C318.12-C	C318 Perform Unit Graves Registration (GRREG) Operations			X	x
19-3-3106.12-3	106 Process Enemy Prisoners of War			X	X

COLLECTIVE TASKS		CONDUCT MOBILIZATION/ DEPLOYMENT OPERATIONS	CONDUCT REDEPLOYMENT/ DEMOBILIZATION OPERATIONS	PERFORM HUMAN RESOURCES SUPPORT OPERATIONS	RELOCATE UNIT
19-2-C701.12-C701 Process Captured Documents and Equipment				x	x
Exercise C	ommand and Control				
12-7-3338	Maintain Troop Morale and Combat Capability	X	x	X	x
12-7-4033	Perform Risk Management Procedures	x	x	х	x
12-7-4050	Plan Unit Operations			x	
63-2-1001.12-1001 Plan Unit Move		x	x		x

Figure 2-2. Collective Tasks to Missions

## **CHAPTER 3**

#### **Mission Outline/Training Plan**

3-1. <u>General</u>. This chapter describes the use of the MTP for development of personnel group (PG) training plans and provides a mission outline. It will assist commanders and their staffs in preparing training plans for critical wartime missions. FMs 7-0 (Training the Force) and 7-1 (Battle Focused Training) provide detailed information on training management. They should be used with the MTP when developing training plans.

3-2. <u>Long-Range Planning</u>. The long-range plan consists of a calendar covering the planning period and the commander's formal guidance. To develop a long-range plan, the commander must first develop the unit's mission essential task list (METL) and conduct a training assessment.

a. Develop Unit METL. The first step in developing a METL is to analyze the unit's war plan and external directives. From this analysis, develop a list of tasks which the unit must successfully accomplish to complete its wartime mission. Chapter 2 contains material that will aid task development. Tasks that the unit must train to successfully accomplish its wartime missions become the unit's METL.

b. Establish Training Objectives. Commanders establish their training objectives after the METL is identified. The training objectives are conditions and standards that describe the situation or environment and ultimate outcome criteria the unit must meet to successfully perform the tasks. Training objectives and standards for the unit's METL can be obtained from the MTP, STP, command guidance of higher HQ, and local standing operating procedures (SOP).

c. Conduct Training Assessment. The training assessment is the commander's continuous comparison of the unit's current proficiency with the proficiency required to fight and win on the battlefield. The commander, his staff and subordinate commanders assess the organization's current proficiency on mission essential tasks against required standards. The commander then indicates the current proficiency by rating each task as "T" (trained), "P" (needs practice), or "U" (untrained). The outcome of the training assessment identifies the unit's training requirements.

d. Develop Training Strategy and Commander's Guidance. Develop the training strategy using the outcome from the training assessment. This training strategy will enable the commander and staff to establish priorities by determining the minimum frequency required for each mission essential task that the unit will train during the upcoming training period. The training strategy includes the commander's guidance, which includes his training vision.

e. Establish Training Priorities. Establish priorities for training METL tasks by the criticality of the task and the relative training emphasis it should receive.

f. Prepare Long-Range Planning Calendar. The long-range planning calendar is the coordinating tool for long-range planning. It is structured by long-range training events to identify time available for training mission essential tasks. To prepare a long-range calendar, follow the steps outlined below:

(1) Select training events and activities to train the critical wartime missions.

(2) Assign time for subordinate units to train. Allow subordinate leaders to develop their training programs in support of the PG training program.

(3) Examine various training alternatives to make optimum use of the training support available to the unit. Compare available training resources against higher echelon directed training, and internally directed training events.

(4) Obtain approval of long-range plans.

(5) Issue training guidance and the long-range training calendar to the staff and subordinate units. The guidance supplements the long-range training calendar and generally includes:

- (a) Training policies
- (b) Types of mandatory training
- (c) Training resources guidance
- (d) Quotas for centralized training (schools)
- (e) Training goals

3-3. <u>Short-Range Planning</u>. A short-range plan is prepared to address the immediate future (three months for active component (AC) and one year for reserve component (RC). Short-range planning develops specific training objectives based on goals and guidance prepared during long-range planning. The short-range plan adds more detail and may modify the long-range plan based on current assessments. Prepare the short-range plan as follows:

a. Review the training program, previous short-range planning calendars, current unit proficiency, resources, and training environment.

(1) Review the training program described in the long-range planning process. This review determines if assessments made during long-range planning are still valid.

(2) Review previous short-range planning calendars for training accomplished and lessons learned.

(3) Review resources to determine if it is still possible to execute the program described on the long-range planning calendar.

(4) Review the training environment again in this phase of planning because it takes on added importance as training events and activities approach. Factors that affect the training environment and collectively impact on the training program are:

- (a) Personnel assigned
- (b) Personnel turbulence
- (c) Morale
- (d) Education programs
- (e) Mandatory training
- (f) Visits, inspections and tests
- (g) Supplies and equipment
- (h) Non mission-related activities
- (i) Other programs

b. Develop a detailed plan of action for short-range training plans. Prepare the detailed plan of action as described below:

(1) Transfer valid events to a short-range training planning calendar.

(2) Determine desired outcomes for scheduled events.

(3) Analyze missions to determine related individual leader and collective tasks.

(4) Determine if there are any weaknesses and sustain selected individual, leader and unit strengths, as necessary.

(5) Select the specific training objectives for those missions and tasks the unit must train. The T&EOs in Chapter 5 provide the commander with the training objectives.

(6) Review short range plans with higher HQ.

(7) Issue guidance. This guidance specifically addresses how training will be accomplished.

c. Prepare a short-range training-planning calendar containing three monthly training schedules. The short-range training-planning calendar provides a detailed plan of action for the specified period.

3-4. <u>Near-Term Planning</u>. The final phase of planning is the execution of training. Prepare weekly training schedules using the short-range plan.

a. Review the training program, unit proficiency, resources, and training environment. As in longrange and short range planning, this review determines if previous assessments are still valid.

b. Finalize plans based upon the review of the training program. Determine the best sequence for training tasks, and complete the final coordination of training events and activities.

c. Prepare trainers, observer controllers (OC), opposing forces (OPFOR), and support personnel to know what is being trained, why it is being trained, and their role in the training.

3-5. <u>Training the Command and Headquarters Elements</u>. Planning training for these elements provides the commander with unique challenges. The most severe are those that have to do with time and availability of personnel. The command and HQ elements are involved in day-to-day operations and support of subordinate unit training. It is difficult to find the adequate time to address the training needs of these elements. The elements must be capable of fulfilling their roles for the unit to perform its wartime missions. The strategy selected by the commander for training these elements must include an effective method of training individuals, staffs, leaders, and units.

a. Training of the staff presents the greatest challenges within a constrained training environment. This MTP identifies the training objectives for the staff. The staff has numerous tasks to master to be effective. Examples of actions and capabilities required of any staff are:

(1) Function as an effective team.

- (2) Exchange information.
- (3) Prepare estimates.
- (4) Give appraisals.
- (5) Make recommendations and decisions.

- (6) Prepare plans.
- (7) Issue orders.
- (8) Coordinate and control unit operations.
- (9) Supervise subordinate units.

b. Each unit is different. The strategy used to train staff will vary based on the considerations used in planning training (level of proficiency, training support available, etc.). Only the commander can determine the best method to train his staff. Some methods of training include the following exercises:

(1) Tactical exercise without troops (TEWT) are low-cost, low-overhead exercises conducted in the field on actual terrain suitable for training units for specific missions. Commanders use TEWTs to train subordinate leaders and staffs to analyze terrain and plan for unit missions.

(2) Map exercises (MAPEX) are low-cost, low-overhead training exercises that allow commanders to train their staffs to perform essential integrating and control functions to support their decisions under wartime conditions. MAPEXs are useful in training the staff to exchange information, prepare plans and estimates, give appraisals, make recommendations and decisions, and issue orders.

(3) Command post exercises (CPX) are medium-cost, medium-overhead training exercises that may be conducted in garrison or field locations. CPXs normally use a battle simulation to drive staff actions.

(4) Field training exercises (FTX) are high-cost, high-overhead exercises conducted in the field under simulated combat conditions. Unit-conducted FTXs exercise the staff in coordination, control, and supervision of unit operations. They normally require the completion of staff planning tasks before the exercise begins.

c. A method to optimize staff and unit training is to integrate TEWTs, MAPEXs, and CPXs to prepare the orders and plans for upcoming FTXs. This will effectively exercise the entire spectrum of the staff and make optimum use of unit's field training time.

3-6. <u>Developing Training Exercises</u>. Chapter 4 provides sample exercises to use or modify to meet specific training needs. This section provides general procedures for staff to use for FTX preparation and for the supporting STXs. FTX/STX plans are normally prepared during preparation of the short-range plan. Prepare the exercises as described below:

a. Selection of Missions and Tasks for Training. Accomplish this during the development of the short-range plan.

b. Site Selection. Confirm selection of training area.

- c. Scenario Development. After selecting missions and tasks, prepare a detailed exercise scenario.
  - (1) List the missions, tasks and events in the preferred sequence of occurrence.

(2) Identify events necessary for control of the exercise. These exercises would normally include issuance of orders, after action reviews (AAR), and any other administrative or logistics actions necessary to conduct the exercise.

(3) Prepare exercise overlays that show the sequence of actions and terrain to be used for each event.

(4) Determine the estimated time for each event using the overlay and scenario. The total time is determined to ensure completion of the scenario within the time allocated for the exercise.

d. Selection of OCs and OPFORs. Ideally, higher HQ should provide OCs and OPFORs. It is difficult for a unit to provide these requirements from its internal resources. When OCs and OPFORs must be provided from within the unit, they may be selected from personnel or units not essential for attainment of the exercise objectives.

e. Preparation of the Control Plan. Control Plans are developed to coordinate actions of training units, OPFORs, and OCs. The scenario is used and a detailed control plan is prepared. The control plan should consist of:

- (1) Detailed schedules of OPFOR actions
- (2) Detailed instructions for the OPFOR
- (3) Detailed schedule of activities for units
- (4) Operational orders (OPORD) and fragmentary orders (FRAGO) for friendly units

f. Preparation of Evaluation Plan. Evaluation is continuous and applicable to all training. The evaluation plan identifies the tasks to evaluate, by whom, and at what time, and will consist of:

- (1) Specific instructions for OCs
- (2) A sequential list of T&EOs each OC will evaluate
- (3) Detailed time schedules for evaluation and AARs

3-7. <u>Mission Outline</u>. The mission outline (Fig 3-1) provides a graphic portrayal of collective tasks that the PG must train and perform during each STX. Each STX will prepare the unit to combine all of its skills and perform as they would in wartime and during the FTX. Each column contains a critical wartime mission, along with collective tasks that the PG must successfully perform during each STX phase. Collective task identification for the task numbers included in the outline is in Chapter 5 of this MTP.

STX 12-6-E0002	STX 12-6-E0003	STX 12-6-E0004	STX 12-6-E0005
Conduct Mobilization/ Deployment Operations	Relocate Unit	Perform Human Resources Support Operations	Conduct Redeployment/ Demobilization Operations
12-7-8001 12-7-3612	63-2-1001.12-1001 63-2-1002.12-1002	63-1-9009.12-9009 12-7-4030	63-2-1001.12-1001 11-2-C302.12-C302
12-7-3510 12-7-4033 63-1-8003.12-8003	12-7-1016 12-7-4033 43-2-R002.12-R002	12-7-4000 12-7-4033 10-2-R320.12-R320	12-7-4033 12-7-1016 12-7-1000
63-2-8004.12-8004 63-2-8005.12-8005	63-2-1008.12-1008 07-2-1123.12-1123	11-2-C302.12-C302 34-1-2015.12-2015	34-1-2015.12-2015 63-1-9025.12-9025
43-2-R002.12-R002 12-7-8018 12-7-0601	11-2-C302.12-C302 03-3-C208.12-C208 03-3-C226.12-C226	12-6-3710 12-6-3713 12-6-3711	63-2-8016.12-8016 12-7-8014 63-2-8017.12-8017
63-2-1002.12-1002 12-7-1000	03-3-C224.12-C224 12-7-1000	12-6-3712 12-7-4050	43-2-R002.12-R002 12-7-8018
12-7-1016 12-7-3338 12-7-3402	12-7-4028 44-1-C221.12-C221 08-2-0003.12-0003	12-6-3715 12-7-1016 12-7-1000	12-7-3615 12-7-8021 63-2-8022.12-8022
12-7-8021 11-2-C302.12-C302	08-2-C316.12-C316 12-6-3403 19-3-3106.12-3106	63-1-9025.12-9025 43-2-R002.12-R002 12-7-1200	63-2-8024.12-8024 *63-2-1002.12-1002 *03-3-C226.12-C226
*63-2-1001.12-1001 *63-1-9025.12-9025 *34-1-2015.12-2015	19-2-C701.12-C701 10-2-C318.12-C318	03-4-0019.12-0019 03-3-C203.12-C203	*03-3-C208.12-C208 *03-3-C208.12-C208 *12-7-3338
*12-7-1200 *03-3-C203.12-C203	12-7-3338 *63-1-9025.12-9025 *34-1-2015.12-2015	03-3-C206.12-C206 03-3-C223.12-C223 03-3-C222.12-C222	*03-3-C206.12-C206 *03-3-C223.12-C223 *03-3-C222.12-C222
*03-4-0019.12-0019 *03-3-C206.12-C206 *03-3-C223.12-C223 *03-3-C222.12-C222	*12-7-1200 *03-3-C203.12-C203 *03-4-0019.12-0019	03-3-C222.12-C222 03-3-C224.12-C224 44-1-C221.12-C221 07-3-4130.12-4130	*12-7-1200 *03-3-C203.12-C203 *03-4-0019.12-0019
*03-3-C226.12-C226 *03-3-C208.12-C208	*03-3-C206.12-C206 *03-3-C223.12-C223 *03-3-C222.12-C222	08-2-0003.12-0003 08-2-C316.12-C316 12-6-3403	*03-3-C224.12-C224 *08-2-0003.12-0003 *08-2-C316.12-C316
*03-3-C224.12-C224 *08-2-0003.12-0003 *08-2-C316.12-C316 *12-6-3403	00-0-0222.12-0222	12-0-3403 10-2-C318.12-C318 12-6-3201 12-7-3338	*12-6-3403
12-0-3403		19-2-C701.12-C701 19-3-3106.12-3106 12-7-4060	
		12-7-4032	

# FTX 12-6-E0001 CONDUCT HUMAN RESOURCES OPERATIONS

### Figure 3-1. Mission Outline

\* These T&EO are optional to this STX. While part of this ARTEP MTP and situations that could arise during the course of this STX, particularly in light of the current contemporary operating environment (COE), the primary training on them occurs in other STX. OC and other trainers may develop and implement situations that inject these tasks into the STX. In most cases, their use should be limited to run phases of training with units that have mastered the basic T&EOs.

# **CHAPTER 4**

### Training Exercises

4-1. <u>General</u>. Training exercises are used to train and evaluate the performance of collective tasks. These exercises are designed to assist in developing, sustaining, and evaluating the unit's proficiency. This MTP contains one field training exercise (FTX) and four situational training exercises (STX), as shown in Table 4-1.

# Table 4-1 Training Exercises

EXERCISE	TITLE	PAGE
FTX 12-6-E0001	Conduct Human Resources Operations	4-2
STX 12-6-E0002	Conduct Mobilization/Deployment Operations	4-10
STX 12-6-E0003	Relocate Unit	4-15
STX 12-6-E0004	Perform Human Resources Support Operations	4-20
STX 12-6-E0005	Conduct Redeployment/Demobilization Operations	4-25

4-2. <u>Field Training Exercise</u>. The FTX is conducted under simulated combat conditions in the field. It exercises command and control of all echelons in battle functions against actual or simulated opposing forces. It provides a logical sequence for the performance of tasks previously trained in the STXs.

4-3. <u>Situational Training Exercises</u>. The STX is a short, scenario-driven, mission-oriented tactical exercise used to train a group of closely related collective tasks. An STX may be modified by the commander based on the mission, enemy, terrain, troops, time available, and civil considerations (METT-TC) factors, mission essential task list (METL), and equipment. The STXs in this chapter provide information for training the supporting missions, which together make up the critical wartime mission. The STXs perform the following functions:

- a. Provide repetitive training on the critical wartime mission.
- b. Allow the unit to practice the supporting missions before the critical wartime mission.

c. Allow trainers and observers controllers (OC) to identify training weaknesses and to provide specialized assistance.

d. Save time by providing a majority of the information needed to develop a vehicle for training.

4-4. <u>Safety</u>. Safety must be a major consideration in all training. All soldiers and leaders must be safety-conscious. OC, trainers, and leaders have the responsibility to ensure all training occurs within the established safety constraints. Prior to beginning each exercise, commanders must complete a risk assessment and brief all personnel on specific safety measures to be observed during execution. Training safety is addressed in Appendix B to this MTP.

#### PERSONNEL GROUP FTX 12-6-E0001 CONDUCT HUMAN RESOURCES OPERATIONS

1. Objective. This FTX provides the personnel group (PG) training in its critical wartime mission. This FTX can also be used for internal and external evaluations. This FTX uses all training and evaluation outlines (T&EO) that are listed in Chapter 5 of this document. Likewise, it incorporates all T&EO contained in the STXs in this chapter.

2. Interface.

a. This FTX can be trained in conjunction with the FTX in ARTEP 12-602-MTP, Personnel Command (PERSCOM).

b. The PG is dependent upon appropriate external elements for religious, legal, health, and food services; finance and unit maintenance support; supplemental transportation; and data processing for system interface.

c. The following STXs support this FTX:

- (1) Conduct Mobilization/Deployment Operations (STX 12-6-E0002)
- (2) Relocate Unit (STX 12-6-E0003)
- (3) Perform Human Resources Support Operations (STX 12-6-E0004)
- (4) Conduct Redeployment/Demobilization Operations (STX 12-6-E0005)

3. Training Enhancers. Pre-FTX training activities that will help the PG receive maximum benefit from the conduct of this FTX include the following:

a. Prior to conducting this FTX, unit personnel should be fully trained on the STXs in this chapter, and on their supporting individual tasks. This FTX combines and integrates the tasks presented initially in the STXs. Once the basics of the FTX are mastered, the FTX should be conducted under increasingly complex and challenging conditions.

b. All leaders should prepare for the FTX by reviewing their operational procedures and the ARTEP MTP collective tasks. This training enhances planning, control, and coordination skills, and builds communications among unit personnel.

c. Map reconnaissance provides an excellent means to train leaders. A map reconnaissance acquaints leaders with the terrain in which they will be operating and provides a wealth of information to assist in planning activities at all levels.

d. All leaders should review the written results of previous FTXs, STXs, and other training activities conducted by their unit and sister units. Lessons learned publications, after-action reports from recent training, and reports maintained by the Center for Army Lessons Learned (CALL) should also be reviewed.

e. All key individuals should personally review pertinent operation plans (OPLAN), doctrinal publications, and the tactical standing operating procedures (TSOP) of the unit they are supporting and the unit to which they are assigned. This material should also be covered with subordinates in formal or informal training sessions.

f. All leaders should wargame and talk through the major events contained in the training exercise. By discussing their respective actions in response to these situations, a higher level of understanding and enhanced prior planning are achieved. This understanding and planning subsequently result in prompt, systematic, well integrated, and effective responses to situations whether encountered in training or in combat. This training also helps the commander communicate his intent to key leaders and soldiers.

g. Maximum effort should be made to include this unit as a participant in the command post and field training activities conducted by its supported units. The participation of less than the full unit or by individual officers and NCOs also provides very valuable training.

4. General Scenario. This FTX begins with the receipt of a mobilization order. It continues through a series of suggested training activities that progress through each STX, ending with the final after action review (AAR). These training activities are expanded and annotated with estimated times in Table 4-2. The collective tasks that are trained in this FTX are listed sequentially in Table 4-4. The FTX ends with the unit redeploying to its home station or another location for demobilization. Figure 4-1 illustrates the general scenario of task performance in this exercise. During all phases of the scenario, the commander, leaders, and soldiers must be alert to the possibility of terrorist operations and hostile attempts to obtain information.

5. General Situation. The PG has been alerted for mobilization, with subsequent instructions for deployment to an OCONUS theater. Threat forces within the theater have NBC, ground, and air attack capabilities. While conducting all activities, the group may encounter terrorist operations.

6. Special Situation. The PG has been mobilized and has received the following deployment order:

Upon mobilization, commence preparation for deployment to BORLAND. Upon arrival, be prepared for onward movement to support the \_\_\_\_\_\_. Deployment will be from Winslow AFB during the window 120001Z MMM YY - 152200Z MMM YY. Information on deployment times and destination will not be released to non-unit personnel and families. Further guidance follows.

Table 4-2	
FTX 12-6-E0001	Scenario

SEQUENCE	EVENT	ESTIMATED TIME
1	Conduct mobilization activities	3 hr
2	Conduct predeployment activities	6 hr
3	Conduct non-tactical road march	2 hr
4	Conduct embarkation functions	2 hr
5	Conduct debarkation functions	2 hr
6	Conduct intermediate AAR	1 hr
7	Conduct tactical road march	10 hr
8	Cross contaminated areas	* 2 hr
9	Conduct operational decontamination	* 2 hr
10	React to hostile air attack	* 1 hr
11	React to ground ambush	* 3 hr
12	Conduct intermediate AAR	1 hr
13	Establish support site	** 2 hr
14	Establish unit defense	** 3 hr
15	Perform human resources support operations	10 hr
16	Defend support site	4 hr
17	Conduct intermediate AAR	1 hr
18	Prepare to redeploy	3 hr
19	Conduct redeployment processing	3 hr
20	Conduct demobilization activities	3 hr
21	Conduct AAR	2 hr
	TOTAL ESTIMATED TIME	56 hr
NOTES:		
	nese events are included in the time for the tactical road	march
(2)** Events in th	his group are performed simultaneously. The highest tim	
	g the total estimated time.	
( )	be trained to standard, not to time.	

(4) The time required to train an event may vary based on mission, enemy, terrain, troops, time available, and civil considerations (METT-TC) factors and the training proficiency of the unit.

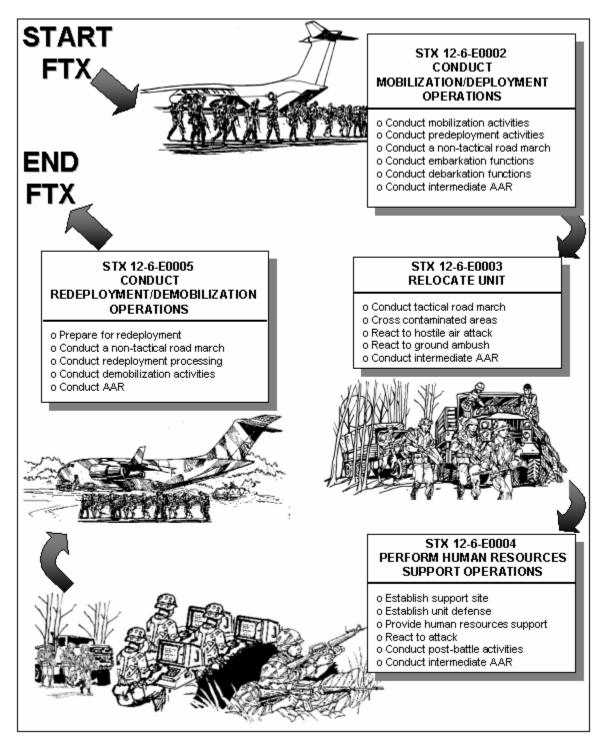


Figure 4-1. General Scenario Illustration

#### 7. Support Requirements.

a. Minimum trainers and observer controllers (OC). This FTX should be conducted under the direction of personnel external to the group. This makes it possible for all group personnel to receive full benefit of the training. At least three OCs are required for the training. All OCs must be thoroughly trained in their duties and responsibilities and should have previous experience in a personnel group or personnel command.

b. OPFOR. A 10- to 15- person OPFOR element is required for this FTX. The OPFOR must be trained to perform the OPFOR tasks contained in this MTP. When employed, they must be supervised to assure they operate in accordance with the standards provided in these tasks. The OPFOR OC personnel must exercise close control over the actions of the OPFOR.

c. Multiple integrated laser engagement system (MILES). MILES should be used whenever available by OPFOR and individuals participating in the portions of this exercise where direct contact with OPFOR is most likely. OC personnel must also be trained and prepared to assess damage to equipment and identify personnel casualties.

d. Vehicles and communications. Use vehicles and communications equipment organic to the PG. Communications equipment and vehicles are also needed to support OCs and the OPFOR. Supplementary transportation and communications support, if needed, should be requested in advance to assure availability for training.

e. Maneuver area. Several training areas are needed for this FTX. Mobilization and deployment activities are conducted using the unit's garrison area, a road network suitable for a non-tactical move, and a port of embarkation (POE) or an area in which a POE can be simulated. Subsequent training takes place in a field or urban setting. The basic requirement is two, one kilometer square field training areas approximately 10 kilometers apart which are connected by a tactical road network through a training area. This arrangement is necessary to provide for training on tactical movement and relocation to a new site.

f. Master incident list (MIL). Much of this training will be driven by the actions which the commander, staff, and key leaders take in response to the warning orders and other directives they receive. However, additional event drivers or incidents which will cause the unit to perform the collective tasks included in this FTX are needed. These must be developed prior to the FTX, arranged in a sequential, time-phased manner, entered on the MIL, and injected by OCs. This list will then serve as the FTX road map and help to assure the appropriate timing, control, and evaluation of all training.

g. Consolidated support requirements. Table 4-3 provides the suggested FTX support requirements. DA PAM 350-38, Standards in Weapons Training, establishes the training ammunition allocation.

# Table 4-3Consolidated Support Requirements for FTX 12-6-E0001

Ammunition 5.56mm blank, M200 5.56mm blank, M200 Blank Adapter Simulator, Boobytrap, Illum, M118 Simulator, Boobytrap, Whistling, M119 Flare, Surface, Trip, M49A1/M49A2 Grenade, Smoke, HC, AN-M8 Simulator, Projectile, Ground Burst, M115A2 Grenade, Smoke, CS, M25A2 Signal, Illum, Ground, M159, WHITE Star Signal, Illum, Ground, M158, RED Star Equipment All organic equipment to include TOE and CTA authorized. MILES	Quantity 40 rounds per M16A2 300 rounds per M249 1 per weapon 8 per exercise 8 per exercise 10 per exercise 18 per exercise 22 per exercise 8 per exercise 8 per exercise 2 per exercise 2 per exercise
Fuel Use vehicle technical manuals to calculate fuel requirements.	1 set per soldier/OPFOR
<u>Other</u> Field rations, as required	1 ea per soldier per meal
NOTE: The consolidated support requirements outlined above are sugges 350-38 establishes this unit's maximum annual allocation of training a Commanders and trainers should review these recommendations and necessary to suit their situation and training needs.	mmunition and pyrotechnics.

8. T&EO Sequence. Table 4-4 lists T&EOs from Chapter 5 in the order that they are used in conducting and evaluating this FTX. Page numbers for the T&EOs are provided in Chapter 5.

# Table 4-4

T&EOs from Chapter 5 to Use in FTX 12-6-E0001

	TASK NUMBER
Perform Recall Activities	12-7-8001
Move to Mobilization Station	12-7-3612
Conduct Mobilization Activities	12-7-3510
Perform Risk Management Procedures	12-7-4033
Perform Predeployment Training	63-1-8003.12-8003
Perform Predeployment Supply Activities	63-2-8004.12-8004
Provide Unit Supply Support	10-2-R320.12-R320
Perform Predeployment Maintenance	63-2-8005.12-8005
Perform Operator-Level Maintenance Operations	43-2-R002.12-R002
Prepare Vehicles and Equipment for Deployment/Redeployment	43-2-R002.12-R002 12-7-8018
	12-7-0601
Prepare Personnel for Deployment	
React to Terrorist Operations Employ OPSEC Measures	12-7-1000 12-7-1016
	12-7-3338
Maintain Troop Morale and Combat Capability Deploy to Theater of Operations	12-7-3338
Perform Port of Embarkation/Debarkation Activities	12-7-3402
Operate a Single-Channel Voice Radio Net	11-2-C302.12-C302
Plan Unit Move	63-2-1001.12-1001
Prepare Unit to Move	63-2-1002.12.1002
Perform Advance/Quartering Party Activities	63-2-1002.12.1002
Conduct Tactical Road March	07-2-1123.12-1123
Cross a Radiologically Contaminated Area	03-3-C208.12-C208
Cross a Chemically Contaminated Area	03-3-C226.12-C226
Conduct Operational Decontamination	03-3-C224.12-C224
Defend March Elements	12-7-4028
Establish Unit Defense	12-7-4030
Establish Support Site	12-7-4000
Plan Unit Operations	12-7-4050
Establish the Corps Personnel Operations Center (CPOC)	12-6-3715
Manage Corps Personnel Data Base	12-6-3710
Provide Intelligence Support	34-1-2015.12-2015
Manage Corps Personnel Strength/Separations/Casualties	12-6-3711
Provide Technical Assistance to Subordinate Units	12-6-3712
Provide Corps Line of Duty, Awards, and Promotion Systems Support	
Coordinate Internal Logistics	63-1-9025.12-9025
Prepare for Chemical Biological (CB) Attack	12-7-1200
Respond to a Biological Attack	03-4-0019.12-0019
Respond to a Chemical Attack	03-3-C203.12-C203
	00 0 0200.12-0200

# Table 4-4

T&EOs from Chapter 5 to Use in FTX 12-6-E0001 (Cont'd)

TASK	TASK NUMBER
Prepare for a Nuclear Attack	03-3-C206.12-C206
Respond to the Initial Effects of a Nuclear Attack	03-3-C223.12-C223
Respond to The Residual Effects of a Nuclear Attack	03-3-C222.12-C222
Take Active Air Defense Measures Against Hostile Aerial Platforms	44-1-C221.12-C221
Defend Unit Area	07-3-4130.12-4130
Treat Casualties	08-2-0003.12-0003
Transport Casualties	08-2-C316.12-C316
Report Casualties	12-6-3403
Maintain Unit Strength	12-6-3201
Perform Unit Graves Registration (GRREG) Operations	10-2-C318.12-C318
Process Captured Documents and Equipment	19-2-C701.12-C701
Process Enemy Prisoners of War	19-3-3106.12-3106
Perform Area Damage Control	12-7-4060
Conduct Hasty Displacement	12-7-4032
Prepare Personnel for Redeployment	12-7-8014
Perform Redeployment Supply Activities	63-2-8016.12-8016
Perform Redeployment Maintenance Activities	63-2-8017.12-8017
Redeploy From a Theater of Operations	12-7-3615
Perform Home Station Activities for Redeployment	63-2-8022.12-8022
Conduct Demobilization Activities	63-1-8024.12-8024

#### PERSONNEL GROUP STX 12-6-E0002 CONDUCT MOBILIZATION/DEPLOYMENT OPERATIONS

1. Objective. This STX trains the PG to conduct a mobilization and a deployment. Cost and other factors usually preclude the actual air, sea or extensive ground convoy movement portion of a deployment exercise. However, the most important parts of this training can be accomplished by completing the steps from initial notification for mobilization and deployment up to the time when the unit actually departs from the port of embarkation (POE).

2. Interface.

a. This STX is a component of the FTX contained in this chapter. It is also consistent with and supportive of the STXs and FTX contained in ARTEP MTP 12-602-MTP, Personnel Command (PERSCOM).

b. The PG can be assigned to support a wide variety of Army, Joint, and Combined Forces. Training effectiveness and realism are gained when the PG trains with the supported Army element in these organizations.

c. The PG is dependent upon appropriate external elements for religious, legal, health, and food services; finance and unit maintenance support; supplemental transportation; and data processing for system interface. Early coordination is essential to assure this support is available for use in training activities.

3. Training.

a. Leader Training.

(1) Review the deployment sections of the tactical standing operating procedures (TSOP) for the PG and supporting and supported units.

(2) Visit agencies which support your mobilization and deployment to obtain current information on deployment policies, procedures, and capabilities.

(3) Review the procedures outlined in FM 100-17, Mobilization, Deployment, Redeployment and Demobilization, and other doctrinal materials.

(4) Review all safety and security procedures to include those of sister services that provide your strategic transportation support.

(5) Study equipment packaging and procedures.

(6) Review your unit's family support plans and soldier readiness processing (SRP) procedures.

(7) Study your mobilization procedures.

(8) Review transportation requirements, specialized equipment and supply requirements, and loading plans.

(9) Study lessons learned by units similar to yours that have mobilized and deployed.

(10) Observe an emergency deployment readiness evaluation (EDRE) conducted by another unit.

(11) Review the reports from previous training you conducted using this STX and any other mobilization and deployment training.

- b. Tips for Training. During training, emphasize the following:
  - (1) Recall procedures
  - (2) Operational security procedures
  - (3) Terrorist capabilities and procedures
  - (4) Duties of subordinate leaders
  - (5) Plans and procedures for 24-hour operations and operations under nonstandard conditions
  - (6) Packaging, loading, blocking, and tie-down procedures
  - (7) Non-tactical movement techniques and procedures
  - (8) SRP requirements and procedures
  - (9) Accuracy and completeness of personnel records and family support plans

(10) Safety in loading vehicles, supplies and equipment; in conducting non-tactical movement; and while on strategic transport vehicles

- (11) Command, control, and communications
- (12) Security during the non-tactical road march and during halts
- (13) Port of embarkation policies and procedures
- c. After attaining STX proficiency, sustain that proficiency by executing this STX as part of an FTX.
- 4. Training Enhancers.

a. While unit personnel can conduct crawl level training on this STX, the walk and run phases are best conducted using outside observer controllers (OC). This allows for the training of all unit leaders, results in more objective training assessments, and enables outside experts to share their insights and expertise.

b. While mobilizing and deploying, the PG may encounter terrorist operations and hostile attempts to obtain information about friendly forces. Use appropriately dressed opposing forces (OPFOR) as terrorists, saboteurs, or enemy agents in order to ensure realism and to objectively assess unit security measures.

c. After achieving proficiency in loading unit equipment and vehicles on mock-ups, if possible, load them on the actual aircraft, ships, rail cars, or other vehicle transports the PG would use in a deployment.

d. Use transport/movement experts from support agencies such as Air Force loadmasters and personnel from Army transportation units to present training and critique loading activities.

e. Make arrangements for your key personnel to observe or participate in deployment exercises conducted by supported units, higher HQ, or other units.

f. Prior to beginning this STX, the commander should ensure that all unit and individual soldier equipment is packed and maintained IAW the unit TSOP. The commander should ensure that precombat inspections (PCI) are made and the unit is placed on a two-hour recall readiness posture.

5. General Situation. The PG, located at its home station, has been directed to prepare for mobilization. After mobilization, it is directed to deploy to another theater to resume its support mission. All normal support agencies and individuals required to conduct this deployment are available and tasked to support the PG.

6. Special Situation.

a. The PG commander has received a mobilization order. Subsequently, the commander receives the following order:

Commence immediate preparation for deployment to BORLAND. Upon arrival be prepared to support the \_\_\_\_\_. Deployment will be from Winslow AFB during the window 220001Z MMM YY - 152300Z MMM YY. Information on the deployment times and destination will not be released to non-unit personnel and families. Further guidance follows.

b. This STX ends after the unit has mobilized and moved all deploying personnel, vehicles, equipment and supplies to the POE; and loaded them onto simulated, mockup, or actual transport vehicles; simulated strategic movement; off-loaded them; and is prepared for movement to a new operational site.

c. Conduct an after action review (AAR) when the exercise is completed.

d. Table 4-5 shows the estimated time needed for each part of the exercise.

SEQUENCE	EVENT	ESTIMATED TIME
1	Conduct mobilization activities	3 hr
2	Conduct predeployment activities	6 hr
3	Conduct a non-tactical road march	* 2 hr
4	Conduct embarkation functions	2 hr
5	Conduct debarkation functions	2 hr
6	Conduct intermediate AAR	1 hr
TOTAL ESTIMATED TIME	16 hr	
NOTES:		
	y depending on roads and distance to the POE or sil t be to standard, not to time.	mulated POE.

Table 4-5	
Personnel Group	STX 12-6-F0002 Scenario

## 7. Support Requirements.

a. Minimum trainers/OCs. Two OCs who are thoroughly familiar with the steps involved in the mobilization and deployment of this unit are required. A less desired alternative is to have the unit commander and other senior leaders serve in these positions.

b. OPFOR. One individual is required to serve as a terrorist/civilian agent attempting to gather information on the unit's mission, destination, personnel, and movement schedule. OPFOR performance must be in accordance with the task, condition, and standards specified in this MTP.

c. Vehicles and communications. Use vehicles and communications equipment organic to the PG. Communications equipment and vehicles are also needed to support OC and the OPFOR. Supplemental transportation and communication support may also be needed.

d. Maneuver area.

(1) The majority of this training is conducted in the unit's garrison area.

(2) The road network to the actual POE or a comparable road network of about 10 kilometers to a simulated POE is required.

e. The actual POE or a comparable area which can serve as a simulated POE is required.

f. Actual or simulated aircraft (or other strategic transport vehicles) are desired to familiarize unit personnel with them and to train loading techniques and procedures.

g. Master incident list (MIL). Most of this training is driven by the deployment order. However, other exercise incidents need to be developed to support the training. When developed, these incidents should be prepared in a time-phased MIL to assure their proper sequencing, control, and evaluation.

h. Consolidated support requirements. Table 4-6 shows the suggested STX support requirements.

# Table 4-6

## Consolidated Support Requirements for STX 12-6-E0002

Ammunition None	
<b>Equipment</b> All organic equipment to include TOE and CTA authorized	
<u>Fuel</u> Use vehicle technical manuals to calculate fuel requirements	
<u>Other</u> Field rations, as required	1 ea per soldier per meal

8. T&EO Sequence. Table 4-7 lists T&EOs from Chapter 5 in the order that they are used in conducting and evaluating this STX. Page numbers for the T&EOs are provided in Chapter 5.

# Table 4-7

## T&EOs from Chapter 5 to Use in STX 12-6-E0002

TASK	TASK NUMBER
Perform Recall Activities	12-7-8001
Move to Mobilization Station	12-7-3612
Conduct Mobilization Activities	12-7-3510
Perform Risk Management Procedures	12-7-4033
Perform Predeployment Training	63-1-8003.12-8003
Perform Predeployment Supply Activities	63-2-8004.12-8004
Perform Predeployment Maintenance	63-2-8005.12-8005
Perform Operator-Level Maintenance Operations	43-2-R002.12-R002
Prepare Vehicles and Equipment for Deployment/Redeployment	12-7-8018
Prepare Personnel for Deployment	12-7-0601
Prepare Unit to Move	63-2-1002.12-1002
React to Terrorist Operations	12-7-1000
Employ OPSEC Measures	12-7-1016
Maintain Troop Morale and Combat Capability	12-7-3338
Deploy to Theater of Operations	12-7-3402
Perform Port of Embarkation/Debarkation Activities	12-7-8021
Operate a Single-Channel Voice Radio Net	11-2-C302.12-C302
*Plan Unit Move	63-2-1001.12-1001
*Coordinate Internal Logistics	63-1-9025.12-9025
*Provide intelligence Support	34-1-2015.12-2015
*Prepare for Chemical Biological (CB) Attack	12-7-1200
*Respond to a Chemical Attack	03-3-C203.12-C203
*Respond to a Biological Attack	03-4-0019.12-0019
*Prepare for a Nuclear Attack	03-3-C206.12-C206
*Respond to the Initial Effects of a Nuclear Attack	03-3-C223.12-C223
*Respond to the Residual Effects of a Nuclear Attack	03-3-C222.12-C222
*Cross a Chemically Contaminated Area	03-3-C226.12-C226
*Cross a Radiologically Contaminated Area	03-3-C208.12-C208
*Conduct Operational Decontamination	03-3-C224.12-C224
*Treat Casualties	08-2-0003.12-0003
*Transport Casualties	08-2-C316.12-C316
*Report Casualties	12-6-3403

### NOTE:

\* These T&EO are optional to this STX. While part of this ARTEP MTP and situations that could arise during the course of this STX, particularly in light of the current contemporary operating environment (COE), the primary training on them occurs in other STX. OC and other trainers may develop and implement situations that inject these tasks into the STX. In most cases, their use should be limited to run phases of training with units that have mastered the basic T&EOs.

## PERSONNEL GROUP STX 12-6-E0003 RELOCATE UNIT

1. Objective. This STX trains the PG on planning and conducting a tactical unit move under combat conditions to relocate the group from the port of debarkation (POD) or an operating area to a new operating area. It provides training on a range of hostile combat activity to include nuclear, biological, and chemical (NBC) operations, hostile sniper and ambush attacks, air attacks, and terrorist activities. It also provides key unit leaders with practice in coordinating and controlling movement and performing advance/quartering party functions.

2. Interface.

a. This STX is a component of the FTX contained in this chapter. It is also consistent with and supportive of the STXs and FTX contained in ARTEP 12-602-MTP, Personnel Command (PERSCOM).

b. The PG can be assigned to support a wide variety of Army, Joint, and Combined Forces. Training effectiveness and realism are gained when the PG trains with the organizations they support.

c. The PG is dependent upon appropriate external elements for religious, legal, health, and food services; finance and unit maintenance support; supplemental transportation; and data processing for system interface. Coordination with these agencies for applicable support of group training should be conducted well in advance of actual training.

3. Training.

a. Leader Training:

(1) Thoroughly review the T&EOs used in this STX (Table 4-10), paying particular attention to the leader tasks and the applicable material contained in referenced doctrinal publications.

(2) Assure leaders and soldiers have mastered the leader and individual tasks for each T&EO.

(3) Review your tactical standing operating procedures (TSOP) and related portions of TSOPs for higher HQ and supporting and supported units.

(4) Conduct map and on-the-ground reconnaissance of the training area. Wargame unit responses to likely hostile action at vulnerable locations with key unit leaders. Conduct training exercise without troops (TEWT) to develop key leader skills.

(5) Review reports from previous similar training conducted by your unit with key unit leaders. Include lessons learned from training or actual combat experience of similar units. Assure pertinent information from these reviews is passed on to all unit personnel.

(6) Arrange for key leaders to observe similar training being conducted by other units.

(7) Review communications and alarm procedures.

(8) Coordinate policies, procedures, and communications with external support units.

- b. Tips for Training. During training, emphasize the following:
  - (1) Threat ambush and sniper tactics and operational procedures
  - (2) Convoy tactics, techniques and operations
  - (3) Terrorist capabilities, tactics, and counter terrorist procedures
  - (4) Counter ambush and counter sniper drills and tactics
  - (5) Alarms and communications
  - (6) Weapons maintenance and tactical positioning
  - (7) NBC defense drills and procedures
  - (8) Air defense measures
  - (9) Training and operational safety during convoy operations
- c. After attaining STX proficiency, sustain that proficiency by executing this STX as part of an FTX.

#### 4. Training Enhancers.

a. While unit personnel can conduct the crawl level of training on this STX, the walk and run phases should be conducted using outside observer controllers (OC). This allows for the training of all unit leaders, results in more objective training assessments, and enables outside experts to share their insights and expertise.

b. Increase training challenges in the walk and run phases of training by increasing the sophistication of the threat and terrorist element; and adding optional T&EOs provided in Table 4-10.

5. General Situation. The PG, after conducting a strategic deployment, has arrived at the POD in a combat theater and completed all debarkation processing activities. The unit has been alerted to prepare to conduct a tactical road march and relocate to a site where it will commence performing human resources support operations. Intelligence reports indicate the unit can expect both threat and terrorist activities to include ambush, sniper, air, and NBC attacks and suicide bombings. Threat forces have used NBC weapons at various locations between the port and the new operational site. A variety of weather and road conditions can be expected. Some nighttime convoy movement may be necessary.

- 6. Special Situation.
  - a. The unit has received the following warning order:

Prepare personnel group for ground movement to \_\_\_\_\_\_ (coordinates). Group crosses SP (coordinates) at DDTTTTZ MMM YY and RP (coordinates) at DDTTTTZ MMM YY. Route of march is per attached overlay. Report times of last vehicle crossing SP, RP, and overlay checkpoints. NBC contamination along route of march is anticipated.

b. Table 4-8 provides a suggested scenario. After action review (AAR) should be conducted after PG reaches it's operational area.

Table 4-8	
Personnel Group STX 12-6-E0003 Scenario	

EVENT	ESTIMATED TIME
Conduct tactical road march	10 hr
Cross contaminated areas	* 2 hr
Conduct operational decontamination	* 2 hr
React to hostile air attack	* 1 hr
React to ground ambush	* 3 hr
Conduct intermediate AAR	1 hr
TOTAL ESTIMATED TIME	11 hr
the events are included in the time for the tactical road	d march.
l be trained to standard, not to time.	
	enemy, terrain, troops, time
	Conduct tactical road march Cross contaminated areas Conduct operational decontamination React to hostile air attack React to ground ambush Conduct intermediate AAR

7. Support Requirements.

a. Minimum trainers/OCs. Walk and run iterations of this STX must be conducted using two to three OCs. OCs with NBC, terrorist, and threat ambush tactics skills are particularly important. Crawl iterations of this STX can be conducted with unit leaders fulfilling OC responsibilities.

b. Opposing forces (OPFOR). A 10- to 15- person OPFOR team with at least one machine gun is needed for all iterations of this STX. OPFOR personnel must be trained in threat ambush, sniper, and terrorist tactics and follow the OPFOR tasks referenced in each T&EO of this publication. A threat OC is desirable.

c. Multiple integrated laser engagement systems (MILES). MILES should be used, whenever available, by OPFOR and individuals participating in the portions of this exercise where direct contact with OPFOR is most likely. OC personnel must also be trained and prepared to assess damage to equipment and identify personnel casualties.

d. Vehicles and communications. The unit must be 100 percent mobile.

e. Maneuver area. The unit requires two training areas connected by a road network of approximately 10 kilometers for this exercise. Part of the road network should pass through an urban terrain training area. The initial training area can be a simulated POD at the unit's garrison location. The destination site requires approximately one square kilometer of urban or open terrain.

f. Master incident list (MIL). While most actions will be driven by the movement order and OPFOR actions, a MIL should be developed with specific orders and other event drivers that can be inserted into the STX by OCs to initiate unit actions.

g. Consolidated support requirements. Table 4-9 shows the suggested STX support requirements.

# Table 4-9Consolidated Support Requirements for STX 12-6-E0003

Ammunition 5.56mm blank, M200 5.56mm blank, M200 Blank Adapter Simulator, Boobytrap, Illum, M118 Simulator, Boobytrap, Whistling, M119 Flare, Surface, Trip, M49A1/M49A2 Grenade, Smoke, HC, AN-M8 Simulator, Projectile, Ground Burst, M115A2 Grenade, Smoke, CS, M25A2 Signal, Illum, Ground, M159, WHITE Star Equipment All organic equipment to include TOE and CTA authorized. MILES	Quantity 20 rounds per M16A2 100 rounds per M249 1 per weapon 2 per exercise 2 per exercise 2 per exercise 4 per exercise 5 per exercise 2 per exercise 2 per exercise 2 per exercise 3 per exercise 2 per exercise	
Fuel Use vehicle technical manuals to calculate fuel requirements.		
<u>Other</u> Field rations, as required	1 ea per soldier per meal	
NOTE: The consolidated support requirements outlined above are suggested for this STX. DA Pam 350-38 establishes this unit's maximum annual allocation of training ammunition and pyrotechnics. Commanders and trainers should review these recommendations and allocate ammunition as necessary to suit their situation and training needs.		

8. T&EO Sequence. Table 4-10 lists T&EOs from Chapter 5 in the order that they are used in conducting and evaluating this STX. Page numbers for the T&EOs are provided in Chapter 5.

## Table 4-10

T&EOs from Chapter 5 to Use in STX 12-6-E0003

TASK	TASK NUMBER
Plan Unit Move	63-2-1001.12-1001
Prepare Unit to Move	63-2-1002.12-1002
Employ OPSEC Measures	12-7-1016
Perform Risk Management Procedures	12-7-4033
Perform Operator-Level Maintenance Operations	43-2-R002.12-R002
Perform Advance/Quartering Party Activities	63-2-1008.12-1008
Conduct Tactical Road March	07-2-1123.12-1123
Operate a Single-Channel Voice Radio Net	11-2-C302.12-C302
Cross a Radiologically Contaminated Area	03-3-C208.12-C208
Cross a Chemically Contaminated Area	03-3-C226.12-C226
Conduct Operational Decontamination	03-3-C224.12-C224
React to Terrorist Operations	12-7-1000
Defend March Elements	12-7-4028
Take Active Air Defense Measures Against Hostile Aerial Platforms	44-1-C221.12-C221
Treat Casualties	08-2-0003.12-0003
Transport Casualties	08-2-C316.12-C316
Report Casualties	12-6-3403
Process Enemy Prisoners of War	19-3-3106.12-3106
Process Captured Documents and Equipment	19-2-C701.12-C701
Perform Unit Graves Registration (GRREG) Operations	10-2-C318.12-C318
Maintain Troop Morale and Combat Capability	12-7-3338
*Coordinate Internal Logistics	63-1-9025.12-9025
*Provide Intelligence Support	34-1-2015.12-2015
*Prepare for Chemical Biological (CB) Attack	12-7-1200
*Respond to a Chemical Attack	03-3-C203.12-C203
*Respond to a Biological Attack	03-4-0019.12-0019
*Prepare for a Nuclear Attack	03-3-C206.12-C206
*Respond to the Initial Effects of a Nuclear Attack	03-3-C223.12-C223
*Respond to the Residual Effects of a Nuclear Attack	03-3-C222.12-C222

### NOTE:

\* These T&EOs are optional to this STX. While part of this ARTEP MTP and situations that could arise during the course of this STX, particularly with the current contemporary operating environment, the primary training on these T&EO occurs in other STX. OCs and other trainers may develop and implement situations that inject these tasks into the STX. In most cases, their use should be limited to the run phases of training with units that have mastered the basic T&EOs.

## PERSONNEL GROUP STX 12-6-E0004 PROVIDE HUMAN RESOURCES SUPPORT OPERATIONS

1. Objective. This STX trains the PG to conduct human resources support operations from a field operating site under combat conditions. All phases of operations commencing with the establishment of a field site to conducting force protection activities and responding to hostile conventional and terrorist attacks and nuclear, biological, and chemical (NBC) situations are included. The STX provides the commander and key leaders with training in planning, establishing, and supervising human resources support while operating in a field setting and dealing with the concurrent challenge of providing appropriate responses to hostile actions.

## 2. Interface.

a. This STX is a component of the FTX contained in this chapter. It is also consistent with and supportive of the STXs and FTX contained in ARTEP 12-602-MTP, Personnel Command (PERSCOM).

b. The PG can be assigned to support a wide variety of Army forces to include those serving as part of joint and combined forces. Added training effectiveness and realism is gained when the PG trains in conjunction with collective training conducted by these Army elements.

c. The PG is dependent upon appropriate external elements for religious, legal, health, and food services; finance and unit maintenance support; supplemental transportation; and data processing for system interface. Coordination with these agencies for applicable support of group training should be conducted well in advance of actual training.

## 3. Training.

## a. Leader Training.

(1) Make an in-depth study of the T&EOs for this STX. Review referenced doctrinal materials. Assess leader proficiency on leader tasks listed in the T&EO. Train as necessary to enhance your skills and ensure those of other leaders meet the established standards.

(2) Assess the level of proficiency of your soldiers on the supporting individual tasks listed for each T&EO. Assure soldiers are proficient on individual tasks prior to training this STX.

(3) Review applicable portions of the PG and PERSCOM tactical standing operating procedures (TSOP) as well as the TSOP of your supported unit. Assure similar action by your key leaders and soldiers.

(4) Read and develop a list of lessons learned from records of previous training, field exercises, and actual combat experience of this type of unit and similar units. Share this information with all unit personnel.

(5) Review threat and terrorist tactics and techniques and actions taken to counter them.

(6) With key leaders, conduct an on-the-ground reconnaissance of the training areas.

- b. Tips for Training. Emphasize the following in pre-STX training.
  - (1) Safety procedures and training realism

(2) Threat and terrorist tactics and techniques as well as drills and other actions taken to counter them

- (3) Human resources support operations, policies, and procedures
- (4) Local defense policies and procedures
- (5) MOPP levels and equipment care
- (6) Small unit tactics
- (7) Positioning and construction of defensive positions

(8) Air attack, local defense, and NBC alarms and procedures to include fratricide prevention considerations

- (9) Communications equipment, procedures, and techniques
- (10) Soldier fieldcraft
- c. After attaining STX proficiency, sustain that proficiency by executing this STX as part of an FTX.
- 4. Training Enhancers.

a. Greater complexity and challenges can be added to this training by: conducting the training in an urban environment; intensifying the NBC conditions; conducting the training during darkness; and integrating optional T&EOs. However, these actions should not be attempted until the PG soldiers demonstrate solid proficiency in the individual and leader tasks for each T&EO in Table 4-13 and have performed the complete STX at a crawl level.

b. Conventional and terrorist opposing forces (OPFOR) should be used in all training iterations of the STX. While the OPFOR observer controllers (OC) must exercise close control over the actions of the OPFOR, the OPFOR must perform in a way that provides a realistic challenge to the PG. The OPFOR must be trained to perform the OPFOR tasks contained in this MTP.

c. Whenever possible, conduct the training of this STX in conjunction with similar collective training being conducted by the habitually associated supported unit. Emphasize information exchange and the command, control, coordination, and synchronization of supporting and supported units.

d. This STX begins at the completion of a tactical road march and upon arrival at a new field site. The PG is responsible for commencing and conducting human resource support. The STX ends after the PG has successfully performed a period of human resource support and countered a number of hostile conventional and terrorist actions. Table 4-11 shows suggested sequencing, the estimated time for each part of this exercise, and proposed time for after action review (AAR).

Table 4-11
Personnel Group STX 12-6-E0004 Scenario

Personnel Group	51X 12-0-E0004 Scenario	
SEQUENCE	EVENT	ESTIMATED TIME
1	Establish support site	*2 hr
2	Establish unit defense	*3 hr
3	Provide human resources support	10 hr
4	Defend support site	4 hr
5	Conduct AAR	1 hr
	TOTAL ESTIMATED TIME	18 hr
NOTES:		

(1)\* Events performed simultaneously. The highest time period was used in establishing the total estimated time.

(2) Events will be trained to standard and not to time limitations.

(3) The time required to train an event will vary based on mission, enemy, terrain, troops, time available, and civil considerations (METT-TC) factors and the training proficiency of the unit.

5. General Situation. The PG is deployed OCONUS with a mission to provide human resources support to the corps, which is conducting combat operations. The PG provides command and control and technical support for subordinate elements. Threat light infantry elements and irregular forces are operating in the area and are capable of conducting squad-sized conventional ground attacks. Threat is capable of air attacks with conventional and NBC weapons. Terrorists, saboteurs, and threat sympathizers are also operating in the area.

6. Special Situation. The PG has concluded a tactical road march, crossed the RP, and entered into the corps rear area. The advance party arrived earlier and established tentative unit positions. Responsibilities for the PG support have been established. The base defense commander has implemented a defense plan. The PG is assigned responsibility for a sector of the defensive perimeter. Requests for personnel support and assistance have been received.

7. Support Requirements.

a. Minimum trainers/OCs. This STX should be conducted under the direction of a three-person OC team. OC team expertise in human resources support, small unit tactics, fieldcraft, NBC and threat operations are desirable. Key unit leaders should only be used in crawl iterations of this STX.

b. OPFOR. A light OPFOR infantry squad is necessary for this STX. One OPFOR member is required to serve as a local national/civilian terrorist who attempts to gather information on unit personnel and operations, challenge security, probe defenses, and carry out appropriate attacks. OPFOR personnel must be trained in threat tactics, have specific missions, and follow the OPFOR tasks in this MTP.

c. Multiple integrated laser engagement system (MILES) should be used for walk and run training on this STX. If not available, OCs must assess damage to equipment and personnel casualties.

d. Vehicles and communications. Organic vehicles and communications equipment will be used.

e. Maneuver area. An urban or field training area of 500 X 500 meters suitable for the establishment of an operations site is needed for this STX.

f. Master incident list (MIL). Event drivers need to be prepared to drive the performance of human resources tasks. OPFOR actions and unit TSOP procedures drive most other actions. A MIL must be developed to schedule and synchronize all event drivers used in the STX.

g. Consolidated support requirements. Table 4-12 shows suggested STX support requirements.

# Table 4-12

## Consolidated Support Requirements for STX 12-6-E0004

Ammunition 5.56mm blank, M200 5.56mm blank, M200 Blank Adapter Simulator, Boobytrap, Illum, M118 Simulator, Boobytrap, Whistling, M119 Flare, Surface, Trip, M49A1/M49A2 Grenade, Smoke, HC, AN-M8 Simulator, Projectile, Ground Burst, M115A2 Grenade, Smoke, CS, M25A2 Signal, Illum, Ground, M159, WHITE Star	Quantity 20 rounds per M16A2 200 rounds per M249 1 per weapon 2 per exercise 2 per exercise 3 per exercise 5 per exercise 6 per exercise 2 per exercise 2 per exercise 2 per exercise	
Equipment All organic equipment to include TOE and CTA authorized MILES	1 set per soldier/OPFOR	
Fuel Use vehicle technical manuals to calculate fuel requirements. No ma	ajor requirement is anticipated.	
<u>Other</u> Field rations	1 ea per soldier per meal	
NOTE: The consolidated support requirements outlined above are suggested for this STX. DA Pam 350-38 establishes this unit's maximum annual allocation of training ammunition and pyrotechnics. Commanders and trainers should review these recommendations and allocate ammunition as necessary to suit their situation and training needs.		

8. T&EO Sequence. Table 4-13 lists T&EOs from Chapter 5 in the order that are used in conducting and evaluating this STX. Page numbers for the T&EOs are provided in Chapter 5.

# Table 4-13

T&EOs from Chapter 5 to Use in STX 12-6-E0004

TASK	TASK NUMBER
Establish Unit Defense	12-7-4030
Establish Support Site	12-7-4000
Perform Risk Management Procedures	12-7-4033
Provide Unit Supply Support	10-2-R320.12-R320
Operate a Single-Channel Voice Radio Net	11-2-C302.12-C302
Plan Unit Operations	12-7-4050
Establish the Corps Personnel Operations Center (CPOC)	12-6-3715
Provide Intelligence Support	34-1-2015.12-2015
Manage Corps Personnel Data Base	12-6-3710
Provide Corps Line of Duty, Awards, And Promotion Systems Support	12-6-3713
Manage Corps Personnel Strength/Separations/Casualties	12-6-3711
Provide Technical Assistance to Subordinate Units	12-6-3712
Employ OPSEC Measures	12-7-1016
React to Terrorist Operations	12-7-1000
Coordinate Internal Logistics	63-1-9025.12-9025
Perform Operator-Level Maintenance Operations	43-2-R002.12-R002
Prepare for Chemical Biological (CB) Attack	12-7-1200
Respond to a Biological Attack	03-4-0019.12-0019
Respond to a Chemical Attack	03-3-C203.12-C203
Prepare for a Nuclear Attack	03-3-C206.12-C206
Respond to the Initial Effects of a Nuclear Attack	03-3-C223.12-C223
Respond to The Residual Effects of a Nuclear Attack	03-3-C222.12-C222
Conduct Operational Decontamination	03-3-C224.12-C224
Take Active Air Defense Measures Against Hostile Aerial Platforms	44-1-C221.12-C221
Defend Unit Area	07-3-4130.12-4130
Treat Casualties	08-2-0003.12-0003
Transport Casualties	08-2-C316.12-C316
Report Casualties	12-6-3403
Perform Unit Graves Registration (GRREG) Operations	10-2-C318.12-C318
Maintain Unit Strength	12-6-3201
Maintain Troop Morale and Combat Capability	12-7-3338
Process Captured Documents and Equipment	19-2-C701.12-C701
Process Enemy Prisoners of War	19-3-3106.12-3106
Perform Area Damage Control	12-7-4060
Conduct Hasty Displacement	12-7-4032

## PERSONNEL GROUP STX 12-6-E0005 CONDUCT REDEPLOYMENT/DEMOBILIZATION OPERATIONS

1. Objective. This STX trains the PG to redeploy from a theater of operations and to conduct demobilization. Cost and other factors will usually preclude the actual air, sea, or extensive ground convoy movement portion of redeployment training. However, the most important parts of this redeployment training can be accomplished by completing the steps from notification for redeployment up to the time when the unit actually leaves the port of embarkation (POE). Likewise home station redeployment training and demobilization training can be conducted without completing air, ship, or convoy movement.

### 2. Interface.

a. This STX is a component of the FTX contained in this chapter. It is also consistent with and supportive of the STXs and FTX contained in ARTEP 12-602-MTP, Personnel Command (PERSCOM).

b. The PG can be assigned to support a wide variety of Army forces to include those serving as part of joint and combined forces. Training effectiveness and realism are gained when the PG trains in conjunction with the Army elements in these organizations.

c. The PG is dependent upon appropriate external elements for religious, legal, health, and food services; finance and unit maintenance support; supplemental transportation; and data processing for system interface. Coordination with the agencies for applicable support of group training should be conducted well in advance of actual training.

3. Training.

a. Leader Training.

(1) Review the redeployment sections of the tactical standing operating procedures (TSOP) for PG, parent PERSCOM, and supporting and supported units.

(2) Visit agencies that support your redeployment and demobilization activities to obtain current information on redeployment policies, procedures, and capabilities.

(3) Review redeployment and demobilization doctrine and related procedures.

(4) Review all safety and security procedures to include those of sister services that provide your strategic transport support.

(5) Study equipment packaging and vehicle-blocking and tie-down procedures.

(6) Study demobilization policies and procedures.

(7) Review transportation requirements, specialized equipment and supply requirements, and loading plans.

(8) Study lessons learned by units similar to yours that have recently redeployed and demobilized.

(9) Review the after-action and lessons learned reports from previous training you conducted using this STX and any previous redeployment and demobilization exercises.

- b. Tips for Training. During training, emphasize the following:
  - (1) Operational security (OPSEC) procedures
  - (2) Terrorist capabilities and counter-terrorism tactics
  - (3) Duties of subordinate leaders
  - (4) Plans and procedures for 24-hour operations under nonstandard conditions
  - (5) Packaging, loading, blocking, and tie-down procedures
  - (6) Non-tactical movement techniques and procedures
  - (7) Soldier readiness processing (SRP) requirements and procedures
  - (8) Accuracy and completeness of personnel records

(9) Safety in loading vehicles, supplies, and equipment; in conducting non-tactical movement; and while on transport vehicles

- (10) Command, control, and communications
- (11) Security during the non-tactical road march and during halts
- (12) POE policies and procedures
- (13) Demobilization policies and procedures
- c. After attaining STX proficiency, sustain that proficiency by executing this STX as part of an FTX.
- 4. Training Enhancers.

a. While unit personnel can conduct crawl level training on this STX, the walk and run phases are best conducted using outside observer controllers (OC). This allows for the training of all unit leaders, results in more objective training assessments, and enables outside experts to share their insights and expertise.

b. While redeploying and demobilizing the group may encounter terrorist operations and hostile attempts to obtain information. Appropriately dressed opposing forces (OPFOR) should be used as terrorists, saboteurs, or enemy agents attempting to gather information in order to ensure realism and to objectively assess security measures.

c. After achieving proficiency loading unit equipment and vehicles on mockups, load them on the actual aircraft, ships, rail cars, or other vehicle transports the PG would use in a redeployment, if available.

d. Use transport/movement experts from support agencies such as Air Force loadmasters and personnel from Army transportation units to present training and critique loading activities.

e. Increased training challenges in the walk and run phases by conducting training increasing the sophistication of the threat and terrorist element, and adding optional T&EOs provided in Table 4-16.

f. Make arrangements for your key personnel to observe or participate in redeployment and demobilization exercises conducted by supported units, higher headquarters, or other units.

5. General Situation. The PG has been providing human resources support to the corps. Hostilities have ceased and selected forces are being redeployed to their home stations. The PG has been directed to redeploy to CONUS for demobilization. The group has been relieved of its support mission and relocated to a redeployment assembly area (RAA) with all personnel and equipment. While hostilities have concluded, a terrorist threat or unconventional attack to include NBC remains. All normal support agencies and individuals required to conduct redeployment are available and tasked to support the PG.

## 6. Special Situation.

### a. The following order is received:

Commence immediate preparation for redeployment to Fort XXXXXX, XX and demobilization. Complete preparation of personnel, vehicles, and equipment, to include Customs and Department of Agriculture inspections, by 191230Z MMM YY. On order, conduct administrative movement of all vehicles, personnel and equipment from RAA to POE, Grossard Airport, for onward air movement to CONUS POD, Wrightstown AFB on or about 211000Z MMM YY. Demobilization station will be at Fort Murphy.

b. The STX ends after the group has moved all redeploying personnel, vehicles, equipment, and supplies to the POE, simulated their transport, conducted POD redeployment activities and has completed demobilization activities.

- c. Conduct an AAR at the training site once the exercise is completed.
- d. Table 4-14 shows the estimated time needed for each part of the exercise.

# Table 4-14 Personnel Group STX 12-6-E0005 Scenario

SEQUENCE	EVENT	ESTIMATED TIME	
1	Prepare to redeploy	3 hr	
2	Conduct redeployment processing	3 hr	
3	Conduct demobilization activities	3 hr	
4	AAR	2 hr	
	TOTAL ESTIMATED TIME	11 hr	
NOTES:			

NUTES:

(1) Allow additional time when conducting the exercise at night or under limited visibility.

(2) Training must be to standard, not to time.

#### 7. Support Requirements.

a. Minimum trainers/OCs. Two OCs thoroughly familiar with the redeployment and demobilization policies and procedures are required. A less desired alternative is to have the unit commander and other senior leaders serve in these positions.

b. OPFOR. One individual is required to serve as a local national civilian/terrorist who attempts to gather information on unit personnel, operations and plans, challenge security, and probe defenses. OPFOR performance must be in accordance with the task, condition, and standards specified for OPFOR in this MTP.

c. Vehicles and communications. Vehicles and communications equipment organic to the PG are used. The unit must be 100 percent mobile.

d. Maneuver area. Training sites and facilities capable of accommodating the group are needed to provide for:

(1) A redeployment assembly area (RAA)

- (2) A road network of about 10 kilometers from the RAA to the OCONUS POE or simulated POE
- (3) An actual POE or a comparable area which can serve as a simulated POE
- (4) A CONUS POD where the unit can prepare for onward movement to its demobilization site
- (5) A demobilization site

e. Actual or simulated aircraft (or other strategic transport vehicles) are desired to familiarize unit personnel with them and to train loading techniques and procedures.

f. Master incident list (MIL). Much of this training is driven by the warning order and the subsequent redeployment instructions. However, other exercise incidents need to be developed to support the training. Once developed, these incidents should be prepared in a time-phased master incident list to assure their proper sequencing, control, and evaluation.

g. Consolidated support requirements. Table 4-15 shows suggested STX support requirements.

# Table 4-15Consolidated Support Requirements for STX 12-6-E0005

<u>Ammunition</u> None	
Equipment All organic equipment to include TOE and CTA authorized	
<b>Fuel</b> Use vehicle technical manuals to calculate fuel requirements.	
<u>Other</u> Field rations	1 ea per soldier per meal

8. T&EO Sequence. Table 4-16 lists T&EOs from Chapter 5 in the order that they are used in conducting and evaluating this STX. Page numbers for the T&EOs are provided in Chapter 5.

# Table 4-16

T&EOs from Chapter 5 to Use in STX 12-6-E0005

TASK	TASK NUMBER
Plan Unit Move	63-2-1001.12-1001
Operate a Single-Channel Voice Radio Net	11-2-C302.12-C302
Perform Risk Management Procedures	12-7-4033
Employ OPSEC Measures	12-7-1016
React to Terrorist Operations	12-7-1000
Provide Intelligence Support	34-1-2015.12-2015
Coordinate Internal Logistics	63-1-9025.12-9025
Perform Redeployment Supply Activities	63-2-8016.12-8016
Prepare Personnel for Redeployment	12-7-8014
Perform Redeployment Maintenance	63-2-8017.12-8017
Perform Operator-Level Maintenance Operations	43-2-R002.12-R002
Prepare Vehicles and Equipment for Deployment/Redeployment	12-7-8018
Prepare Unit to Move	63-2-1002.12-1002
Redeploy From a Theater of Operations	12-7-3615
Perform Port of Embarkation/Debarkation Activities	12-7-8021
Perform Home Station Activities	63-2-8022.12-8022
Conduct Demobilization Activities	63-2-8024.12-8024
*Cross a Chemically Contaminated Area	03-3-C226.12-C226
*Cross a Radiologically Contaminated Area	03-3-C208.12-C208
*Maintain Troop Morale and Combat Capability	12-7-3338
*Prepare for a Nuclear Attack	03-3-C206.12-C206
*Respond to the Initial Effects of a Nuclear Attack	03-3-C223.12-C223
*Respond to the Residual Effects of a Nuclear Attack	03-3-C222.12-C222
*Prepare for Chemical Biological (CB) Attack	12-7-1200
*Respond to a Chemical Attack	03-3-C203.12-C203
*Respond to a Biological Attack	03-4-0019.12-0019
*Conduct Operational Decontamination	03-3-C224.12-C224
*Treat Casualties	08-2-0003.12-0003
*Transport Casualties	08-2-C316.12-C316
*Report Casualties	12-6-3403

NOTE:

\* These T&EOs are optional to this STX. While part of this ARTEP MTP and situations that could arise during the course of this STX, particularly with the current contemporary operating environment, the primary training on these T&EO occurs in other STX in this MTP. OCs and other trainers may develop and implement situations that inject these tasks into the STX. In most cases, their use should be limited to the run phases of training with units that have mastered the basic T&EOs.

### **CHAPTER 5**

#### **Training and Evaluation Outlines**

5-1. <u>Introduction</u>. This chapter contains the training and evaluation outlines for the Personnel Group. T&EOs are the foundation of the MTP and the collective training of the units. T&EOs are training objectives (task, conditions, and standards) that the unit must master to perform its critical wartime operations. T&EOs may be trained separately, in an STX, in an FTX, or in a live-fire exercise.

5-2. <u>Structure.</u> The T&EOs in this chapter are listed in Figure 5-1. The Mission-to-Collective Task Matrix in Chapter 2 lists the T&EOs required to train the critical wartime missions according to their specific battlefield operating system (BOS).

5-3. <u>Format.</u> The T&EOs are prepared for every collective task that supports critical wartime operation accomplishment. Each T&EO contains the following items:

a. Element. This identifies the unit or unit element(s) that performs the task.

b. Task. This is a description and task number of the action to be performed by the unit.

c. References. These are listed following the task number. The reference which contains the most information (primary reference) about the task is underlined.

d. Iteration. This is for evaluation purposes. It is used to identify how many times the task is performed and evaluated during training.

e. Commander/Leader Assessment. This is used by the unit leadership to assess the proficiency of the unit in performing the task to standard. Assessments are subjective in nature and use all available evaluation data and leader input to assess the organization's overall capability to accomplish the task. The following ratings are used:

(1) T - Trained. The unit is trained and has demonstrated its proficiency in accomplishing the task to wartime standards.

(2) P - Needs practice. The unit needs to practice the task. Performance has demonstrated that the unit does not achieve standard without some difficulty or has failed to perform some task steps to standard.

(3) U - Untrained. The unit can not demonstrate an ability to achieve wartime proficiency.

f. Condition. This describes the situation or environment under which the task is to be performed. The conditions also contain the initiating cue for the task.

g. Task Standards. This is a statement that describes the overall task criteria that must be met to receive credit for successful execution of the task. The trainer or evaluator determines the unit's training status using performance observation measurements (where applicable) and his judgment. The unit must be evaluated in the context of the mission, enemy, terrain, troops, time available, and civil considerations (METT-TC) conditions. These conditions should be as similar as possible for all evaluated elements to establish a common baseline for unit performance.

h. Task Steps and Performance Measures. This is a listing of actions that are required to complete the task. These actions are stated in terms of observable performance for evaluating training proficiency. Leader tasks within each T&EO are indicated by an asterisk (\*). Performance measures that must be accomplished to correctly perform the task step are listed under each task step.

i. GO/NO-GO columns. These columns are used to record results achieved in executing the task step. Each performance measure for a task step is evaluated with an "X" placed in the appropriate column. The ratings are:

(1) GO--the unit successfully accomplished the task or performance measure to standard.

(2) NO GO--the unit did not successfully accomplish the task or performance measure to standard.

j. Task Performance/Evaluation Summary Block. This block provides the trainer a means of recording the total number of task steps evaluated, the number rated as "GO", and the training status (GO or NO GO). This block will provide the leader with a historical record for up to five training iterations. The leader may use this as a management indicator, e.g., a trend showing the increased or decreased unit proficiency. The iteration line under the task performance summary block must match the primary iteration line under the task title. An "M" identifies when the task is performed in MOPP4.

k. Supporting Individual Tasks. This is a listing of all supporting individual tasks required to correctly perform the task. Listed are the reference, task number, and task title.

I. OPFOR Tasks and Standards. These standards specify overall OPFOR performance for each collective task requiring opposing forces. These standards ensure that OPFOR soldiers accomplish meaningful training and force the training unit to perform its task to standard or "lose" to the OPFOR. The OPFOR standards specify what must be accomplished -- not how it must be accomplished. The OPFOR must always attain its task standards, using tactics consistent with the type of enemy they are portraying.

5-4. <u>Use</u>. The T&EO may be used individually to train a single task. It may also be used in sequence with other T&EOs to train and/or evaluate groups of tasks (STX), the unit's entire mission (FTX), or a series of missions (higher echelon exercises).

### **Develop Intelligence**

Provide Intelligence Support (34-1-2015.12-2015)	5-4
Deploy/Conduct Maneuver	
Perform Recall Activities (12-7-8001)	5-6
Move to Mobilization Station (12-7-3612)	5-8
Conduct Mobilization Activities (12-7-3510)	
Prepare Personnel for Deployment (12-7-0601)	5-12
Perform Predeployment Supply Activities (63-2-8004.12-8004)	5-15
Perform Predeployment Maintenance (63-2-8005.12-8005)	5-17
Perform Predeployment Training (63-1-8003.12-8003)	5-19
Prepare Vehicles and Equipment for Deployment and Redeployment (12-7-8018)	5-21
Perform Port of Embarkation/Debarkation Activities (12-7-8021)	
Deploy to Theater of Operations (12-7-3402)	
Prepare Unit to Move (63-2-1002.12-1002)	
Perform Advance/Quartering Party Activities (63-2-1008.12-1008)	
Conduct Tactical Road March (07-2-1123.12-1123)	5-38
Prepare Personnel for Redeployment (12-7-8014)	5-41
Perform Redeployment Supply Activities (63-2-8016.12-8016)	5-43
Perform Redeployment Maintenance (63-2-8017.12-8017)	5-46
Redeploy from a Theater of Operations (12-7-3615)	5-49
Perform Home Station Activities for Redeployment (63-2-8022.12-8022)	5-52
Conduct Demobilization Activities (63-2-8024.12-8024)	5-54
Protect the Force	
Defend March Elements (12-7-4028)	
Cross a Chemically Contaminated Area (03-3-C226.12-C226)	5-60

Cross a Radiologically Contaminated Area (03-3-C208.12-C208)	_
Take Active Air Defense Measures Against Hostile Aerial Platforms (44-1-C221.12-C221)	1
Establish Unit Defense (12-7-4030)	7
Defend Unit Area (07-3-4130.12-4130)	)
Employ OPSEC Measures (12-7-1016)5-74	1
React to Terrorist Operations (12-7-1000)	7
Prepare for Chemical Biological Attack (12-7-1200)	)
Respond to a Chemical Attack (03-3-C203.12-C203)5-83	3
Respond to a Biological Attack (03-4-0019.12-0019)	3
Prepare for a Nuclear Attack (03-3-C206.12-C206)	9
Respond to the Initial Effects of a Nuclear Attack (03-3-C223.12-C223)	1
Respond to the Residual Effects of a Nuclear Attack (03-3-C222.12-C222)	3
Perform Area Damage Control (12-7-4060)	5
Conduct Operational Decontamination (03-3-C224.12-C224)	7
Conduct Hasty Displacement (12-7-4032)	

# Perform CSS and Sustainment

	Establish Support Site (12-7-4000)	5-103
	Provide Human Resources Technical Support to Supported and Subordinate Units (12-6-	
	3712)	5-106
	Establish the Corps Personnel Operations Center (12-6-3715)	
	Manage Corps Personnel Database (12-6-3710)	
	Manage Corps Personnel Strength/Separations/Casualties (12-6-3711)	
	Provide Corps Line of Duty, Awards and Promotion Systems Support (12-6-3713)	
	Maintain Unit Strength (12-6-3201)	5-117
	Conduct Logistics Operations (63-1-9025.12-9025)	5-119
	Provide Unit Supply Support (10-2-R320.12-R320)	
	Perform Operator-Level Maintenance Operations (43-2-R002.12-R002)	
	Operate a Single-Channel Voice Radio Net (11-2-C302.12-C302)	
	Report Casualties (12-6-3403)	5-132
	Treat Casualties (08-2-0003.12-0003)	
	Transport Casualties (08-2-C316.12-C316)	
	Perform Unit Graves Registration (GRREG) Operations (10-2-C318.12-C318)	
	Process Enemy Prisoners of War (19-3-3106.12-3106)	
	Process Captured Documents and Equipment (19-2-C701.12-C701)	5-145
Exe	ercise Command and Control	
	Maintain Troop Morale and Combat Capability (12-7-3338)	5-147
	Perform Risk Management Procedures (12-7-4033)	
	Plan Unit Operations (12-7-4050)	
	Plan Unit Move (63-2-1001.12-1001)	

Figure 5-1. List of T&EOs

## ELEMENTS: PERSONNEL GROUP COMMAND SECTION S2/S3 SECTION

**TASK:** Provide Intelligence Support (34-1-2015.12-2015) (FM 34-80) (FM 3-0) (FM 34-1) (FM 4-0) **ITERATION:** 1 2 5 (Circle) 3 4 COMMANDER/LEADER ASSESSMENT: Т Ρ U (Circle)

**CONDITIONS:** Unit support operations have commenced. The command post has been established. Intelligence information on the tactical situation is disseminated from the higher headquarters, G2/3 section and the supporting rear operations element. Intelligence information is required by command, staff, and subordinate elements for current operations and planning. This task should not be trained in MOPP4.

**TASK STANDARDS:** Intelligence was disseminated to appropriate agencies and elements IAW tactical standing operating procedure (TSOP) and operations order (OPORD).

TASK STEPS AND PERFORMANCE MEASURES	GO	NO-GO
<ul> <li>* 1. S2/3 formulates information requirements. (301-336-1050, 301-336-3051, 301-336-3200, 301-336-3201, 301-336-4101)</li> <li>a. Identifies current information requirements.</li> <li>b. Lists priority intelligence requirements.</li> <li>c. Lists current intelligence holdings' shortcomings.</li> </ul>		
<ol> <li>S2/3 section assembles required intelligence information. (301-336-1450, 301- 336-2005, 301-336-2007, 301-336-3003, 301-336-3005, 301-336-3006)         <ul> <li>Prepares information collection plan.</li> <li>Submits request for additional support to higher headquarters G2/3 and supporting rear operations element.</li> <li>Revises collection plan to reflect current needs.</li> </ul> </li> </ol>		
<ul> <li>3. S2/3 section disseminates intelligence. (301-336-3007, 301-336-3106) <ul> <li>a. Verifies reports for pertinency, reliability, and accuracy.</li> <li>b. Records intelligence information in journal.</li> <li>c. Identifies significant effects of weather.</li> <li>d. Records pertinent weather data.</li> <li>e. Annotates situation map with current friendly and enemy locations.</li> <li>f. Prepares intelligence summary (INTSUM).</li> <li>g. Disseminates INTSUM to appropriate agencies and elements.</li> </ul> </li> </ul>		
<ul> <li>4. S2/3 section maintains classified information. (03-3711.13-0001) <ul> <li>a. Stores classified information IAW current operations security (OPSEC) instructions, TSOP, and applicable security regulations.</li> <li>b. Marks all classified information IAW TSOP and applicable security regulations.</li> <li>c. Controls access to classified information.</li> <li>d. Enforces information security measures.</li> <li>e. Maintains emergency destruction instructions IAW applicable regulations and TSOP.</li> </ul> </li> </ul>		
5. S2/3 section plans enemy prisoners of war (EPW) handling. (03-3711.13-0001)		

TASK STEPS AND PERFORMANCE MEASURES	GO	NO-GO
<ul> <li>a. Establishes locations of holding areas with supporting military police (MP) element and higher headquarters G2/3.</li> <li>b. Monitors EPW handling operations to ensure compliance with the TSOP and OPORD.</li> </ul>		

TASK PERFORMANCE / EVALUATION SUMMARY BLOCK							
ITERATION	1	2	3	4	5		TOTAL
TOTAL TASK STEPS EVALUATED							
TOTAL TASK STEPS "GO"							
TRAINING STATUS "GO"/"NO- GO"							

# SUPPORTING INDIVIDUAL TASKS

Task Number	Task Title	References
03-3711.13-0001	Process Captured Material	STP 21-II-MQS
301-336-1050	Maintain Intelligence Journal and Journal Files	STP 34-96B14-SM-TG
301-336-1450	Maintain Classified Documents Register	STP 34-96B14-SM-TG
301-336-2005	Determine Intelligence Requirements for Enemy Capabilities	STP 34-96B14-SM-TG
301-336-2007	Determine Specific Informational Requirements for Indicators	STP 34-96B14-SM-TG
301-336-3003	Select Intelligence Collection Agencies/Resources	STP 34-96B14-SM-TG
301-336-3005	Prepare Intelligence Collection Plan	STP 34-96B14-SM-TG
301-336-3006	Recommend PIR/IR	STP 34-96B14-SM-TG
301-336-3007	Prepare and Maintain a List of US/HN Sources and Agencies Available to Support the Collection Effort	STP 34-96B14-SM-TG
301-336-3051	Supervise Preparation/Maintenance of Situation Map by Subordinate Personnel	STP 34-96B14-SM-TG
301-336-3106	Disseminate Intelligence Reports and Summaries	STP 34-96B14-SM-TG
301-336-3200	Supervise Destruction of Classified Documents/Materials	STP 34-96B14-SM-TG
301-336-3201	Supervise Receipt/Transfer/Storage of Classified Materials	STP 34-96B14-SM-TG
301-336-4101	Supervise Unit Collection Effort	STP 34-96B14-SM-TG

## SUPPORTING COLLECTIVE TASKS: NONE

#### ELEMENTS: PERSONNEL GROUP COMMAND SECTION HHD

 TASK:
 Perform Recall Activities
 (12-7-8001)

 (FM 100-17)
 (DA PAM 360-525)

ITERATION:	1	2	3	4	5	(Circle)
COMMANDER/LEADER ASSES	SMENT:		Т	Ρ	U	(Circle)

**CONDITIONS:** The unit is at a normal state of readiness and receives an order to recall all personnel in preparation for mobilization (RC) and deployment. Unit leaders have notified the commander. The unit movement, recall, and security plans, access rosters, and current maps are available. The unit commander has been briefed on status of deployment. Alert notification activities are performed day or night, under all environmental conditions. This task should not be trained in MOPP4.

**TASK STANDARDS:** Unit personnel were recalled in accordance with the recall plan. All personnel were present or accounted for and briefings were conducted for unit personnel and deployment teams IAW movement plan. Security was established IAW security plan.

TASK STEPS AND PERFORMANCE MEASURES	GO	NO-GO
<ul> <li>* 1. Commander activates the recall program.</li> <li>a. Confirms alert notification.</li> <li>b. Directs leaders to implement the recall plan.</li> <li>c. Directs personnel accounting in accordance with SOP and alert plan.</li> <li>d. Coordinates with higher headquarters for guidance concerning deployment requirements.</li> <li>e. Briefs unit leaders on deployment and mission requirements.</li> <li>f. Briefs higher headquarters commander and staff on status of deployment alert activities.</li> </ul>		
<ul> <li>* 2. The NCOIC and designated leaders supervise alert notification activities. (03-3711.12-0001, 158-300-0030A, 805C-PAD-1245)</li> <li>a. Direct unit movement officer/noncommissioned officer (UMO/NCO) to update movement plan, deployment SOP, and marshaling area (MA) plans, as required.</li> <li>b. Assign additional and/or replacement personnel to deployment teams, as required.</li> <li>c. Monitor security of unit area for compliance with security plan.</li> <li>d. Monitor recall of unit personnel to ensure recall time standards are met and personnel accountability is accomplished IAW recall plan.</li> <li>e. Submit reports to higher HQ IAW recall, security and movement plans, and deployment operations order (OPORD).</li> <li>f. Provide family members with information on deployment, as permitted.</li> </ul>		
<ul> <li>* 3. The NCOIC and designated leaders perform recall personnel accountability functions. (071-328-5301, 158-300-0030A, 805C-PAD-2461) <ul> <li>a. Initiate recall procedures IAW recall plan.</li> <li>b. Set up central check-in IAW recall plan.</li> <li>c. Check personnel as they arrive to ensure only personnel listed on current access rosters enter the unit area.</li> <li>d. Annotate recall roster to indicate personnel are present for duty as they arrive.</li> <li>e. Compute percent present for duty, IAW recall plan.</li> <li>f. Brief commander on present-for-duty status as recall progresses.</li> </ul> </li> </ul>		

TASK STEPS AND PERFORMANCE MEASURES	GO	NO-GO
<ul> <li>g. Abolish control check-in point when 100 percent of unit personnel are present or accounted for.</li> </ul>		
<ul> <li>* 4. Commander coordinates assembly of deployment teams. (158-300-0030A, 805C-PAD-2461) <ul> <li>a. Identifies unit deployment team requirements by reviewing movement plan.</li> <li>b. Confirms deployment team personnel are available.</li> <li>c. Directs assignment of additional and/or replacement deployment team members, as required.</li> <li>d. Briefs deployment teams on their duties and responsibilities IAW the movement plan.</li> </ul></li></ul>		
<ul> <li>* 5. Section chiefs and unit leaders supervise alert activities. (03-3711.12-0001, 071-328-5301, 158-300-0030A) <ul> <li>a. Monitor arrival of personnel to ensure all personnel are accounted for.</li> <li>b. Inspect personnel as they arrive to ensure all have required clothing and personal gear.</li> <li>c. Inspect alert bags to ensure all personal gear is present and serviceable.</li> <li>d. Supervise establishment of security of assigned area IAW security plan.</li> <li>e. Brief personnel on deployment.</li> </ul> </li> </ul>		
<ul> <li>6. Unit personnel conduct alert activities. (03-3711.12-0001, 071-328-5301, 805C-PAD-1245) <ul> <li>a. Relay alert notification, as required.</li> <li>b. Report for duty IAW recall plan.</li> <li>c. Repair or replace personal gear, as required.</li> <li>d. Perform security functions, as required.</li> <li>e. Provide dependents with information on deployment, as permitted.</li> </ul> </li> </ul>		

TASK PERFORMANCE / EVALUATION SUMMARY BLOCK							
ITERATION	1	2	3	4	5		TOTAL
TOTAL TASK STEPS EVALUATED							
TOTAL TASK STEPS "GO"							
TRAINING STATUS "GO"/"NO- GO"							

## SUPPORTING INDIVIDUAL TASKS

Task Number	Task Title	References
03-3711.12-0001	Implement Operations Security	STP 21-II-MQS
071-328-5301	Inspect Personnel/Equipment	STP 21-24-SMCT
158-300-0030A	Brief to Inform, Persuade, or Direct	STP 21-II-MQS
805C-PAD-1245	Support Unit and Family Readiness Through the Army Family Team Building Program	STP 21-1-SMCT
805C-PAD-2461	Maintain Accountability of Personnel	STP 21-24-SMCT

# SUPPORTING COLLECTIVE TASKS: NONE

ELEMENTS: COMMAND SECTION HHD S1 SECTION S2/S3 SECTION S4 SECTION PERSONNEL GROUP

TASK:	Move to Mobilization Station ( <u>FM 100-17</u> ) (FM 21-75) (FM 55-30)	(12-7-3612) (AR 600-55) (FM 3-25.26) (FM 7-10)			``	l 21-60 l 55-15	,	
	ITERATION:	1		2	3	4	5	(Circle)
	COMMANDER/I	LEADER ASSESSMEN	IT:		Т	Р	U	(Circle)

**CONDITIONS:** Directions have been received to convoy by road to the mobilization station. Personnel are assembled at the home station. Advance party is at the mobilization station. All transportation assets required to conduct movement are present and have been loaded with supplies and equipment. There is a designated route of movement. Maps and overlays with checkpoints, release points, and critical points are available. The convoy may go through urban areas, travel during daylight and darkness, and conduct halts during movement. There is an approved request for enroute convoy support requirements, such as police escorts and other traffic control aspects. During the move, the unit may encounter terrorist operations and hostile attempts to gain information about friendly forces. This task should not be trained in MOPP4.

**TASK STANDARDS:** All designated personnel and equipment departed home station at the designated time, implemented all security/counter-terrorist measures, followed the prescribed route, and arrived safely at the mobilization station in accordance with the movement order and applicable directives, policies, and procedures.

TASK STEPS AND PERFORMANCE MEASURES	GO	NO-GO
<ul> <li>* 1. Commander issues a warning order to subordinate leaders/serial commanders. (01-0300.00-0001, 03-7151.01-0100) <ul> <li>a. Issues planning guidance and concept of movement.</li> <li>b. Directs personnel to finalize detailed movement plans and orders.</li> <li>c. Verifies understanding of order and guidance by having leaders brief back key portions of the order.</li> </ul> </li> </ul>		
<ul> <li>* 2. Leaders prepare for movement. (01-0300.00-0001, 01-9003.00-0010, 03-7151.01-0100, 04-3303.02-0039)</li> <li>a. Receive serial commander's briefing of commander's guidance.</li> <li>b. Account for all personnel and equipment.</li> <li>c. Initiate final inspections of personnel, equipment and loads.</li> <li>d. Review standing operating procedure (SOP) for movement and safety procedures.</li> <li>e. Report preparation status to the command group and staff.</li> </ul>		
<ul> <li>* 3. Commander issues movement order. (03-7151.00-0002, 03-7151.01-0100)</li> <li>a. Approves movement plans.</li> <li>b. Issues movement order to unit leaders/serial commanders.</li> <li>c. Resolves movement problems.</li> </ul>		
* 4. Leaders and serial commanders issue movement order. (01-0300.00-0001, 01- 7200.75-0100, 03-7151.00-0002, 03-7151.01-0100, 04-3303.02-0039, 071-326- 0515)		

TASK STEPS AND PERFORMANCE MEASURES	GO	NO-GO
<ul> <li>a. Establish time schedule and designate load up time.</li> <li>b. Brief unit and supporting transportation personnel on route, start point (SP), release point (RP), rest stops, critical points, other control measures and movement procedures.</li> <li>c. Issue maps, overlays and movement materials.</li> <li>d. Provide road, weather, visibility and safety information.</li> <li>e. Address contingencies for accidents, mechanical failures and other unanticipated actions.</li> </ul>		
<ul> <li>5. Unit conducts road movement. (01-7200.75-0100, 01-9003.00-0010, 03-7151.00-0002, 03-7151.01-0100) <ul> <li>a. Crosses start point at the designated time.</li> <li>b. Maintains route, vehicle intervals and rate of march specified in the order or unit SOP.</li> <li>c. Complies with convoy commander guidance provided via radio, visual signals and other techniques.</li> <li>d. Halts at designated intervals to rest drivers, inspect loads and vehicles, eat and perform personal hygiene.</li> <li>e. Maintains appropriate level of convoy security.</li> <li>f. Provides enroute status reports to convoy control agencies, the mobilization station, and higher headquarters.</li> </ul> </li> </ul>		
<ul> <li>6. Personnel arrive at mobilization station.</li> <li>a. Occupy designated unit area.</li> <li>b. Link up with advance party.</li> <li>c. Account for all personnel, equipment and supplies.</li> <li>d. Establish local security.</li> <li>e. Report arrival to higher headquarters and the mobilization station commander.</li> </ul>		

TASK PERFORMANCE / EVALUATION SUMMARY BLOCK						
ITERATION	1	2	3	4	5	TOTAL
TOTAL TASK STEPS EVALUATED						
TOTAL TASK STEPS "GO"						
TRAINING STATUS "GO"/"NO-GO"						

# SUPPORTING INDIVIDUAL TASKS

Task Number	Task Title	References
01-0300.00-0001	Conduct Briefings	STP 21-II-MQS
01-7200.75-0100	Conduct Convoy Operations	STP 21-II-MQS
01-9003.00-0010	Develop Leader Safety Awareness	STP 21-II-MQS
03-7151.00-0002	Supervise Unit Movement Operations	STP 21-II-MQS
03-7151.01-0100	Prepare/Execute Unit Movement Plans	STP 21-II-MQS
04-3303.02-0039	Plan and Execute a Route	STP 21-II-MQS
071-326-0515	Select a Movement Route Using a Map	STP 21-24-SMCT

# SUPPORTING COLLECTIVE TASKS: NONE

ELEMENTS: PERSONNEL GROUP COMMAND SECTION HHD S1 SECTION S2/S3 SECTION S4 SECTION

TASK:	Conduct Mobilization Activities ( <u>FM 100-17</u> ) (AR 600-8-101) (DA PAM 600-72)	(12-7-3510) (AR 350-1) (AR 690-11) (FM 21-75)			``	350-4 A PAM	1) 360-525)	
	ITERATION:	1	l	2	3	4	5	(Circle)
	COMMANDER/LE	ADER ASSESSMEN	IT:		Т	Р	U	(Circle)

**CONDITIONS:** Unit is at mobilization station. All assigned personnel and equipment are present. All required publications, (standing operating procedures (SOP), regulations, field manuals, etc.) are available. Mobilization station support facilities, equipment, personnel and other resources are prepared and available for unit use. This task should not be trained in MOPP4.

**TASK STANDARDS:** Unit was certified for deployment by mobilization station commander in accordance with the time specified in the time-phased force deployment data (TPFDD).

TASK STEPS AND PERFORMANCE MEASURES	GO	NO-GO
<ul> <li>* 1. Leaders conduct mobilization station operations. (03-5101.00-0015, 04-8951.00-0892, 805C-42A-3406, 805C-42A-3488, 805C-42A-4031, 805C-PAD-1245, 805C-PAD-2461, 805C-PAD-4597)</li> <li>a. Maintain liaison with the mobilization station commander, staff, and other designated support agencies.</li> <li>b. Coordinate mobilization station postal, legal, medical, morale/welfare/recreation (MWR), religious, financial, and other support for unit personnel.</li> <li>c. Coordinate external support for unit training and personnel and equipment processing.</li> <li>d. Prepare a unit master schedule of training, personnel and equipment processing, and other major activities.</li> <li>e. Maintain status information on mobilization station processing.</li> <li>f. Conduct public affairs program.</li> <li>g. Provide unit status information to the mobilization station commander, staff,</li> </ul>		
<ul> <li>parent active component (AC) unit, and state/reserve component elements.</li> <li>* 2. Leaders process personnel. (805C-42A-1253, 805C-42A-1265, 805C-42A-3473, 805C-42A-4014) <ul> <li>a. Provide personnel billeting, mess, and other mobilization station living accommodations.</li> <li>b. Cross-level personnel.</li> <li>c. Process filler and replacement personnel.</li> <li>d. Maintain personnel accountability and processing status.</li> <li>e. Conduct troop information programs.</li> <li>f. Render periodic personnel status reports.</li> </ul> </li> <li>3. Supply personnel process equipment and supplies for movement. (03-5101.00-0015, 101-521-1151, 101-521-1154, 805C-PAD-4359) <ul> <li>a. Cross-level equipment and supplies.</li> </ul> </li> </ul>		

TASK STEPS AND PERFORMANCE MEASURES	GO	NO-GO
<ul> <li>b. Process equipment and supplies issued to fill shortages and replace unserviceable equipment.</li> </ul>		
c. Oversee marking of items in accordance with transportation regulations.		
d. Stage/position equipment and supplies for loading.		
e. Load items.		
f. Verify loaded vehicles weight and balance.		
g. Render periodic equipment status reports.		
* 4. Commander obtains deployability certification. (805C-42A-3488, 805C-42A-		
3495, 805C-42A-4011, 805C-42A-4026, 805C-42A-4033)		
a. Verifies that unit meets all deployment criteria.		
b. Presents unit status and other information to the mobilization station		
commander.		

TASK PERFORMANCE / EVALUATION SUMMARY BLOCK						
ITERATION	1	2	3	4	5	TOTAL
TOTAL TASK STEPS EVALUATED						
TOTAL TASK STEPS "GO"						
TRAINING STATUS "GO"/"NO-GO"						

# SUPPORTING INDIVIDUAL TASKS

Task Number	Task Title	References
03-5101.00-0015	Determine Field Service Support Requirements	STP 10-92Y24-SM-TG
04-8951.00-0892	Conduct an After-Action Review	STP 21-I-MQS
101-521-1151	Order Supplies and Equipment	STP 10-92Y1-SM
101-521-1154	Receive Supplies and Equipment	STP 10-92Y1-SM
805C-42A-1265	Maintain Emergency Notification Data	STP 12-42A12-SM
805C-42A-3406	Review the Unit Manning Report (UMR) to Ensure Proper Utilization	STP 12-42A35-SM-TG
805C-42A-3473	Review Emergency Notification Data	STP 12-42A35-SM-TG
805C-42A-3488	Review Personnel Asset Inventory (PAI)	STP 12-42A35-SM-TG
805C-42A-3495	Review Wartime Strength Accounting/Reporting	STP 12-42A35-SM-TG
805C-42A-4011	Review the Personnel Organization Structure	STP 12-42A35-SM-TG
805C-42A-4014	Supervise Reassignment Processing	STP 12-42A35-SM-TG
805C-42A-4026	Review Personnel Readiness Data from the Unit Status Report (USR)	STP 12-42A35-SM-TG
805C-42A-4031	Conduct Soldier Readiness Plan	STP 12-42A35-SM-TG
805C-42A-4033	Review Mobilization Procedures	STP 12-42A35-SM-TG
805C-PAD-1245	Support Unit and Family Readiness Through the Army Family Team Building Program	STP 21-1-SMCT
805C-PAD-2461	Maintain Accountability of Personnel	STP 21-24-SMCT
805C-PAD-4359	Manage Soldier's Deployment Requirements	STP 12-71L35-SM-TG
805C-PAD-4597	Integrate Newly Assigned Soldiers	STP 21-24-SMCT

## SUPPORTING COLLECTIVE TASKS: NONE

ELEMENTS: PERSONNEL GROUP COMMAND SECTION HHD S1 SECTION S2/S3 SECTION S4 SECTION

TASK:         Prepare Personnel for Deployment (12-7-0601)           (AR 220-10)         (AR 55-162)           (DA PAM 360-525)         (DA PAM 608-47)           (FM 4-01.011)         (FM 55-30)			· ·	AR 608- DOD RE	-18) EG 4500.9-F	२)
ITERATION:	1 R/LEADER ASSESSMENT:	-	З Т	4 P	5	(Circle) (Circle)

**CONDITIONS:** The unit is tasked to deploy to a theater of operations and directed to process personnel for oversea movement. Transportation to move the unit to personnel processing facilities is available. Deployment standing operating procedures (SOP), movement and family assistance plans, and unit deployment operations order (OPORD) are available. This task should not be trained in MOPP4.

**TASK STANDARDS:** Unit personnel were administratively prepared for oversea movement in the time specified in the OPORD.

TASK STEPS AND PERFORMANCE MEASURES	GO	NO-GO
<ul> <li>* 1. Commander directs initiation of deployment preparation. (805C-PAD-4359) <ul> <li>a. Directs publication of a unit soldier readiness processing (SRP) schedule.</li> <li>b. Provides SRP schedule to unit personnel.</li> <li>c. Provides list of nondeployable personnel to higher HQ.</li> <li>d. Directs personnel to complete SRP activities.</li> <li>e. Directs personnel to secure privately owned vehicles (POV) and personal property IAW the movement plan.</li> <li>f. Prepares information briefing for dependents.</li> <li>g. Coordinates with higher HQ to close out unit fund accounts.</li> <li>h. Briefs higher HQ on status of SRP activities.</li> </ul> </li> </ul>		
<ul> <li>2. Designated personnel plan SRP activities. (01-0300.00-0001, 805C-PAD-4359) <ul> <li>a. Review unit SRP plan or SOP.</li> <li>b. Develop support requirements.</li> <li>c. Coordinate plan with supporting and supported units.</li> <li>d. Establish processing requirements.</li> <li>e. Prepare and publish letter of instruction (LOI).</li> <li>f. Establish SRP site.</li> <li>g. Brief the commander.</li> </ul> </li> </ul>		
<ul> <li>3. Unit personnel coordinate installation and personal staff support (staff judge advocate (SJA), chaplain, finance, medical, dental, public affairs office (PAO), and provost marshal (PM)). (01-0300.00-0001) <ul> <li>a. Schedule financial service support for soldiers and their families.</li> <li>b. Brief deploying personnel and their spouses.</li> <li>c. Brief commander and staff on status of SRP processing.</li> </ul> </li> </ul>		
<ul> <li>4. Designated personnel assist in briefing of family members. (01-0300.00-0001, 805C-PAD-1245)</li> <li>a. Establish briefing site and schedules.</li> <li>b. Implement security precautions.</li> </ul>		

<ul> <li>c. Provide names of contacts for the deploying unit.</li> <li>d. Issue a chain of concern letter for each family member of deploying soldier with names to contact if problems arise.</li> <li>e. Ensure that addresses and current phone numbers of family members are recorded on the letter.</li> <li>5. Unit personnel perform personnel replacement functions. (805C-42A-0032, 805C-42A-0400, 805C-42A-1206, 805C-42A-1209, 805C-42A-1238, 805C-42A-1241, 805C-42A-1253, 805C-42A-3495, 805C-42A-4014, 805C-42A-4026)</li> </ul>	
<ul> <li>with names to contact if problems arise.</li> <li>e. Ensure that addresses and current phone numbers of family members are recorded on the letter.</li> <li>5. Unit personnel perform personnel replacement functions. (805C-42A-0032, 805C-42A-0400, 805C-42A-1206, 805C-42A-1209, 805C-42A-1238, 805C-42A-</li> </ul>	
<ul> <li>e. Ensure that addresses and current phone numbers of family members are recorded on the letter.</li> <li>5. Unit personnel perform personnel replacement functions. (805C-42A-0032, 805C-42A-0400, 805C-42A-1206, 805C-42A-1209, 805C-42A-1238, 805C-42A-</li> </ul>	
recorded on the letter. 5. Unit personnel perform personnel replacement functions. (805C-42A-0032, 805C-42A-0400, 805C-42A-1206, 805C-42A-1209, 805C-42A-1238, 805C-42A-	
805C-42A-0400, 805C-42A-1206, 805C-42A-1209, 805C-42A-1238, 805C-42A-	
805C-42A-0400, 805C-42A-1206, 805C-42A-1209, 805C-42A-1238, 805C-42A-	
,	
a. Identify nondeployable personnel by reviewing the Unit Status Report	
(USR) and SRP results. b. Coordinate with higher HQ personnel section for replacement personnel.	
c. Recommend assignment of replacement personnel to commander.	
d. Assign replacement personnel IAW commander's instructions.	
6. Designated personnel process soldiers and equipment for deployment. (805C-	
42A-1206, 805C-42A-1223, 805C-42A-1253, 805C-42A-1257, 805C-42A-1265,	
805C-42A-1284, 805C-42A-1291, 805C-42A-1299, 805C-42A-3431, 805C-42A-	
3495, 805C-42A-4024, 805C-42A-4031, 805C-42A-4032, 805C-42A-4033, 805C-42A-4041, 805C-PAD-4359)	
a. Issue a locally developed control card and SRP packet to each soldier.	
b. Prepare DA Form 4187 suspending basic allowance for subsistence (BAS)	
for the commander's signature, as applicable.	
<ul><li>c. Prepare finance forms for soldiers needing pay changes.</li><li>d. Ensure update of Personnel Qualification Records (DA Forms 2A and 2-1).</li></ul>	
e. Ensure update of DD Form 93, Record of Emergency Data, and VA Form	
29-8286, Servicemen's Group Life Insurance Election.	
f. Ensure ID cards or tags are replaced (if required).	
<ul> <li>g. Ensure fingerprint cards are completed (if required).</li> <li>h. Ensure privately owned vehicles (POVs) are secured by provost marshal.</li> </ul>	
i. Arrange for storage of personal property IAW applicable regulations,	
technical manuals, and local SOPs.	
j. Ensure legal assistance is available for wills, powers of attorney, etc.	
k. Review training records to verify weapons qualification and DA Forms 348, Equipment Operator's Qualification Record, and SF 46, US Government	
Motor Vehicle Operator's Identification Card.	
I. Verify individual security clearances and citizenship.	
m. Inspect individual clothing and equipment for missing items.	
n. Arrange for issuing required clothing and equipment items.	
<ul> <li>o. Prepare DA Forms 3955, Mail and Directory Card.</li> <li>p. Review all flagging actions or DA Form 268, Report for Suspension of</li> </ul>	
Favorable Personnel Actions.	
q. Ensure medical records and immunizations are updated.	
r. Coordinate with supporting medical activity for DNA collection and HIV	
testing for deploying personnel. s. Annotate unit personnel roster with names of those personnel completing	
SRP.	
t. Collect SRP packets.	
u. Inspect all SRP packets to ensure that all stations were completed.	
<ul> <li>v. Prepare manifest.</li> <li>w. Request replacements for personnel shortages to achieve directed</li> </ul>	
deployable unit strength level.	

TASK PERFORMANCE / EVALUATION SUMMARY BLOCK							
ITERATION	1	2	3	4	5		TOTAL
TOTAL TASK STEPS EVALUATED							
TOTAL TASK STEPS "GO"							
TRAINING STATUS "GO"/"NO- GO"							

## SUPPORTING INDIVIDUAL TASKS

Task Number	Task Title	References
01-0300.00-0001	Conduct Briefings	STP 21-II-MQS
805C-42A-0032	Direct Personnel and Administrative Soldier Readiness Processing (SRP) Activities	STP 12-42B-OFS
805C-42A-0400	Manage Separations, Discharges and Eliminations	STP 12-42B-OFS
805C-42A-1206	Recommend Assignment of Soldier, Using Wartime Strength Reports	STP 12-42A12-SM
805C-42A-1209	Process Enlisted Distribution Assignments	STP 12-42A12-SM
805C-42A-1223	Interpret the Enlisted Record Brief (ERB)	STP 12-42A12-SM
805C-42A-1238	Process Board Proceedings	STP 12-42A12-SM
805C-42A-1241	Process Recommendation for Enlisted Transfer/Discharge from the Active Army	STP 12-42A12-SM
805C-42A-1257	Process Wartime Strength Accounting Reports	STP 12-42A12-SM
805C-42A-1265	Maintain Emergency Notification Data	STP 12-42A12-SM
805C-42A-1284	Prepare Suspension of Favorable Personnel Actions (SFPA)	STP 12-42A12-SM
805C-42A-1291	Prepare Request for Soldier Applications	STP 12-42A12-SM
805C-42A-1299	Process PERSTEMPO	STP 12-42A12-SM
		STP 12-42B-OFS
805C-42A-3431	Review Maintenance of the Officer Record Brief (ORB)	STP 12-42A35-SM-TG
805C-42A-3495	Review Wartime Strength Accounting/Reporting	STP 12-42A35-SM-TG
805C-42A-4014	Supervise Reassignment Processing	STP 12-42A35-SM-TG
805C-42A-4024	Monitor Finance Actions	STP 12-42A35-SM-TG
		STP 12-42B-OFS
805C-42A-4026	Review Personnel Readiness Data from the Unit Status Report (USR)	STP 12-42A35-SM-TG
805C-42A-4031	Conduct Soldier Readiness Plan	STP 12-42A35-SM-TG
805C-42A-4032	Monitor Manifesting Procedures	STP 12-42A35-SM-TG
805C-42A-4033	Review Mobilization Procedures	STP 12-42A35-SM-TG
805C-42A-4041	Prepare Personnel Estimates	STP 12-42A35-SM-TG
805C-PAD-1245	Support Unit and Family Readiness Through the Army Family Team Building (AFTB)	STP 21-1-SMCT
0050 DAD 4250	Program Managa Saldiar'a Daployment Baguiromenta	
805C-PAD-4359	Manage Soldier's Deployment Requirements	STP 12-71L35-SM-TG

## SUPPORTING COLLECTIVE TASKS: NONE

ELEMENTS: PERSONNEL GROUP COMMAND SECTION HHD S4 SECTION

 TASK:
 Perform Predeployment Supply Activities
 (63-2-8004.12-8004)

 (AR 700-84)
 (AR 220-10)
 (FM 100-17)

/		,	,			`		,	
ITI	ERATION:			1	2	3	4	5	(Circle)
co	OMMANDER/LE	ADER AS	SESSME	NT:		т	Ρ	U	(Circle)

**CONDITIONS:** The unit is preparing for deployment to an overseas site. Basic loads of ammunition, rations, and repair parts are available. The unit movement plan, tactical standing operating procedure (TSOP), and higher headquarters deployment operations order (OPORD) are available. Predeployment supply activities are performed day or night under all environmental conditions. This task should not be trained in MOPP4.

**TASK STANDARDS:** Predeployment supply activities were accomplished IAW the movement plan, TSOP, and commander's guidance.

TASK STEPS AND PERFORMANCE MEASURES	GO	NO-GO
<ul> <li>* 1. Commander directs predeployment supply activities. (03-5101.00-0001, 03-5101.00-0281, 101-522-5530, 101-92Y-0001, 101-92Y-0003, 101-92Y-0006) <ul> <li>a. Identifies float and/or replacement equipment and additional supply requirements based on the deployment OPORD, METT-TC, and coordination with the supply section.</li> <li>b. Coordinates with supporting supply activity for issue of additional supplies, as required.</li> <li>c. Directs supply personnel to draw needed float and/or replacement equipment.</li> <li>d. Directs unit leaders to provide supply and equipment requests to supply specialist.</li> <li>e. Directs supply specialist to request required supplies and equipment.</li> <li>f. Briefs higher HQ commander and the supporting supply activity on supply status, as required.</li> </ul> </li> </ul>		
<ul> <li>2. Supply personnel perform predeployment supply activities. (03-5101.00-0284, 101-92Y-0006) <ul> <li>a. Identify shortages of supplies and equipment by conducting inventories and inspections.</li> <li>b. Submit requests for supplies and equipment to supporting supply activity IAW TSOP, as required.</li> <li>c. Issue individual basic loads, as required.</li> </ul> </li> </ul>		
<ul> <li>3. Leaders and supply personnel provide supply support. (03-5101.00-0001, 03-5101.00-0284, 101-522-5530) <ul> <li>a. Submit requests for issue of personal clothing and equipment IAW AR 700-84.</li> <li>b. Submit request for basic loads, required supplies, and equipment IAW movement plan and TSOP.</li> <li>c. Draw basic loads.</li> <li>d. Resolve outstanding requisitions.</li> <li>e. Coordinate with commander for transportation and materials handling equipment (MHE) support to pick-up, issue, and/or pack deployment supplies, if necessary.</li> </ul> </li> </ul>		

TASK STEPS AND PERFORMANCE MEASURES	GO	NO-GO
<ul> <li>f. Inspect float and/or replacement equipment for serviceability.</li> <li>g. Sign for float and/or replacement equipment.</li> <li>h. Issue supplies and equipment IAW TSOP, as required.</li> <li>i. Secure unissued supplies and equipment IAW TSOP.</li> <li>j. Turn-in equipment, supplies, and hazardous material to appropriate facility, as required.</li> <li>k. Brief commander on deployment supply status.</li> </ul>		

TASK PERFORMANCE / EVALUATION SUMMARY BLOCK							
ITERATION	1	2	3	4	5		TOTAL
TOTAL TASK STEPS EVALUATED							
TOTAL TASK STEPS "GO"							
TRAINING STATUS "GO"/"NO- GO"							

## SUPPORTING INDIVIDUAL TASKS

Task Number	Task Title	References
03-5101.00-0001	Supervise Preparation and Maintenance of Unit Supply Records	STP 10-92Y24-SM-TG
03-5101.00-0281	Direct the Preparation and Maintenance of Unit Supply Records	STP 10-92Y24-SM-TG
03-5101.00-0284 101-522-5530	Inspect Unit Supply Records Evaluate Supply Performance Indicators	STP 21-II-MQS STP 10-92A35-SM-TG

# SUPPORTING COLLECTIVE TASKS: NONE

ELEMENTS: PERSONNEL GROUP COMMAND SECTION HHD S1 SECTION S2/S3 SECTION S4 SECTION

TASK: Perform Predeployment N	laintenance (63-2-8005.12-	8005)				
( <u>DA PAM 738-750</u> )	(AR 220-1)		•	AR 700-	,	
(AR 750-1)	(DA PAM 750-35)		(F	FM 100	-17)	
(FM 4-30.3)	(FM 55-12)					
ITERATION:	1	2	3	4	5	(Circle)
COMMANDE	R/LEADER ASSESSMENT:		Т	Р	U	(Circle)

**CONDITIONS:** The unit is preparing for deployment to an overseas site. Sufficient time exists for the unit to conduct predeployment maintenance activities. Required tools, equipment, and personnel are available. Maintenance support teams (MST) are available in the unit maintenance area. The movement plan, maintenance standing operating procedure (SOP), and higher headquarter deployment operations order (OPORD) are available. Predeployment maintenance is performed day or night under all environmental conditions. This task should not be trained in MOPP4.

**TASK STANDARDS:** Predeployment maintenance was accomplished IAW the maintenance SOP and commander's guidance.

TASK STEPS AND PERFORMANCE MEASURES	GO	NO-GO
<ul> <li>* 1. Commander directs predeployment maintenance activities. (01-4965.90-0001, 03-4966.90-0010, 03-4976.90-0501, 03-5101.00-0283)</li> <li>a. Monitors maintenance activities for compliance with the maintenance SOP and commander's guidance.</li> <li>b. Approves the use of controlled exchange when required repair parts are not available.</li> <li>c. Checks materiel condition status report (MCSR) for accuracy and completeness.</li> <li>d. Forwards MCSR to the supply section.</li> <li>e. Coordinates with supply section for maintenance support, as required.</li> <li>f. Prioritizes repair of vehicles and equipment.</li> <li>g. Enforces safety procedures.</li> </ul>		
<ul> <li>* 2. Commander and leaders supervise predeployment maintenance activities. (01-4965.90-0001, 03-4966.90-0010, 03-4976.90-0501, 03-5101.00-0283)</li> <li>a. Identify unit operational readiness levels by reviewing vehicle and equipment status reports, PMCS, and predeployment maintenance checks.</li> <li>b. Prepare MCSR IAW AR 220-1 and AR 700-138.</li> <li>c. Submit current MCSR.</li> <li>d. Submit request for MSTs as required.</li> <li>e. Submit request for controlled exchanges for approval.</li> <li>f. Enforce safety procedures.</li> </ul>		
<ul> <li>* 3. Unit leaders supervise predeployment operator maintenance activities. (01-4965.90-0001, 03-4966.90-0010, 03-4976.90-0501, 03-5101.00-0283)</li> <li>a. Monitor performance of preventive maintenance checks and services (PMCS) and predeployment maintenance for compliance with maintenance SOP, appropriate TM, and commander's guidance.</li> </ul>		

TASK STEPS AND PERFORMANCE MEASURES	GO	NO-GO
<ul> <li>b. Inspect vehicles, weapons, and equipment to ensure compliance with maintenance SOP, appropriate TM and commander's guidance.</li> <li>c. Provide input for MCSR to motor officer, as required.</li> <li>d. Enforce safety procedures.</li> </ul>		
<ul> <li>4. Unit performs predeployment operator maintenance.</li> <li>a. Performs PMCS IAW appropriate TMs.</li> <li>b. Notifies supervisor of maintenance problems beyond operator's capabilities.</li> <li>c. Employs safety procedures.</li> </ul>		

TASK PERFORMANCE / EVALUATION SUMMARY BLOCK								
ITERATION	1	2	3	4	5		TOTAL	
TOTAL TASK STEPS EVALUATED								
TOTAL TASK STEPS "GO"								
TRAINING STATUS "GO"/"NO- GO"								

# SUPPORTING INDIVIDUAL TASKS

Task Number	Task Title	References
01-4965.90-0001	Supervise Unit Maintenance Operations	STP 21-II-MQS
03-4966.90-0010	Supervise Preventive Maintenance Checks and Services	STP 21-II-MQS
03-4976.90-0501	Prepare a Material Condition Status Report	STP 21-II-MQS
03-5101.00-0283	Supervise the Maintenance of Unit Prescribed Load List	STP 21-II-MQS

# SUPPORTING COLLECTIVE TASKS: NONE

TASK: Perform Pre	edeployment Training	g (63-1-8003.12-	-8003)					
( <u>FM 7-1</u> )		(AR 220-10)			(A	R 350-	1)	
(AR 350-41)		(FM 100-17)			(F	M 25-5	)	
(FM 7-0)								
			1	2	3	4	F	(Cirolo)
	ITERATION:		I	Z	3	4	Э	(Circle)
	COMMANDER/LEA	DER ASSESSM	ENT:		Т	Ρ	U	(Circle)

**CONDITIONS:** The unit is preparing for deployment to an overseas site. Sufficient time exists for the unit to conduct training. The commander has designated a training officer and/or NCO. The unit standing operating procedure, movement plan, higher headquarters operations orders (OPORD), and training records are available. The unit is deploying as an element of a higher HQ. Training occurs day or night under all environmental conditions. This task should not be trained in MOPP4.

**TASK STANDARDS:** Training activities were accomplished IAW the training schedule and commander's guidance.

TASK STEPS AND PERFORMANCE MEASURES	GO	NO-GO
<ul> <li>* 1. Commander directs training activities. (01-0300.00-0001, 01-8951.00-8959) <ul> <li>a. Establishes site security.</li> <li>b. Identifies training requirements through coordination with unit leaders and review of the movement plan and training records.</li> <li>c. Identifies special training requirements by reviewing the OPORD and coordinating with the designated training officer and NCO.</li> <li>d. Directs training officer to schedule training to meet all training requirements.</li> <li>e. Designates personnel to receive training IAW instructions from the training officer and NCO.</li> <li>f. Briefs higher HQ commander on status of training.</li> </ul> </li> </ul>		
<ul> <li>* 2. Training officer and NCO supervise training activities. (01-8951.00-8959, 04-8951.00-0812, 04-8951.00-0832)</li> <li>a. Develop training schedule based on movement plan, OPORD, specialized training requirements, and commander's instructions.</li> <li>b. Obtain training support from higher HQ or installation.</li> <li>c. Coordinate training support with the commander and leaders, including unit movement officer/NCO (UMO/NCO), as required.</li> <li>d. Provide training schedule to unit leaders, as appropriate.</li> <li>e. Monitor training to ensure appropriate training is provided to personnel.</li> <li>f. Brief unit commander on status of training.</li> </ul>		
<ul> <li>* 3. Unit leaders perform training activities. (01-8951.00-8959, 04-8951.00-0812, 04-8951.00-0832) <ul> <li>a. Conduct training IAW training schedule, if required.</li> <li>b. Monitor training to ensure appropriate training is provided IAW training schedule.</li> <li>c. Annotate training results on individual and team training records.</li> </ul> </li> </ul>		

TASK PERFORMANCE / EVALUATION SUMMARY BLOCK							
ITERATION	1	2	3	4	5		TOTAL
TOTAL TASK STEPS EVALUATED							
TOTAL TASK STEPS "GO"							
TRAINING STATUS "GO"/"NO- GO"							

#### SUPPORTING INDIVIDUAL TASKS

Task Number	Task Title	References
01-0300.00-0001	Conduct Briefings	STP 21-II-MQS
01-8951.00-8959	Conduct Training at Company Level	STP 21-II-MQS
04-8951.00-0812	Prepare to Conduct Training	STP 21-I-MQS
04-8951.00-0832	Conduct Training	STP 21-I-MQS

# SUPPORTING COLLECTIVE TASKS: NONE

 
 TASK:
 Prepare Vehicles and Equipment for Deployment and Redeployment (12-7-8018) (<u>FM 100-17-5</u>) (DOD REG 4500.9-R) (FM 100-17) (FM 4-01.011) (FM 55-10)

 ITERATION:
 1
 2
 3
 4
 5
 (Circle)

COMMANDER/LEADER ASSESSMENT:	Т	Р	U	(Circle)

**CONDITIONS:** The unit receives a movement directive to deploy or redeploy. Preparation of vehicles and equipment is performed in the assembly area (AA) and/or redeployment assembly area (RAA) and port of embarkation (POE) unit marshaling area. The commander has designated a unit movement officer (UMO)/NCO. A railhead is available. All unit personnel are present and have been trained on requirements for preparing vehicles and equipment. Coordination with port support activity (PSA) has been accomplished. Transportation support, rail cars, weighing scales, packing materials, materials handling equipment (MHE), shipping containers, inserts, pallets, and other equipment preparation and loading materials are available. The movement directive, movement plan, and higher headquarters operations order (OPORD) are available. Equipment preparation is performed day or night under all environmental conditions. This task should not be trained in MOPP4.

**TASK STANDARDS:** Vehicles and equipment were prepared and loaded for movement IAW the movement plan/OPORD, applicable field manuals, and commander's guidance.

TASK STEPS AND PERFORMANCE MEASURES	GO	NO-GO
<ul> <li>* 1. Commander directs vehicle and equipment preparation activities. (03-4995.90-0010, 03-5101.00-0281, 03-5101.00-0282)</li> <li>a. Identifies equipment and supplies to be moved based on automated unit equipment list (AUEL), movement plan, and commander's guidance.</li> <li>b. Identifies personnel, equipment, and vehicles scheduled to move to the POE by road or rail by reviewing movement plan.</li> <li>c. Coordinates for a UMA and container packing area.</li> <li>d. Obtains disposition guidance from higher HQ for equipment not to be moved.</li> <li>e. Obtains health and customs contact team support through coordination with the arrival airfield control group (AACG).</li> <li>f. Coordinates with installation transportation officer/TA movement control agency/movement control team (ITO/TAMCA/MCT) for transportation support to POE.</li> <li>g. Provides unit leaders with disposition instructions for equipment not being moved.</li> <li>h. Inspects area to ensure nondeploying vehicles, equipment, and supplies have been turned in or placed in a designated holding area.</li> <li>i. Notifies TAMCA/MCT Transportation Coordinator Automated Command and Control Information System (TC-ACCIS) when vehicles and containers are loaded and ready to move.</li> </ul>		
* 2. UMO/NCO supervises vehicle and equipment preparation activities. (01- 4965.90-0001, 03-4966.90-0010, 03-4976.90-0501, 03-5101.00-0281, 03- 5101.00-0283, 158-300-0030A)		

	TASK STEPS AND PERFORMANCE MEASURES	GO	NO-GO
a.	Obtains AUEL, military shipping labels, and documents through		
	coordination with TAMCA/MCT TC-ACCIS site.		
b.	Updates AUEL to reflect vehicles, equipment, and supplies to be moved		
	based on physical inventory, operational status, and commander's		
	guidance.		
C.	Updates AUEL to reflect actual weights based on results of weighing.		
	Inputs updated AUEL into the TAMCA/MCT TC-ACCIS station.		
e.	Provides TAMCA/MCT and/or higher HQ with information on oversize and		
	overweight vehicles, equipment, and cargo requiring special handling, as		
	required.		
f.	Obtains blocking-bracing-packing-crating-tie down (BBPCT) material		
	requirements lists, vehicle/rail loading plans and schedules, special hauling		
	permit requests, military shipping labels, and convoy clearance requests		
	produced by TC-ACCIS through coordination with TC-ACCIS site.		
g.	Obtains packing materials, weighing scale, MHE, containers, inserts,		
	pallets, and other equipment preparation and loading materials, through		
	coordination with PSA, as required.		
n.	Obtains vehicle and equipment packing, loading, and cleaning instructions		
	by coordinating with USDA and customs contact team leaders.		
	Provides unit personnel with a vehicle and equipment cleaning schedule.		
J.	Provides personnel with redeployment forms, shipping labels, and		
k	documents, as required. Coordinates container pickup with PSA.		
	Provides container packing schedule to unit leaders and customs contact		
1.	team.		
m	Identifies transportation support requirements by reviewing movement plan		
	and current vehicle status reports.		
n.	Coordinates with TAMCA/MCT for movement of vehicles and equipment to		
	rail loading site.		
0.	Appoints rail loading team(s).		
	Coordinates rail loading plan with rail loading team chief.		
	Coordinates with TAMCA/MCT officials for port call message and		
•	verification of movement plan POE requirements and procedures.		
r.	Briefs commander on status of preparation of vehicles and equipment.		
* 0 11-14	(04 4005 00 0004 EE4 704 4050)		
	leaders supervise preparation of teams. (01-4965.90-0001, 551-721-1352)		
a.	Verify adequate space has been allowed for personal items and secondary		
h	loads by reviewing loading plans.		
	Revise loading plans, if necessary. Monitor packing and loading for compliance with the movement plan, and		
υ.	UMO/NCO and customs officials' instructions.		
Ь	Direct personnel to deliver vehicles and equipment to the vehicle and		
u.	equipment cleaning site.		
e	Monitor vehicle and equipment cleaning operations to ensure vehicles and		
0.	equipment are cleaned IAW the movement plan and USDA officials'		
	instructions.		
f.	Inspect area to ensure all excess vehicles, equipment, and supplies have		
	been turned in.		
g.	Inspect internal loads to ensure loads are secure and in compliance with		
5	loading plans.		
h.	Notify UMO/NCO of any load plan revisions.		
4:مال 1	normannal properts vahiology aquinment and personal sper for mevement		
	personnel prepare vehicles, equipment, and personal gear for movement. 4976.90-0501, 551-721-1352)		
	Turn in excess vehicles, equipment, and supplies to supply sergeant.		
a.	ram in excesse verifices, equipment, and supplies to supply sergedilt.		I <b>I</b>

TASK STEPS AND PERFORMANCE MEASURES	GO	NO-GO
<ul> <li>b. Pack personal gear IAW movement plan and/or customs officials'</li> </ul>		
instructions.		
c. Mark or tag personal gear and equipment IAW the movement plan and/or customs officials' instructions.		
d. Move equipment to be packed in container to the container packing area.		
<ul> <li>Load vehicles IAW the movement plan, loading plans, and customs officials' instructions.</li> </ul>		
<ul> <li>f. Deliver vehicles and equipment to the vehicle and equipment cleaning site, as directed.</li> </ul>		
g. Move vehicles to UMA, as directed.		
<ol> <li>Unit personnel prepare vehicles and equipment for movement to aerial/sea port of embarkation (A/SPOE). (551-721-1352)</li> </ol>		
<ul> <li>a. Stage vehicles for convoy to POE or rail loading site IAW unit leaders' instructions.</li> </ul>		
b. Correct loading deficiencies IAW loading plan, if necessary.		
c. Recompute center of gravity, if necessary (air movement only).		
d. Re-mark center of gravity on vehicles, if necessary (air movement only).		
<ul> <li>e. Mark vehicles for movement to POE IAW FM 55-30 and USDA and customs officials' instructions.</li> </ul>		
<ul> <li>f. Place military shipping labels on vehicles and equipment IAW movement official's instructions.</li> </ul>		
g. Move designated vehicles and equipment to the rail loading site IAW		
movement plan and unit leaders' instructions.		
<ul> <li>h. Prepare convoy for movement to POE.</li> </ul>		
<ol> <li>Notify unit leaders that vehicles are ready to cross start point (SP) for convoy to POE.</li> </ol>		
* 6. Unit leaders coordinate loading activities for movement to port of		
embarkation/port of debarkation (POE/POD). (01-4965.90-0001, 03-5101.00-0281, 03-5101.00-0282)		
<ul> <li>Coordinate with supporting headquarters' rail loading team chief for rail loading plans.</li> </ul>		
<ul> <li>b. Coordinate with rail loading team chief to identify special rail loading requirements.</li> </ul>		
c. Direct personnel to establish and position rail guards in coordination with		
supporting headquarters' rail loading team chief.		
<ul> <li>Verify the presence of manifested vehicles and equipment by conducting physical inventory.</li> </ul>		
e. Provide cargo manifest to unit commander.		
f. Notify UMO/NCO when rail loading is complete.		

TASK PERFORMANCE / EVALUATION SUMMARY BLOCK							
ITERATION	1	2	3	4	5		TOTAL
TOTAL TASK STEPS EVALUATED							
TOTAL TASK STEPS "GO"							
TRAINING STATUS "GO"/"NO- GO"							

# SUPPORTING INDIVIDUAL TASKS

Task Number	Task Title	References
01-4965.90-0001	Supervise Unit Maintenance Operations	STP 21-II-MQS
03-4966.90-0010	Supervise Preventive Maintenance Checks and Services	STP 21-II-MQS
03-4976.90-0501	Prepare a Material Condition Status Report	STP 21-II-MQS
03-4995.90-0010	Direct Vehicle and Equipment Recovery Operations	STP 21-II-MQS
03-5101.00-0281	Direct the Preparation and Maintenance of Unit Supply Records	STP 10-92Y24-SM-TG
03-5101.00-0282	Direct the Storage of Unit Supplies, Weapons, Equipment, and Ammunition	STP 10-92Y24-SM-TG
03-5101.00-0283	Supervise the Maintenance of Unit Prescribed Load List	STP 21-II-MQS
158-300-0030A	Brief to Inform, Persuade, or Direct	STP 21-II-MQS
551-721-1352	Perform Vehicle Preventive Maintenance Checks and Services (PMCS)	STP 21-1-SMCT

## SUPPORTING COLLECTIVE TASKS: NONE

**TASK:** Perform Port of Embarkation/Debarkation Activities (12-7-8021)<br/>(FM 100-17)(FM 55-10)

ITERATION:	1	2	3	4	5	(Circle)
COMMANDER/LEADER ASSES	SMENT:		Т	Р	U	(Circle)

**CONDITIONS:** The unit arrives at the port of embarkation/port of debarkation (POE/POD) marshaling area (MA) for movement. The installation transportation officer (ITO) or movement control team (MCT) has an advance party at the POE/POD to assist in coordinating POE/POD activities. Transportation support is available. Movement standing operating procedure (SOP) and plan, and higher headquarters operations orders (OPORDs) are available. The unit has a trained officer and/or NCO appointed as unit movement officer/NCO (UMO/NCO). The unit is moving as an element of support for higher headquarters. Performance of POE/POD activities occur day or night, under all environmental conditions. While performing POE/POD activities, the unit may encounter terrorist operations and hostile attempts to gain information about friendly forces. This task should not be trained in MOPP4.

**TASK STANDARDS:** POE/POD activities were performed IAW the movement plan and instructions of the higher HQ.

TASK STEPS AND PERFORMANCE MEASURES	GO	NO-GO
<ul> <li>* 1. Commander coordinates arrival of personnel. (01-7300.75-0500, 03-5101.00-0282, 158-300-0030A)</li> <li>a. Coordinates with higher headquarters advance party, arrival airfield control group (AACG) officials, and aerial terminal movement control team (ATMCT) upon arrival for location of holding and marshaling areas, maintenance support, movement support, security, and other special requirements.</li> <li>b. Assembles unit in holding area.</li> <li>c. Directs unit leaders to establish security, as required.</li> <li>d. Coordinates with operations to verify movement arrangements.</li> <li>e. Coordinates with supply NCO or ATMCT for transportation support to marshaling area (MA), holding area, and staging area (SA).</li> <li>f. Briefs unit leaders on requirements and movement arrangements.</li> <li>g. Briefs higher headquarters advance party OIC on activities, as required.</li> </ul>		
<ul> <li>* 2. UMO/NCO coordinates POE/POD activities. (01-7200.75-0100, 01-7300.75-0500, 03-5101.00-0282, 071-326-0515, 158-300-0030A, 551-721-1359)</li> <li>a. Coordinates with AACG for loading, off loading, and movement schedules.</li> <li>b. Briefs unit leaders on loading, off loading and movement schedules.</li> <li>c. Provides AACG, supporting installation officials, and operations representative a copy of deployment equipment list (DEL).</li> <li>d. Coordinates with operations representatives for convoy routes, maps, and timetable for road move.</li> <li>e. Coordinates with supply representatives for fuel and supplies for road movements.</li> <li>f. Briefs commander on activities.</li> </ul>		
<ul> <li>f. Briefs commander on activities.</li> <li>* 3. Unit leaders supervise POE/POD activities. (03-5101.00-0002, 071-328-5301)</li> </ul>		

TASK STEPS AND PERFORMANCE MEASURES	GO	NO-GO
<ul> <li>a. Inspect personnel and weapons for accountability.</li> <li>b. Brief personnel on location of holding and marshaling areas, movement requirements, and special requirements.</li> <li>c. Establish security IAW commander's instructions.</li> <li>d. Designate personnel to assist in loading/off loading, as required.</li> <li>e. Inspect personnel and personal gear at the holding area and MA to ensure all personnel have arrived with required personal gear.</li> <li>f. Brief commander on activities.</li> <li>g. Enforce safety procedures.</li> </ul>		
<ul> <li>4. Soldiers perform POE/POD activities. (03-5101.00-0002, 03-5101.00-0282, 071-328-5301, 158-300-0030A) <ul> <li>a. Assemble in holding area, as directed.</li> <li>b. Perform loading/off loading activities IAW instructions of AACG officials and loadmasters.</li> <li>c. Move to MA IAW commander's instructions.</li> <li>d. Inspect vehicles and equipment to ensure all equipment is loaded/off loaded and serviceable.</li> <li>e. Notify unit leaders of vehicle and/or equipment deficiencies that cannot be</li> </ul> </li> </ul>		
<ul> <li>e. Notify that leaders of vehicle and/or equipment deficiencies that cannot be corrected.</li> <li>f. Reconfigure vehicles and cargo for movement, if necessary.</li> <li>g. Prepare for movement, if necessary.</li> <li>h. Load baggage for movement, as directed.</li> <li>i. Board transportation for movement, as directed.</li> </ul>		

TASK PERFC	TASK PERFORMANCE / EVALUATION SUMMARY BLOCK						
ITERATION	1	2	3	4	5		TOTAL
TOTAL TASK STEPS EVALUATED							
TOTAL TASK STEPS "GO"							
TRAINING STATUS "GO"/"NO- GO"							

#### SUPPORTING INDIVIDUAL TASKS

Task Number	Task Title	References
03-5101.00-0002	Inspect the Storage of Supplies, Weapons, and Equipment	STP 10-92Y24-SM-TG
03-5101.00-0282	Direct the Storage of Unit Supplies, Weapons, Equipment, and Ammunition	STP 10-92Y24-SM-TG
071-328-5301	Inspect Personnel/Equipment	STP 21-24-SMCT
158-300-0030A	Brief to Inform, Persuade, or Direct	STP 21-II-MQS

## SUPPORTING COLLECTIVE TASKS: NONE

ELEMENTS: HHD

PERSONNEL GROUP COMMAND SECTION S1 SECTION S2/S3 SECTION S4 SECTION

TASK: Deploy to Theater of O	perations (12-7-3402)						
( <u>AR 600-55</u> )	(FM 21-60)			· ·	M 21-7	,	
(FM 3-11-4)	(FM 3-11-5)			``	M 3-25		
(FM 55-15)	(FM 55-30)			(F	M 7-10	))	
ITERATIO	N:	1	2	3	4	5	(Circle)
COMMAN	DER/LEADER ASSESSM	ENT:		Т	Р	U	(Circle)

**CONDITIONS:** Unit move to the port of embarkation (POE) has been directed. Movement plans, transportation assets, POE departure locations, mode of travel, time schedules, and all required documentation are known/available. Key agencies/personnel are prepared to support all deployment services/activities. During movement, the unit may encounter terrorist operations and hostile attempts to gain information about friendly forces. This task should not be trained in MOPP4.

**TASK STANDARDS:** Unit personnel moved as directed. Security provisions were implemented. All designated equipment, vehicles and personnel arrived in theater and were prepared to move to their area of operations.

TASK STEPS AND PERFORMANCE MEASURES	GO	NO-GO
<ul> <li>* 1. Commander issues a warning order to subordinate leaders. (03-7151.01-0100, 158-300-0030A) <ul> <li>a. Issues planning guidance and concept of movement.</li> <li>b. Directs finalization of detailed movement plans and orders.</li> <li>c. Verifies understanding of order and guidance by having leaders brief back key portions of the order.</li> </ul> </li> </ul>		
<ul> <li>* 2. Leaders prepare for movement. (03-5101.00-0002, 03-5101.00-0004, 03-5101.00-0015, 03-7151.01-0100, 04-3303.02-0039, 101-521-1151, 101-521-1154, 101-521-1155)</li> <li>a. Review commander's guidance.</li> <li>b. Account for all personnel and equipment.</li> <li>c. Conduct final inspections of personnel, equipment and loads.</li> <li>d. Review standing operating procedures (SOP) movement/safety procedures.</li> <li>e. Report preparation status to commander.</li> </ul>		
<ul> <li>* 3. Leaders prepare written movement order. (03-7151.01-0100, 158-300-0030A)</li> <li>a. Contact responsible internal or external agencies for essential information and coordination.</li> <li>b. Draft order.</li> <li>c. Staff order.</li> <li>d. Brief commander on details of the order.</li> </ul>		
<ul> <li>* 4. Leaders inspect unit and subordinate element actions in preparation for movement. (03-7151.00-0002, 03-7151.01-0100, 551-722-4400) <ul> <li>a. Report failures to meet required standards to the responsible commander.</li> <li>b. Contact responsible agencies to provide support and assistance when element capabilities are exceeded.</li> </ul> </li> </ul>		

TASK STEPS AND PERFORMANCE MEASURES	GO	NO-GO
<ul><li>c. Account for all personnel, equipment, and supplies.</li><li>d. Establish unit area security.</li><li>e. Report arrival to the POE commander.</li></ul>		
<ul> <li>* 5. Commander issues movement order. (03-7151.00-0002, 03-7151.01-0100)</li> <li>a. Approves unit movement plans.</li> <li>b. Issues movement order to subordinate leaders.</li> <li>c. Resolves movement problems.</li> </ul>		
<ul> <li>* 6. Serial commander(s) issue(s) movement orders. (03-7151.00-0002, 03-7151.01-0100, 158-300-0030A) <ul> <li>a. Establishes time schedule and load up time.</li> <li>b. Briefs unit and supporting transportation personnel on route, start point, release point, rest stops, critical points, other control measures and movement procedures.</li> <li>c. Issues maps, overlays and movement materials.</li> <li>d. Addresses contingencies for accidents, mechanical failures and unanticipated actions.</li> </ul> </li> </ul>		
<ul> <li>7. Unit conducts road movement to POE. (01-7200.75-0100, 071-326-3013, 805C-PAD-4359) <ul> <li>a. Crosses start point at the designated time.</li> <li>b. Maintains route, vehicle intervals and rate of march specified in the order or unit SOP.</li> <li>c. Complies with convoy commander guidance provided via radio, visual signals and other techniques.</li> <li>d. Halts at designated intervals to rest drivers, inspect loads and vehicles, eat and perform personal hygiene.</li> <li>e. Maintains appropriate level of convoy security.</li> <li>f. Provides enroute status reports to convoy control agencies, the mobilization station, and higher headquarters.</li> </ul> </li> </ul>		
<ul> <li>8. Unit arrives at POE. (805C-PAD-2461)</li> <li>a. Occupies designated areas.</li> <li>b. Links up with forward element/advance party.</li> <li>c. Accounts for all personnel, equipment and supplies.</li> <li>d. Establishes unit area and local security.</li> <li>e. Reports arrival to the POE commander.</li> </ul>		
<ul> <li>* 9. Leaders conduct POE operations. (03-7151.00-0002)</li> <li>a. Inspect subordinate element operations to ensure movement requirements are satisfied.</li> <li>b. Report all failures to accomplish required actions to proper authority.</li> </ul>		
<ol> <li>Supply personnel conduct POE processing. (03-7151.01-0100, 551-721-1352, 551-722-4404, 551-722-4411)         <ul> <li>a. Inspect personnel and equipment to ensure that requirements for movement are satisfied.</li> <li>b. Verify personnel, equipment and vehicles are present for loading on departure craft.</li> </ul> </li> </ol>		
<ul> <li>11. Soldiers conduct enroute activities. (04-8951.00-0812, 04-8951.00-0832, 158-300-0030A)</li> <li>a. Brief mission.</li> <li>b. Accomplish training as required.</li> </ul>		

TASK STEPS AND PERFORMANCE MEASURES	GO	NO-GO
<ul> <li>12. Unit arrives at aerial port of debarkation/sea port of debarkation (APOD/SPOD). (03-7151.01-0100, 805C-PAD-2461)</li> <li>a. Assembles personnel for accountability and receipt of initial instructions.</li> <li>b. Accomplishes activities directed by APOD/SPOD representatives.</li> </ul>		
<ul> <li>*13. Leaders conduct APOD/SPOD processing in preparation for movement to AO. (03-7151.01-0100, 551-722-4400)</li> <li>a. Assemble personnel, equipment and vehicles at designated location.</li> <li>b. Inform higher headquarters that unit is prepared to move to AO.</li> </ul>		

TASK PERFORMANCE / EVALUATION SUMMARY BLOCK						
ITERATION	1	2	3	4	5	TOTAL
TOTAL TASK STEPS EVALUATED						
TOTAL TASK STEPS "GO"						
TRAINING STATUS "GO"/"NO-GO"						

## SUPPORTING INDIVIDUAL TASKS

Task Number	Task Title	References
01-7200.75-0100	Conduct Convoy Operations	STP 21-II-MQS
03-5101.00-0002	Inspect the Storage of Supplies, Weapons, and Equipment	STP 10-92Y24-SM-TG
03-5101.00-0004	Conduct Inventories of Supplies, Weapons and Equipment	STP 10-92Y24-SM-TG
03-5101.00-0015	Determine Field Service Support Requirements	STP 10-92Y24-SM-TG
03-7151.00-0002	Supervise Unit Movement Operations	STP 21-II-MQS
03-7151.01-0100	Prepare/Execute Unit Movement Plans	STP 21-II-MQS
04-3303.02-0039	Plan and Execute a Route	STP 21-II-MQS
04-8951.00-0812	Prepare to Conduct Training	STP 21-I-MQS
04-8951.00-0832	Conduct Training	STP 21-I-MQS
071-326-3013	Conduct a Tactical Road March	STP 21-24-SMCT
101-521-1151	Order Supplies and Equipment	STP 10-92Y1-SM
101-521-1154	Receive Supplies and Equipment	STP 10-92Y1-SM
101-521-1155	Issue Supplies and Equipment	STP 10-92Y1-SM
158-300-0030A	Brief to Inform, Persuade, or Direct	STP 21-II-MQS
551-721-1352	Perform Vehicle PMCS	STP 21-1-SMCT
551-722-4400	Collect Movement Requirement Information	STP 55-88N24-SM-TG
551-722-4404	Coordinate Movements with Local Motor Transport Units	STP 55-88N24-SM-TG
551-722-4411	Coordinate Passenger Movement with MAC/MSC	STP 55-88N24-SM-TG
805C-PAD-2461	Maintain Accountability of Personnel	STP 21-24-SMCT
805C-PAD-4359	Manage Soldier's Deployment Requirements	STP 12-71L35-SM-TG

#### SUPPORTING COLLECTIVE TASKS: NONE

TASK:	Prepare Unit to Move ( <u>FM 55-10</u> ) (FM 3-25.26) (FORS REG 55-1)	(63-2-1002.12-1002) (FM 3-11-4) (FM 55-30) (JP 4-01.3)			`	-M 3-1 -M 7-20	,		
	ITERATIO	ON:	1	2	3	4	5	М	(Circle)
	COMMAN	NDER/LEADER ASSESSN	IENT:		т	Р	U		(Circle)

**CONDITIONS:** The displacement plan is complete and section leaders brief soldiers on the plan. Movement can occur in a field environment. The supporting headquarters has selected tentative routes of march and has tasked the unit for a reconnaissance party to reconnoiter a tentative route. Area reconnaissance has been accomplished by supporting headquarters staff personnel. The supporting headquarters designates the route for the unit move. The supporting headquarters and unit tactical standing operating procedures (TSOP) are available. The operations order (OPORD) and movement order are available. The reconnaissance team is briefed by the supporting HQ and unit commander. The unit movement commander has been designated. The unit displacement plan has been disseminated. Strip maps are provided by the supporting headquarters. Load plans are available. Advance/quartering party is dispatched prior to completion of this task. Some iterations of this task should be performed in MOPP4.

**TASK STANDARDS:** Unit was ready to cross start point (SP) NLT time prescribed in movement order. At MOPP4, performance degradation factors increase preparation time.

TASK STEPS AND PERFORMANCE MEASURES	GO	NO-GO
<ul> <li>* 1. Commander directs leaders and subordinate elements to prepare movement plan. (03-9007.01-0020, 071-329-1008)</li> </ul>		
<ul> <li>* 2. Leaders prepare movement plan. (01-7300.75-0500, 04-3303.02-0039, 04-3306.01-0008, 071-329-1001, 071-329-1005, 071-329-1008, 071-329-1019)</li> <li>a. Verify map information along route for accuracy.</li> <li>b. Identify locations of all culverts, ferries, fording areas, steep grades, and possible ambush sites.</li> <li>c. Prepare overlay depicting route, obstructions, and key natural and manmade features.</li> <li>d. Compute travel time and distance from a proposed start point (SP) to release point (RP).</li> </ul>		
<ol> <li>Designated personnel conduct route reconnaissance. (04-3302.01-0003, 04- 3303.01-0019, 04-3303.02-0039, 04-3306.01-0008, 071-331-0820)         <ul> <li>Wear or carry designated uniform and equipment IAW SOP and supporting HQ guidance.</li> <li>Activate the automatic chemical alarm system on lead vehicle, if available.</li> <li>Position chemical detection paper where it can be observed at all times.</li> <li>Position dosimeters where they can be constantly monitored.</li> <li>Verify map information along route for accuracy.</li> <li>List capacities of all bridges and under passes.</li> <li>Identify locations of all culverts, ferries, fording areas, steep grades, and possible ambush sites.</li> </ul> </li> </ol>		

TASK STEPS AND PERFORMANCE MEASURES	GO	NO-GC
h. Prepare overlay depicting route, obstructions, and key natural and		
manmade features.		
i. Compute travel time and distance from a proposed SP to RP.		
j. Brief unit commander upon return.		
4. Unit personnel prepare vehicles and equipment. (052-191-1362)		
a. Perform before-operations preventive maintenance checks and services		
(PMCS) on all vehicles and equipment.		
<ul> <li>b. Correct all vehicle and equipment discrepancies within the operator's</li> </ul>		
capabilities IAW applicable TM.		
c. Report all deficiencies beyond operator's capability to immediate		
supervisor.		
<ul> <li>d. Remove all unit identification markings on vehicles.</li> <li>e. Cover all reflective surfaces of all vehicles or cargo with available materials.</li> </ul>		
f. Place antennas at lowest height.		
g. Turn radio volume and squelch to lowest operational setting consistent with		
operational requirements.		
h. Set squelch setting "on" and call-light "off" when operating at night.		
i. Conduct radio check.		
5. Unit personnel dismantle current operating site. (052-191-1362)		
a. Dismantle tents and camouflage nets IAW applicable technical manuals		
and within time specified in the displacement plan.		
b. Load all designated equipment IAW unit load plans and within time		
specified in the displacement plan.		
c. Disguise all critical equipment and supplies with tarpaulins or any other		
authorized covering.		
<ul> <li>Dismantle wire communications, antennas, generators and power cables within time specified in the displacement plan.</li> </ul>		
e. Remove all signs of area occupation.		
f. Position all stay behind vehicles and equipment in areas that provide cover		
and do not impede departure of main body vehicles.		
6. Serial commander and leaders organize convoy. (01-7300.75-0500, 03-		
9007.01-0020, 04-3303.02-0039)		
a. Assign vehicle positions with the heavier, slower vehicles placed first.		
b. Assign control vehicles without setting a pattern.		
<ul> <li>Assign hardened vehicle(s) with crew-served weapons dispersed</li> </ul>		
throughout the serial.		
d. Assign passenger locations where all unit personnel have a position and		
semiautomatic and automatic weapons are alternated throughout the convoy to cover front, rear, and flanks.		
e. Assign soldiers to air guard duties with specific search sectors covering 360		
degrees.		
f. Provide vehicle position listing with location of all vehicles to the trail party		
leader.		
g. Open radio net(s) as specified in the movement order.		
7. Serial commander and section leaders conduct pre-movement inspections. (01-		
7300.75-0500, 04-3303.02-0039, 04-3304.01-0002)		
a. Inspect personnel and their equipment for compliance with commander's		
guidance and TSOP or movement order.		
b. Inspect organizational equipment for accountability and serviceability.		
c. Inspect vehicles, trailers, and loads for serviceability, proper stowing, and		
security.	I	I

TASK STEPS AND PERFORMANCE MEASURES	GO	NO-GO
<ul> <li>Forward personnel and equipment status to march commander and the supporting headquarters.</li> </ul>		
<ul> <li>* 8. Serial commander conducts briefing for unit personnel. (01-7300.75-0500, 03- 9007.01-0020, 04-3303.02-0039, 04-3306.01-0008, 071-329-1001, 071-329- 1005, 071-329-1008, 071-329-1019, 071-331-0820) <ul> <li>a. Provides strip maps to each vehicle driver.</li> <li>b. Briefs convoy chain of command.</li> <li>c. Briefs convoy route.</li> <li>d. Prescribes the rate of march and catch-up speeds.</li> <li>e. Briefs vehicle intervals.</li> <li>f. Identifies scheduled halts.</li> <li>g. Briefs safety, accident, and breakdown procedures.</li> <li>h. Briefs immediate action security measures.</li> <li>i. Briefs blackout condition procedures.</li> <li>j. Identifies location of medical support.</li> <li>k. Provides location of maintenance support.</li> <li>l. Briefs arm/hand signals.</li> <li>n. Briefs radio frequencies and call signs for control personnel, security force commander, fire support elements, reserve security elements, and medical evacuation support.</li> </ul> </li> </ul>		
<ul> <li>9. Unit personnel prepare to cross SP.</li> <li>a. Position all vehicles under overhead cover.</li> <li>b. Clear all individual and crew-served weapons.</li> <li>c. Post air guards in positions designate by march commander.</li> <li>d. Post security guards to maintain 360 degree surveillance.</li> <li>e. Forward movement readiness status to march commander.</li> </ul>		

TASK PERFORMANCE / EVALUATION SUMMARY BLOCK							
ITERATION	1	2	3	4	5	М	TOTAL
TOTAL TASK STEPS EVALUATED							
TOTAL TASK STEPS "GO"							
TRAINING STATUS "GO"/"NO- GO"							

## SUPPORTING INDIVIDUAL TASKS

Task Number	Task Title	References
01-7300.75-0500	Plan Convoy Operations	STP 21-II-MQS
03-9007.01-0020	Give Briefings	STP 21-I-MQS
04-3302.01-0003	Conduct a Reconnaissance	STP 21-I-MQS
04-3303.01-0019	Use a Map Overlay	STP 21-I-MQS
04-3303.02-0039	Plan and Execute a Route	STP 21-II-MQS
04-3304.01-0002	Conduct Inspection	STP 21-I-MQS
04-3306.01-0008	Analyze Terrain	STP 21-I-MQS
052-191-1362	Camouflage Equipment	STP 21-1-SMCT
071-329-1001	Identify Terrain Features on a Map	STP 21-1-SMCT
071-329-1005	Determine a Location on the Ground by Terrain Association	STP 21-1-SMCT

## SUPPORTING INDIVIDUAL TASKS

# Task Numbor

Task Number	Task Title	References
071-329-1008	Measure Distance on a Map	STP 21-1-SMCT
071-329-1019	Use a Map Overlay	STP 21-24-SMCT
071-331-0820	Analyze Terrain	STP 21-24-SMCT

## SUPPORTING COLLECTIVE TASKS: NONE

#### ELEMENTS: PERSONNEL GROUP S4 SECTION HHD COMMAND SECTION

TASK: Perform Advance/Quartering Party Activities (63-2-1008.12-1008) (FM 3-0) (FM 55-30) (FM 21-75) (FM 3-11-3) (FM 3-11-4) (FM 55-10) (FORS REG 55-1) (JP 3-54) (JP 4-01.3) 1 2 3 5 **ITERATION:** 4 Μ (Circle) **COMMANDER/LEADER ASSESSMENT:** т Р U (Circle)

**CONDITIONS:** The advance/quartering party is prepared to depart the assembly area. MOPP2 has been designated. The movement control team (MCT) has provided all essential information: route, order of march, and estimated arrival time of main body. The advance/quartering party leader has been issued tentative unit layout, hasty defense, and traffic plans. MCT's movement order and tactical standing operating procedures (TSOP) are available. The advance/quartering party has sufficient guides, markers, and all other required equipment. The advance/quartering party and serial commander will assign specific unit areas on arrival at new site. During operations, the unit may encounter terrorist operations and hostile attempts to gain information about friendly forces. Some iterations of this task should be performed in MOPP4.

**TASK STANDARDS:** The advance/quartering party arrived at new site as specified in movement order. All preparatory tasks for occupation of the site as directed by the quartering party were initiated as directed by the unit commander. At MOPP4, performance degradation factors increase setup time of element(s).

TASK STEPS AND PERFORMANCE MEASURES	GO	NO-GO
<ol> <li>Advance/quartering party moves to new operating site. (01-7200.75-0100)         <ol> <li>Wears uniform as prescribed by the movement order.</li> <li>Crosses start point (SP), checkpoints, and release point (RP) as prescribed by movement order.</li> <li>Follows prescribed route from old to new area.</li> <li>Reports route changes and/or information to main body by messenger, route guides, route markers, or other non-electronic means.</li> <li>Account for all personnel.</li> </ol> </li> </ol>		
<ul> <li>2. Advance/quartering party assists in securing the entire unit area. (031-503-1015, 031-503-3008) <ul> <li>a. Assumes designated MOPP level before entering new area.</li> <li>b. Provides personnel for initial security teams.</li> <li>c. Designates personnel and equipment to conduct NBC surveys of assigned area.</li> </ul> </li> </ul>		
<ol> <li>Advance/quartering party secures the unit's new area of operations. (031-503-1014, 031-503-1020, 031-503-2020, 031-503-3013, 04-1910.11-1001, 04-1910.11-1002, 071-326-5705)         <ul> <li>Places observation posts (OP) on probable avenues of approach consistent with the available personnel.</li> <li>Parks vehicles and trailers in concealed positions with hoods up and mirrors turned toward the ground.</li> <li>Conducts NBC survey of the entire assigned unit area.</li> <li>Conducts sweep of unit area to locate all mines, booby traps, and other signs of threat presence.</li> </ul> </li> </ol>		

TASK STEPS AND PERFORMANCE MEASURES	GO	NO-GO
<ul> <li>* 4. Advance/quartering party leader supervises area preparation tasks. (01-1940.00-1001, 03-3711.12-0001, 04-3306.01-0008)</li> <li>a. Conducts unit area site reconnaissance with sub-element leaders, pointing out assigned areas and traffic circulation IAW layout and traffic plans.</li> <li>b. Verifies movement of sub-elements into their respective areas to ensure compliance with layout plan.</li> <li>c. Establishes internal communications system using runner until wire communications have been established.</li> <li>d. Enforces operations security (OPSEC) measures during area preparation.</li> <li>e. Establishes unit area entrance and exit with unit personnel as guards.</li> <li>f. Assigns to sub-elements the task of blocking all other possible entrance and exit points into and out of the unit area.</li> </ul>		
<ul> <li>5. Advance/quartering party performs area preparation tasks in a non-urban area. (04-3306.01-0007, 052-191-1361, 052-191-1362, 052-191-1363, 071-331-0815) <ul> <li>a. Marks location of command post (CP) IAW the unit layout plan.</li> <li>b. Marks location of bivouac and administrative areas IAW the layout plan.</li> <li>c. Lays communications wire from CP to all sections.</li> <li>d. Marks unit area traffic direction IAW the traffic plan.</li> <li>e. Erects required tentage at locations IAW the layout plan.</li> <li>f. Sets up radio antennas in locations as required by the layout plan.</li> <li>g. Marks vehicle positions allowing maximum dispersion consistent with size of area and tactical situation.</li> <li>h. Marks section's defensive boundaries IAW the security plan.</li> <li>i. Erects barriers to block all unauthorized entrances and exits into and out of the CP area.</li> <li>j. Employs camouflage and concealment measures consistent with tactical situation.</li> <li>k. Employs noise and light discipline measures.</li> </ul> </li> </ul>		
<ul> <li>6. Advance/quartering party performs area preparation tasks in an urban area. (071-331-0815) <ul> <li>a. Selects buildings within assigned area that provide maximum cover, concealment, and protection.</li> <li>b. Selects building for CP that provides a line of sight for antennas.</li> <li>c. Clears all assigned buildings of booby traps and any unnecessary items.</li> <li>d. Erects barriers to close off or channel personnel and vehicles into designated areas.</li> <li>e. Establishes OPs and defensive positions in upper stories of buildings.</li> <li>f. Lays communications wire from CP to all sections.</li> <li>g. Marks unit area traffic direction IAW the traffic plan.</li> <li>h. Erects required tentage at locations as required by the layout plan.</li> <li>i. Sets up radio antennas in locations as required by the layout plan.</li> <li>j. Marks vehicle positions allowing maximum dispersion consistent with size of area and tactical situation.</li> <li>k. Marks section's defensive boundaries IAW the security plan.</li> <li>l. Erects barriers to block all unauthorized entrances and exits into and out of the CP area.</li> <li>m. Employs noise and light discipline measures.</li> </ul> </li> </ul>		
<ul> <li>* 7. Advance/quartering party leader supervises reception of main body. (01- 5767.02-0001, 158-300-0030A)</li> <li>a. Identifies guide pick-up points.</li> <li>b. Briefs ground guides on moving main body into their respective areas with emphasis on OPSEC.</li> </ul>		

TASK STEPS AND PERFORMANCE MEASURES	GO	NO-GO
<ul> <li>c. Monitors sub-element guides' activities to ensure compliance with guidance by party leader and TSOP.</li> <li>d. Enforces counter-surveillance measures.</li> </ul>		
8. Advance/quartering party performs guide functions. (01-5767.02-0001, 04- 3306.01-0007)		
<ul> <li>Guides elements into assigned positions without having vehicles stop in exposed areas.</li> </ul>		
b. Employs prearranged signals IAW the TSOP.		
c. Parks one vehicle at a time during darkness or reduced visibility.		
<ul> <li>d. Employs filtered flashlights during darkness or reduced visibility.</li> <li>e. Employs counter-surveillance measures during reception activities.</li> </ul>		

TASK PERFORMANCE / EVALUATION SUMMARY BLOCK							
ITERATION	1	2	3	4	5	М	TOTAL
TOTAL TASK STEPS EVALUATED							
TOTAL TASK STEPS "GO"							
TRAINING STATUS "GO"/"NO- GO"							

# SUPPORTING INDIVIDUAL TASKS

01-1940.00-1001 01-5767.02-0001Supervise Construction of Obstacles Conduct Electronic Counter-Counter MeasuresSTP 21-II-MQS01-7200.75-0100 031-503-1014Conduct Convoy Operations Identify Chemical Agents Using M8 Detection PaperSTP 21-II-MQS031-503-1015Protect Yourself and Others from NBC Injury/Contamination with the Appropriate Mission-Oriented Protective Posture (MOPP)STP 21-1-SMCT031-503-1020Detect Chemical Agents Using M9 Detector PaperSTP 21-1-SMCT031-503-2020Use and Perform Operator Maintenance on the IM93 or IM147 Dosimeter and PP1578- Series ChargerSTP 21-24-SMCT031-503-3008Implement Mission-Oriented Protective Posture (MOPP)STP 21-24-SMCT031-503-3013Use and Perform Operator Maintenance on the IM74-Series RadiacmeterSTP 21-24-SMCT03-3711.12-0001Implement Operation Security PositionSTP 21-1I-MQS04-1910.11-1002Locate Mines by Probing Analyze TerrainSTP 21-II-MQS04-1910.11-1008Analyze Terrain Camouflage Yourself and Your Individual EquipmentSTP 21-I-MQS052-191-1362Camouflage EquipmentSTP 21-1-SMCT	Task Number	Task Title	References
MeasuresSTP 21-II-MQS01-7200.75-0100Conduct Convoy OperationsSTP 21-II-MQS031-503-1014Identify Chemical Agents Using M8 Detection PaperSTP 21-1-SMCT031-503-1015Protect Yourself and Others from NBC Injury/Contamination with the Appropriate Mission-Oriented Protective Posture (MOPP)STP 21-1-SMCT031-503-1020Detect Chemical Agents Using M9 Detector PaperSTP 21-1-SMCT031-503-2020Use and Perform Operator Maintenance on the IM93 or IM147 Dosimeter and PP1578- Series ChargerSTP 21-24-SMCT031-503-3008Implement Mission-Oriented Protective Posture (MOPP)STP 21-24-SMCT031-503-3013Use and Perform Operator Maintenance on the IM74-Series RadiacmeterSTP 21-24-SMCT03-3711.12-0001Implement Operations Security Camouflage Self, Individual Equipment, and PositionSTP 21-II-MQS04-1910.11-1002Locate Mines by Probing Analyze TerrainSTP 21-I-MQS04-191.1361Camouflage Yourself and Your Individual EquipmentSTP 21-I-MQS052-191-1361Camouflage Yourself and Your Individual EquipmentSTP 21-I-MQS	01-1940.00-1001	Supervise Construction of Obstacles	STP 21-II-MQS
031-503-1014Identify Chemical Agents Using M8 Detection PaperSTP 21-1-SMCT031-503-1015Protect Yourself and Others from NBC Injury/Contamination with the Appropriate Mission-Oriented Protective Posture (MOPP)STP 21-1-SMCT031-503-1020Detect Chemical Agents Using M9 Detector PaperSTP 21-1-SMCT031-503-2020Use and Perform Operator Maintenance on the IM93 or IM147 Dosimeter and PP1578- Series ChargerSTP 21-24-SMCT031-503-3008Implement Mission-Oriented Protective Posture (MOPP)STP 21-24-SMCT031-503-3013Use and Perform Operator Maintenance on the IM74-Series RadiacmeterSTP 21-24-SMCT03-3711.12-0001Implement Operator Maintenance on the IM74-Series RadiacmeterSTP 21-24-SMCT03-3711.12-0001Implement Operations Security PositionSTP 21-24-SMCT04-1910.11-1002Locate Mines by Probing Practice Noise, Light, and Litter Discipline Analyze TerrainSTP 21-1-MQS04-3306.01-0008Analyze Terrain Camouflage Yourself and Your Individual EquipmentSTP 21-1-SMCT	01-5767.02-0001		STP 21-II-MQS
PaperPaper031-503-1015Protect Yourself and Others from NBC Injury/Contamination with the Appropriate Mission-Oriented Protective Posture (MOPP)STP 21-1-SMCT031-503-1020Detect Chemical Agents Using M9 Detector PaperSTP 21-1-SMCT031-503-2020Use and Perform Operator Maintenance on the IM93 or IM147 Dosimeter and PP1578- Series ChargerSTP 21-24-SMCT031-503-3008Implement Mission-Oriented Protective Posture (MOPP)STP 21-24-SMCT031-503-3013Use and Perform Operator Maintenance on the IM74-Series RadiacmeterSTP 21-24-SMCT03-3711.12-0001Implement Operations Security Camouflage Self, Individual Equipment, and PositionSTP 21-1I-MQS04-1910.11-1002Locate Mines by Probing Analyze TerrainSTP 21-I-MQS04-3306.01-0008Analyze Terrain Camouflage Yourself and Your Individual EquipmentSTP 21-I-SMCT	01-7200.75-0100	Conduct Convoy Operations	STP 21-II-MQS
Injury/Contamination with the Appropriate Mission-Oriented Protective Posture (MOPP)031-503-1020Detect Chemical Agents Using M9 Detector PaperSTP 21-1-SMCT031-503-2020Use and Perform Operator Maintenance on the IM93 or IM147 Dosimeter and PP1578- Series ChargerSTP 21-24-SMCT031-503-3008Implement Mission-Oriented Protective Posture (MOPP)STP 21-24-SMCT031-503-3013Use and Perform Operator Maintenance on the IM74-Series RadiacmeterSTP 21-24-SMCT03-3711.12-0001Implement Operations Security Camouflage Self, Individual Equipment, and PositionSTP 21-II-MQS04-1910.11-1002Locate Mines by Probing Practice Noise, Light, and Litter Discipline Gamouflage Yourself and Your Individual EquipmentSTP 21-II-MQS052-191-1361Camouflage Yourself and Your Individual EquipmentSTP 21-II-SMCT	031-503-1014		STP 21-1-SMCT
031-503-1020Detect Chemical Agents Using M9 Detector PaperSTP 21-1-SMCT031-503-2020Use and Perform Operator Maintenance on the IM93 or IM147 Dosimeter and PP1578- Series ChargerSTP 21-24-SMCT031-503-3008Implement Mission-Oriented Protective Posture (MOPP)STP 21-24-SMCT031-503-3013Use and Perform Operator Maintenance on the IM74-Series RadiacmeterSTP 21-24-SMCT03-3711.12-0001Implement Operations Security Camouflage Self, Individual Equipment, and PositionSTP 21-1-MQS04-1910.11-1002Locate Mines by Probing Practice Noise, Light, and Litter Discipline Analyze TerrainSTP 21-1-MQS STP 21-1-MQS052-191-1361Camouflage Yourself and Your Individual EquipmentSTP 21-1-SMCT	031-503-1015	Injury/Contamination with the Appropriate	STP 21-1-SMCT
PaperPaper031-503-2020Use and Perform Operator Maintenance on the IM93 or IM147 Dosimeter and PP1578- Series ChargerSTP 21-24-SMCT031-503-3008Implement Mission-Oriented Protective Posture (MOPP)STP 21-24-SMCT031-503-3013Use and Perform Operator Maintenance on the IM74-Series RadiacmeterSTP 21-24-SMCT03-3711.12-0001Implement Operations Security Camouflage Self, Individual Equipment, and PositionSTP 21-II-MQS04-1910.11-1002Locate Mines by Probing Practice Noise, Light, and Litter Discipline Analyze TerrainSTP 21-I-MQS04-3306.01-0008 052-191-1361Analyze Terrain Camouflage Yourself and Your Individual EquipmentSTP 21-I-SMCT	021 502 1020		STD 24 4 SMCT
the IM93 or IM147 Dosimeter and PP1578- Series Charger031-503-3008Implement Mission-Oriented Protective Posture (MOPP)STP 21-24-SMCT031-503-3013Use and Perform Operator Maintenance on the IM74-Series RadiacmeterSTP 21-24-SMCT03-3711.12-0001Implement Operations SecuritySTP 21-II-MQS04-1910.11-1001Camouflage Self, Individual Equipment, and PositionSTP 21-II-MQS04-1910.11-1002Locate Mines by ProbingSTP 21-II-MQS04-3306.01-0007Practice Noise, Light, and Litter DisciplineSTP 21-I-MQS04-3306.01-0008Analyze TerrainSTP 21-I-MQS052-191-1361Camouflage Yourself and Your Individual EquipmentSTP 21-1-SMCT	031-503-1020		51P 21-1-5WC1
Posture (MOPP)031-503-3013Use and Perform Operator Maintenance on the IM74-Series RadiacmeterSTP 21-24-SMCT03-3711.12-0001Implement Operations SecuritySTP 21-II-MQS04-1910.11-1001Camouflage Self, Individual Equipment, and PositionSTP 21-II-MQS04-1910.11-1002Locate Mines by ProbingSTP 21-II-MQS04-3306.01-0007Practice Noise, Light, and Litter DisciplineSTP 21-I-MQS04-3306.01-0008Analyze TerrainSTP 21-I-MQS052-191-1361Camouflage Yourself and Your IndividualSTP 21-I-SMCT	031-503-2020	the IM93 or IM147 Dosimeter and PP1578-	STP 21-24-SMCT
031-503-3013Use and Perform Operator Maintenance on the IM74-Series RadiacmeterSTP 21-24-SMCT03-3711.12-0001Implement Operations SecuritySTP 21-II-MQS04-1910.11-1001Camouflage Self, Individual Equipment, and PositionSTP 21-II-MQS04-1910.11-1002Locate Mines by ProbingSTP 21-II-MQS04-3306.01-0007Practice Noise, Light, and Litter DisciplineSTP 21-I-MQS04-3306.01-0008Analyze TerrainSTP 21-I-MQS052-191-1361Camouflage Yourself and Your IndividualSTP 21-I-SMCT	031-503-3008	Implement Mission-Oriented Protective	STP 21-24-SMCT
04-1910.11-1001Camouflage Self, Individual Equipment, and PositionSTP 21-I-MQS04-1910.11-1002Locate Mines by ProbingSTP 21-I-MQS04-3306.01-0007Practice Noise, Light, and Litter DisciplineSTP 21-I-MQS04-3306.01-0008Analyze TerrainSTP 21-I-MQS052-191-1361Camouflage Yourself and Your IndividualSTP 21-I-SMCT	031-503-3013	Use and Perform Operator Maintenance on	STP 21-24-SMCT
04-1910.11-1001Camouflage Self, Individual Equipment, and PositionSTP 21-I-MQS04-1910.11-1002Locate Mines by ProbingSTP 21-I-MQS04-3306.01-0007Practice Noise, Light, and Litter DisciplineSTP 21-I-MQS04-3306.01-0008Analyze TerrainSTP 21-I-MQS052-191-1361Camouflage Yourself and Your IndividualSTP 21-I-SMCT	03-3711.12-0001	Implement Operations Security	STP 21-II-MQS
04-3306.01-0007Practice Noise, Light, and Litter DisciplineSTP 21-I-MQS04-3306.01-0008Analyze TerrainSTP 21-I-MQS052-191-1361Camouflage Yourself and Your IndividualSTP 21-I-SMCTEquipmentEquipmentSTP 21-I-SMCT	04-1910.11-1001	Camouflage Self, Individual Equipment, and	STP 21-I-MQS
04-3306.01-0008Analyze TerrainSTP 21-I-MQS052-191-1361Camouflage Yourself and Your IndividualSTP 21-1-SMCTEquipmentEquipmentSTP 21-1-SMCT	04-1910.11-1002	Locate Mines by Probing	STP 21-I-MQS
052-191-1361 Camouflage Yourself and Your Individual STP 21-1-SMCT Equipment	04-3306.01-0007	Practice Noise, Light, and Litter Discipline	STP 21-I-MQS
Equipment	04-3306.01-0008	Analyze Terrain	STP 21-I-MQS
	052-191-1361		STP 21-1-SMCT
	052-191-1362		STP 21-1-SMCT

## SUPPORTING INDIVIDUAL TASKS

Task Number	Task Title	References
052-191-1363	Camouflage Your Defensive Position	STP 21-1-SMCT
071-326-5705	Establish an Observation Post	STP 21-24-SMCT
071-331-0815	Practice Noise, Light, and Litter Discipline	STP 21-1-SMCT
158-300-0030A	Brief to Inform, Persuade, or Direct	STP 21-II-MQS

#### SUPPORTING COLLECTIVE TASKS: NONE

ELEMENTS: HHD PERSONNEL GROUP

COMMAND SECTION

TASK: Conduct Tactical Road Marc ( <u>FM 55-30</u> )	ch (07-2-1123.12-1 (FM 3-11-4)	123)		(F	M 3-11	I-5)		
ITERATION:		1	2	3	4	5	М	(Circle)
COMMANDER	LEADER ASSESSI	MENT:		Т	Р	U		(Circle)

**CONDITIONS:** Time specified in movement order to cross starting point (SP) has arrived. All equipment is uploaded and vehicles are positioned for departure. The route of march is identified. Operations may be performed during daylight or darkness, including blackout conditions. The convoy may go through an urban area. Radio and visual signals are used for march column control. Higher headquarters tactical standing operating procedure (TSOP) and operations order (OPORD) with movement order are available. Map and overlays with checkpoints, release point (RP), and critical points are available. Column may conduct halts during movement. While conducting operations, the unit may encounter terrorist operations and hostile attempts to gain information about friendly forces. Some iterations of this task should be performed in MOPP4.

**TASK STANDARDS:** SP, checkpoints, and RP were crossed at times specified in the movement order or times adjusted on the road movement table by the supporting headquarters. At MOPP4, performance degradation factors reduce convoy speed and may require adjustment of SP, checkpoint, and RP crossing times.

TASK STEPS AND PERFORMANCE MEASURES	GO	NO-GO
<ol> <li>Leaders and soldiers cross SP. (071-326-3013)         <ol> <li>Begin departure with lead vehicle crossing SP at specified time.</li> <li>Verify vehicles have crossed the SP.</li> <li>Forward SP crossing report to the march commander when unit has crossed the SP.</li> </ol> </li> </ol>		
<ul> <li>* 2. Serial commanders report convoy information to the march commander. (01-7200.75-0100, 551-721-3348) <ul> <li>a. Forward checkpoint(s) clearance report as checkpoints are crossed.</li> <li>b. Report all ground sightings that conflict with maps and map overlays.</li> <li>c. Forward enroute NBC information.</li> <li>d. Report all threat sightings using size, activity, location, unit, time and equipment (SALUTE) format.</li> <li>e. Employ correct signal operation instructions (SOI) codes in all transmissions.</li> </ul> </li> </ul>		
<ul> <li>* 3. March commander enforces march discipline. (01-7200.75-0100) <ul> <li>a. Assumes position(s) along march route that provides command presence at points of decision and allows for reaction to changing tactical situation.</li> <li>b. Enforces all movement policies defined in the TSOP and movement order, with emphasis on formations, distances, speeds, passing procedures and halts.</li> <li>c. Adjusts formation distance and speed consistent with NBC conditions.</li> <li>d. Enforces security measures, with emphasis on air guards surveillance, manning of automatic weapons, and concealment of critical cargo.</li> <li>e. Communicates to unit leaders and operators by radio or proper visual signals, any violations of march discipline, security procedures, or changes to current orders.</li> </ul> </li> </ul>		

TASK STEPS AND PERFORMANCE MEASURES	GO	NO-GO
<ul> <li>f. Enforces communication security (COMSEC) measures, including radio silence periods IAW the movement order and SOI.</li> </ul>		
<ul> <li>4. Soldiers employ march discipline. (01-7200.75-0100, 071-326-3013)</li> <li>a. Maintain designated march speed specified in movement order or as prescribed by the march commander.</li> <li>b. Maintain proper vehicle interval as specified in movement order or as adjusted by the march commander.</li> </ul>		
<ul> <li>c. Adjust formation distances and speed consistent with NBC conditions.</li> <li>d. Don eye protection goggles, if driver or passenger is in a vehicle without cover or when windshield is lowered.</li> <li>e. Cross all check points as scheduled.</li> </ul>		
<ul> <li>f. React correctly to march commander's arm/hand signals.</li> <li>g. Maintain surveillance that covers 360 degrees until movement is completed (ground and air).</li> </ul>		
<ul> <li>5. Soldiers conduct scheduled halts. (071-326-3013) <ul> <li>a. Stop column at prescribed time and location.</li> <li>b. Move vehicles off road to positions that provide overhead cover while maintaining the prescribed interval between vehicles.</li> <li>c. Occupy hasty defensive positions facing away from the road (passengers).</li> </ul> </li> </ul>		
<ul> <li>d. Report scheduled halts to higher headquarters.</li> <li>e. Perform during-operation preventive maintenance checks and services (PMCS) on vehicles (operators).</li> <li>f. Inspect vehicle loads for safety and security.</li> <li>g. Begin departure at specified time in the movement order.</li> <li>h. Report resumption of march to higher headquarters.</li> </ul>		
<ul> <li>6. Soldiers conduct unscheduled halts. (071-326-3013)</li> <li>a. Alert march column with prescribed arm/hand signal.</li> <li>b. Report halt and circumstances immediately to the commander.</li> <li>c. Move vehicles off the road while maintaining the prescribed interval between vehicles.</li> </ul>		
<ul> <li>d. Establish 360 degrees surveillance with all personnel prepared to react to sudden attack.</li> <li>e. Coordinate with the supporting activity for repair or recovery of disabled vehicles.</li> <li>f. Resume march as soon as reason for halt is rectified.</li> <li>g. Report resumption of march to higher headquarters.</li> </ul>		
<ul> <li>7. Soldiers convoy at night. (01-7200.75-0100, 551-721-3352) <ul> <li>a. Leaders brief drivers on night conditions.</li> <li>b. Provide visual adjustment period, if march began during daylight.</li> <li>c. Prepare vehicles for blackout conditions IAW TSOP.</li> <li>d. Maintain prescribed interval between vehicles.</li> <li>e. Wear night vision goggles (selected personnel).</li> <li>f. Wear regular eye protection goggles (all other personnel).</li> <li>g. Employ ground guides during poor visibility periods.</li> </ul> </li> </ul>		
<ul> <li>8. Soldiers convoy through an urban area. (01-7200.75-0100, 551-721-3352) <ul> <li>a. Verify all weight, height, and width restrictions along route of march.</li> <li>b. Employ close column formation.</li> <li>c. Obey traffic control directions, unless escorted by military or host-nation police.</li> <li>d. Employ directional guides at all critical intersections.</li> </ul> </li> </ul>		

TASK STEPS AND PERFORMANCE MEASURES	GO	NO-GO
<ul> <li>* 9. Unit leaders report crossing of RP. (01-7200.75-0100, 071-326-3013, 551-721- 3352)</li> </ul>		
<ul> <li>a. Verifies that lead vehicle has crossed RP at specified time.</li> <li>b. Verifies the vehicles have crossed RP.</li> </ul>		
c. Forwards situation report (SITREP) to higher headquarters.		

TASK PERFORMANCE / EVALUATION SUMMARY BLOCK							
ITERATION	1	2	3	4	5	М	TOTAL
TOTAL TASK STEPS EVALUATED							
TOTAL TASK STEPS "GO"							
TRAINING STATUS "GO"/"NO- GO"							

## SUPPORTING INDIVIDUAL TASKS

Task Number	Task Title	References
01-7200.75-0100	Conduct Convoy Operations	STP 21-II-MQS
071-326-3013	Conduct a Tactical Road March	STP 21-24-SMCT
551-721-3348	Perform Duties as Serial/March Unit Commander	STP 21-24-SMCT
551-721-3352	Direct Convoy Defense Operations	STP 21-24-SMCT

## SUPPORTING COLLECTIVE TASKS: NONE

TASK:	Prepare Personnel for Rede ( <u>FM 100-17-5</u> ) (FM 55-10)	eployment (12-7-8014) (FM 100-17)		(F	M 12-6	6)	
	ITERATION:	1	2	3	4	5	(Circle)
	COMMANDER	LEADER ASSESSMENT:		Т	Р	U	(Circle)

**CONDITIONS:** The unit receives a warning order to redeploy to home station. The unit is located in the assembly area (AA) or redeployment assembly area (RAA). Some personnel and administrative actions are initiated in the AA/RAA and completed in the port of embarkation (POE). Transportation to move the unit to SRP facilities is available. The redeployment movement plan is available. Preparation activities for redeployment are performed day or night under all environmental conditions. This task should not be trained in MOPP4.

**TASK STANDARDS:** Redeployment SRP activities were accomplished IAW the redeployment movement plan, SRP schedule, and commander's guidance.

TASK STEPS AND PERFORMANCE MEASURES	GO	NO-GO
<ul> <li>* 1. Commander directs preparation for redeployment. (071-328-5301, 805C-42A-4023, 805C-42A-4031, 805C-PAD-2461) <ul> <li>a. Coordinates with higher headquarters to identify personnel and administrative requirements for redeployment.</li> <li>b. Designates unit advance party representatives and POE team.</li> <li>c. Briefs leaders on personnel and administrative requirements for redeployment.</li> <li>d. Provides personnel and administrative processing schedule guidance to leaders.</li> <li>e. Directs the leaders to develop a processing schedule.</li> <li>f. Forwards list of personnel unable to redeploy to higher headquarters personnel section for guidance.</li> <li>g. Directs personnel to complete personnel and administrative requirements for redeployment.</li> <li>h. Submits final recommendations for awards and decorations (DA Form 638).</li> <li>i. Coordinates with supporting headquarters for personnel and administrative support.</li> </ul> </li> </ul>		
<ul> <li>* 2. Unit leaders supervise redeployment personnel actions. (158-300-0030A, 805C-42A-4023, 805C-42A-4032) <ul> <li>a. Develop unit personnel and administrative processing schedule based on the redeployment movement plan, SRP, and commander's guidance.</li> <li>b. Distribute personnel and administrative processing schedule to unit.</li> <li>c. Monitor personnel and administrative processing to ensure personnel complete actions IAW schedule.</li> <li>d. Prepare passenger manifest.</li> <li>e. Process recommendations for decorations and awards IAW commander's instructions.</li> <li>f. Brief commander on personnel and administrative actions.</li> </ul> </li> </ul>		

TASK STEPS AND PERFORMANCE MEASURES	GO	NO-GO
<ul> <li>* 3. Unit leaders conduct personnel and administrative actions. (158-300-0030A, 805C-42A-4021, 805C-42A-4023, 805C-42A-4031) <ul> <li>a. Brief personnel on personnel and administrative requirements.</li> <li>b. Direct personnel to complete personnel and administrative actions.</li> <li>c. Monitor personnel and administrative processing to ensure personnel complete actions IAW schedule.</li> <li>d. Submit records and reports, award and decoration recommendations, and other personnel actions to the commander for approval.</li> </ul> </li> </ul>		

TASK PERFORMANCE / EVALUATION SUMMARY BLOCK							
ITERATION	1	2	3	4	5		TOTAL
TOTAL TASK STEPS EVALUATED							
TOTAL TASK STEPS "GO"							
TRAINING STATUS "GO"/"NO- GO"							

#### SUPPORTING INDIVIDUAL TASKS

Task Number	Task Title	References
071-328-5301	Inspect Personnel/Equipment	STP 21-24-SMCT
158-300-0030A	Brief to Inform, Persuade, or Direct	STP 21-II-MQS
805C-42A-4021	Review Flow of Personnel Actions	STP 12-42A35-SM-TG
805C-42A-4023	Manage Awards and Decorations	STP 12-42A35-SM-TG
805C-42A-4031	Conduct Soldier Readiness Plan	STP 12-42A35-SM-TG
805C-42A-4032	Monitor Manifesting Procedures	STP 12-42A35-SM-TG
805C-PAD-2461	Maintain Accountability of Personnel (Status Report)	STP 21-24-SMCT

# SUPPORTING COLLECTIVE TASKS: NONE

 
 TASK:
 Perform Redeployment Supply Activities (63-2-8016.12-8016) (<u>FM 100-17-5</u>) (AR 220-10) (AR 700-84) (FM 100-17)

ITERATION:	1	2	3	4	5	(Circle)
COMMANDER/LEADER ASSESSM	IENT:		Т	Р	U	(Circle)

**CONDITIONS:** The unit is preparing for redeployment to home station. Redeployment supply activities are accomplished in the assembly area (AA) and redeployment assembly area (RAA). The tactical standing operating procedures (TSOP), redeployment movement plan, and higher headquarter headquarters redeployment operations order (OPORD) are available. Redeployment supply activities are performed day or night under all environmental conditions. This task should not be trained in MOPP4.

**TASK STANDARDS:** Redeployment supply activities were accomplished IAW the redeployment movement plan, TSOP, higher headquarters redeployment OPORD, and commander's guidance.

TASK STEPS AND PERFORMANCE MEASURES	GO	NO-GO
<ul> <li>* 1. Commander directs redeployment supply activities. (03-5101.00-0284, 03-9001.12-0002, 101-521-3105, 101-521-4104, 101-522-5403, 101-522-5501, 101-522-5506, 101-522-5530, 101-522-5601)</li> <li>a. Identifies vehicles and equipment to be left in-country.</li> <li>b. Identifies vehicles and equipment required to reconstitute the unit before or after redeployment.</li> <li>c. Coordinates with the supply section for issue of vehicles, equipment, and supplies required to reconstitute the unit.</li> <li>d. Identifies supplies and equipment needed to redeploy to home station by reviewing the redeployment movement plan and OPORD, and coordination with the supply section.</li> </ul>		
<ul> <li>e. Directs unit leaders to turn-in vehicles, ammunition, supplies, and equipment to be left in-country.</li> <li>f. Directs unit leaders to provide supply and equipment requests to supply sergeant/specialist.</li> <li>g. Directs supply sergeant/specialist to turn-in excess supplies and equipment IAW TSOP and the supply section's instructions.</li> <li>h. Inspects area and facilities to ensure excess vehicles, equipment, and supplies have been turned in.</li> <li>i. Briefs higher headquarters commander and the supply section on supply status, as required.</li> </ul>		
<ol> <li>Unit and section personnel perform redeployment supply activities. (03-5101.00-0284, 101-521-1151, 101-521-1203, 101-521-2153, 101-521-2161)         <ul> <li>a. Conduct inventory and review the deployment equipment list (DEL) to identify vehicle, supply, and equipment shortages.</li> <li>b. Submit requests for vehicles, supplies, and equipment to supply sergeant IAW TSOP and commander's instructions.</li> </ul> </li> </ol>		

TASK STEPS AND PERFORMANCE MEASURES	GO	NO-GO
<ol> <li>Supply personnel provide logistical support. (101-521-1151, 101-521-2153, 101- 521-3251, 101-521-3252, 101-521-4101, 101-521-4151, 101-522-5355, 101- 522-5515)</li> </ol>		
<ul> <li>Provide a copy of the automated unit equipment list (AUEL) to subordinate elements, as required.</li> </ul>		
<ul> <li>Submit request for supplies and equipment to the supply section IAW TSOP.</li> </ul>		
<ul> <li>Coordinate with supply personnel to resolve or cancel outstanding requisitions.</li> </ul>		
d. Coordinate with commander or supply personnel for transportation and materials handling equipment (MHE) support to turn-in, pick-up, issue, and/or pack ammunition, equipment, and supplies, if necessary.		
<ul> <li>e. Inspect issued vehicles and equipment for serviceability and completeness.</li> <li>f. Issue vehicles, equipment, and supplies to appropriate detachments/sections IAW TSOP and commander's instructions.</li> </ul>		
g. Secure unissued supplies and equipment IAW TSOP.		
<ul> <li>h. Turn-in equipment, supplies, and hazardous material to designated facility, as appropriate.</li> </ul>		
i. Brief commander on supply status.		

TASK PERFORMANCE / EVALUATION SUMMARY BLOCK							
ITERATION	1	2	3	4	5		TOTAL
TOTAL TASK STEPS EVALUATED							
TOTAL TASK STEPS "GO"							
TRAINING STATUS "GO"/"NO- GO"							

# SUPPORTING INDIVIDUAL TASKS

Task Number	Task Title	References
03-5101.00-0284	Inspect Unit Supply Records	STP 21-II-MQS
03-9001.12-0002	Communicate Effectively	STP 21-II-MQS
101-521-1151	Order Supplies and Equipment	STP 10-92Y1-SM
101-521-1203	Issue and Receive Unit Weapons	STP 10-92Y1-SM
101-521-2153	Conduct and/or Assist in Inventorying Supplies and Equipment	STP 10-92Y24-SM-TG
101-521-2161	Request and Turn In Ammunition	STP 10-92Y24-SM-TG
101-521-3105	Direct the Control and Security of Weapons and Ammunition in Unit Storage Area	STP 10-92Y24-SM-TG
101-521-3251	Maintain Manual/Automated Hand Receipt	STP 10-92Y24-SM-TG
101-521-3252	Control/Supervise Property Administration in Unit Supported by Manual/Automated Systems	STP 10-92Y24-SM-TG
101-521-4101	Inspect and Provide Technical Assistance to Units	STP 10-92Y24-SM-TG
101-521-4104	Prepare Material Condition Status Report	STP 10-92Y24-SM-TG
101-521-4151	Compile Logistical Data for Unit Status Report (USR) Worksheet	STP 10-92Y24-SM-TG

## SUPPORTING INDIVIDUAL TASKS

Task Number	Task Title	References
101-522-5355	Coordinate Requirements for Laundry, Bath, Clothing Exchange, and Renovation Support	STP 10-92A35-SM-TG
101-522-5403	Provide Logistics Input for the Administration or Logistics Order	STP 10-92A35-SM-TG
101-522-5501	Evaluate Procedures for Processing Excess or Shortage Reports	STP 10-92A35-SM-TG
101-522-5506	Review the Flow of Requests for Supplies and the Subsequent Return of Supplies to the Using Unit	STP 10-92A35-SM-TG
101-522-5515	Inspect Property Records	STP 10-92A35-SM-TG
101-522-5530	Evaluate Supply Performance Indicators	STP 10-92A35-SM-TG
101-522-5601	Evaluate Logistical Procedures and Provide Technical Assistance as Needed	STP 10-92A35-SM-TG

# SUPPORTING COLLECTIVE TASKS: NONE

TASK: Perform Redeployment	Maintenance (63-2-801	7.12-8	017)				
( <u>FM 100-17-5</u> )	(AR 220-1)			· ·	AR 700-	,	
(AR 750-1)	(DA PAM 738-750	))		`		1 750-35)	
(FM 100-17)	(FM 4-30.3)			(F	-M 55-	10)	
ITERATION	l:	1	2	3	4	5	(Circle)
COMMANE	ER/LEADER ASSESSN	IENT:		Т	Р	U	(Circle)

**CONDITIONS:** The unit is preparing for redeployment to home station. Required tools, equipment, and personnel are available. Maintenance support teams (MST) are available in the assembly area (AA) and redeployment assembly area (RAA). The maintenance standing operating procedure (SOP) is available. The unit is redeploying as part of a higher headquarters redeployment. Redeployment maintenance occurs day or night under all environmental conditions. This task should not be trained in MOPP4.

**TASK STANDARDS:** Redeployment maintenance was accomplished IAW the maintenance SOP and commander's guidance.

TASK STEPS AND PERFORMANCE MEASURES	GO	NO-GO
<ul> <li>* 1. Commander directs redeployment maintenance activities. (01-4965.90-0001, 03-4976.90-0501) <ul> <li>a. Identifies redeployment maintenance requirements.</li> <li>b. Monitors maintenance activities for compliance with the maintenance SOP and commander's guidance.</li> <li>c. Approves the use of controlled exchange when required repair parts are not available.</li> <li>d. Checks material condition status report (MCSR) for accuracy and completeness.</li> <li>e. Forwards MCSR to the supporting S4 section.</li> <li>f. Coordinates with supporting S4 for maintenance support, as required.</li> <li>g. Prioritizes repair of vehicles and equipment.</li> <li>h. Enforces safety procedures.</li> </ul> </li> </ul>		
<ul> <li>* 2. Commander and leaders supervise redeployment maintenance activities. (03-4966.90-0010, 03-5101.00-0283)</li> <li>a. Identify unit operational readiness levels by reviewing vehicle and equipment status reports, preventive maintenance checks and services (PMCS), and redeployment maintenance checks.</li> <li>b. Submit request for controlled exchanges to higher headquarters for approval.</li> <li>c. Designate maintenance personnel to assist MSTs IAW maintenance SOP, supply section, and commander's instructions.</li> <li>d. Verify prescribed load list (PLL) inventory by conducting spot checks.</li> <li>e. Verify completion of repairs by reviewing maintenance records.</li> <li>f. Coordinate with the supporting S4 section to identify status of vehicles and equipment in support maintenance.</li> <li>g. Coordinate with the supporting S4 section for disposition instructions for non-reparable vehicles.</li> </ul>		

TASK STEPS AND PERFORMANCE MEASURES	GO	NO-GO
<ul> <li>h. Brief higher headquarters commander on maintenance status of vehicles and equipment, as required.</li> <li>i. Enforce safety procedures.</li> </ul>		
<ul> <li>3. Soldiers perform organizational maintenance activities. (01-9003.00-0010, 071-328-5301, 551-721-1352)</li> <li>a. Inspect equipment IAW appropriate operator and organizational maintenance technical manuals (TM).</li> <li>b. Record all deficiencies on equipment inspection worksheets.</li> </ul>		
<ul> <li>c. Correct unit-level maintenance deficiencies.</li> <li>d. Forward requests for direct support (DS) maintenance to supporting maintenance facility.</li> <li>e. Request required repair parts from PLL clerk.</li> </ul>		
<ul> <li>f. Repair equipment IAW applicable TM(s).</li> <li>g. Request approval for controlled exchange through motor officer or sergeant when required repair parts are not available.</li> <li>h. Perform controlled exchange IAW motor officer or sergeant's instructions.</li> </ul>		
<ul> <li>i. Perform final inspection to ensure quality control of repairs.</li> <li>j. Conduct inventory of PLL to confirm shortages IAW PLL listing.</li> <li>k. Submit request for PLL replenishment to supporting S4 section, as required.</li> </ul>		
<ul> <li>I. Perform technical inspections of replacement equipment IAW appropriate TMs and manufacturer's instructions.</li> <li>m. Release equipment to appropriate section.</li> <li>n. Employ safety procedures.</li> </ul>		
<ul> <li>4. Soldiers conduct transactions with MSTs. (551-721-1352) <ul> <li>a. Identify vehicles and equipment that require MST support.</li> <li>b. Prepare required documentation for submission to MST.</li> <li>c. Deliver vehicles and equipment to MST.</li> <li>d. Pick up equipment from MST upon notification that repairs are completed.</li> <li>e. Notify owning element to pick up vehicles and equipment.</li> </ul> </li> </ul>		
<ul> <li>* 5. Unit leaders supervise redeployment operator maintenance activities. (03-4966.90-0010)</li> <li>a. Monitor performance of PMCS and redeployment maintenance for compliance with the redeployment movement plan, maintenance SOP, appropriate TM, and commander's guidance.</li> <li>b. Inspect vehicles, weapons, and equipment to ensure compliance with maintenance SOP, appropriate TMs, and commander's guidance.</li> <li>c. Provide input for MCSR to motor officer/NCO, as required.</li> <li>d. Enforce safety procedures.</li> </ul>		
<ul> <li>6. Soldiers perform redeployment operator maintenance. (01-9003.00-0010, 551-721-1352)</li> <li>a. Perform PMCS IAW appropriate TMs.</li> <li>b. Notify supervisor of maintenance problems beyond operator's capabilities.</li> <li>c. Employ safety procedures.</li> </ul>		

TASK PERFORMANCE / EVALUATION SUMMARY BLOCK							
ITERATION	1	2	3	4	5		TOTAL
TOTAL TASK STEPS EVALUATED							
TOTAL TASK STEPS "GO"							
TRAINING STATUS "GO"/"NO- GO"							

#### SUPPORTING INDIVIDUAL TASKS

Task Number	Task Title	References
01-4965.90-0001	Supervise Unit Maintenance Operations	STP 21-II-MQS
03-4966.90-0010	Supervise Preventive Maintenance Checks and Services	STP 21-II-MQS
03-4976.90-0501	Prepare a Material Condition Status Report	STP 21-II-MQS
03-5101.00-0283	Supervise the Maintenance of Unit Prescribed Load List	STP 21-II-MQS
071-328-5301	Inspect Personnel/Equipment	STP 21-24-SMCT
551-721-1352	Perform Vehicle Preventive Maintenance Checks and Services (PMCS)	STP 21-1-SMCT

# SUPPORTING COLLECTIVE TASKS: NONE

**ELEMENTS: S1 SECTION** HHD S2/S3 SECTION S4 SECTION PERSONNEL GROUP COMMAND SECTION **TASK:** Redeploy from a Theater of Operations (12-7-3615) (FM 100-17-5) (AR 600-55) (FM 100-17) (FM 21-60) (FM 21-75) (FM 3-11-4) (FM 3-25.26) (FM 3-11-5) (FM 55-15) (FM 55-30) (FM 7-10) **ITERATION:** 1 2 5 (Circle) 3 4 Т Ρ U **COMMANDER/LEADER ASSESSMENT:** (Circle)

**CONDITIONS:** Order to depart theater of operations has been received. Unit is located in the assembly area. The unit has designated redeployment assembly area (RAA) and sterile areas. All required publications, documentation and higher headquarters guidance are available. An approved request for external support exists. Support agencies/personnel are present and prepared to provide all redeployment services/activities. During redeployment, the unit may encounter terrorist operations and hostile attempts to gain information about friendly forces. This task should not be trained in MOPP4.

**TASK STANDARDS:** Unit moved from the tactical assembly area conducting required enroute processing at the RAA, port of embarkation (POE) and was prepared to move to new area of operations, home station, or demobilization station.

TASK STEPS AND PERFORMANCE MEASURES	GO	NO-GO
<ul> <li>* 1. Commander issues a warning order to subordinate leaders. (01-7300.75-0500, 03-7151.01-0100, 04-3303.02-0039, 052-196-3065, 071-326-0515)</li> <li>a. Issues planning guidance and concept of movement.</li> <li>b. Finalizes detailed movement plans and orders.</li> <li>c. Verifies understanding of order and guidance by having staff and leaders brief-back key portions of the order.</li> </ul>		
<ul> <li>* 2. Leaders prepare for movement. (01-7300.75-0500, 03-0170.01-1005, 04-3303.02-0039, 052-196-3065, 071-326-0515)</li> <li>a. Receive leaders briefing of commander's guidance.</li> <li>b. Account for all personnel and equipment.</li> <li>c. Conduct final inspections of personnel, equipment and loads.</li> <li>d. Review security SOP, movement and safety procedures.</li> <li>e. Report preparation status to the commander.</li> </ul>		
<ul> <li>* 3. Commander issues movement order. (03-7151.01-0100)</li> <li>a. Resolves movement problems.</li> <li>b. Approves staff movement plans.</li> <li>c. Issues movement order to unit leaders.</li> <li>d. Reports status to higher headquarters.</li> </ul>		
<ul> <li>* 4. Leaders issue movement order. (01-7300.75-0500, 03-7151.01-0100, 158-300-0030A)</li> <li>a. Establish time schedule and designated load up time.</li> <li>b. Brief unit and supporting transportation personnel on route, start point (SP), release point (RP), rest stops, critical points, other control measures and movement procedures.</li> </ul>		

TASK STEPS AND PERFORMANCE MEASURES	GO	NO-GO
<ul> <li>c. Issue maps, overlays and movement materials.</li> <li>d. Provide road, security, weather, visibility and safety information.</li> <li>e. Address contingencies for accidents, mechanical failures and other unanticipated actions.</li> </ul>		
<ol> <li>Soldiers conduct movement to RAA in accordance with higher headquarters established directives and procedures. (01-7200.75-0100, 03-7151.00-0002, 03-7151.01-0100, 04-3306.01-0001)         <ul> <li>a. Move from assembly area (AA) crossing start point at the designated time.</li> <li>b. Maintain route, vehicle intervals, rate of march, and convoy security specified in the order or unit SOP.</li> <li>c. Comply with convoy commander guidance provided via radio, visual signals and other techniques.</li> <li>d. Halt at designated intervals to rest drivers, inspect loads and vehicles, eat and perform personal hygiene.</li> <li>e. Maintain appropriate level of convoy security.</li> <li>f. Provide enroute status reports to convoy control agencies, the RAA and higher headquarters.</li> </ul> </li> </ol>		
<ul> <li>6. Soldiers occupy RAA. (03-0170.01-1005)</li> <li>a. Link up with advance party.</li> <li>b. Establish unit area.</li> <li>c. Account for all personnel, equipment and supplies.</li> <li>d. Establish local security.</li> <li>e. Report arrival to higher headquarters and the RAA commander.</li> </ul>		
<ul> <li>* 7. Leaders conduct RAA processing as directed by higher headquarters. (01-7200.75-0100, 03-0170.01-1005) <ul> <li>a. Send advance party to POE.</li> <li>b. Maintain soldier accountability.</li> <li>c. Coordinate soldier orientation and information briefings.</li> <li>d. Prepare supplies and equipment for turn in and movement, as necessary.</li> <li>e. Turn in excess vehicles and equipment as directed by higher headquarters.</li> <li>f. Position vehicles and equipment for loading.</li> <li>g. Reload unit containers in accordance with higher headquarters instructions.</li> <li>h. Move to POE.</li> </ul> </li> </ul>		
<ul> <li>8. Soldiers arrive at POE. (03-0170.01-1005)</li> <li>a. Link up with advance party.</li> <li>b. Occupy designated unit area.</li> <li>c. Account for all personnel, equipment, and supplies.</li> <li>d. Establish local security.</li> <li>e. Report arrival to higher headquarters and the POE commander.</li> </ul>		
<ul> <li>* 9. Leaders conduct POE processing. (03-0170.01-1005, 158-300-0030A)</li> <li>a. Brief unit on situation.</li> <li>b. Inspect personnel and equipment to insure that requirements for movement are satisfied.</li> <li>c. Ensure personnel, equipment and vehicles are loaded as directed.</li> </ul>		
<ul> <li>*10. Leaders conduct enroute activities. (03-0170.01-1005, 158-300-0030A)</li> <li>a. Brief mission.</li> <li>b. Accomplish training as required.</li> <li>c. Maintain personnel accountability.</li> </ul>		
*11. Leaders conduct port of debarkation (POD) processing. (03-0170.01-1005)		

TASK STEPS AND PERFORMANCE MEASURES	GO	NO-GO
a. Assemble personnel for accountability and receipt of initial instructions.		
<li>b. Assemble equipment and vehicles at designated location.</li>		
<ul> <li>Accomplish activities directed by POD representatives.</li> </ul>		
<ol> <li>Inform higher headquarters that unit is prepared to move.</li> </ol>		

TASK PERFORMANCE / EVALUATION SUMMARY BLOCK							
ITERATION	1	2	3	4	5		TOTAL
TOTAL TASK STEPS EVALUATED							
TOTAL TASK STEPS "GO"							
TRAINING STATUS "GO"/"NO- GO"							

#### SUPPORTING INDIVIDUAL TASKS

Task Number	Task Title	References
01-7200.75-0100	Conduct Convoy Operations	STP 21-II-MQS
01-7300.75-0500	Plan Convoy Operations	STP 21-II-MQS
03-0170.01-1005	Perform Wartime Strength Accounting at Unit	STP 21-II-MQS
	Level	
03-7151.00-0002	Supervise Unit Movement Operations	STP 21-II-MQS
03-7151.01-0100	Prepare/Execute Unit Movement Plans	STP 21-II-MQS
04-3303.02-0039	Plan and Execute a Route	STP 21-II-MQS
04-3306.01-0001	Control Movement Techniques	STP 21-I-MQS
052-196-3065	Prepare a Route Reconnaissance Overlay	STP 21-24-SMCT
071-326-0515	Select a Movement Route Using a Map	STP 21-24-SMCT
158-300-0030A	Brief to Inform, Persuade, or Direct	STP 21-II-MQS

#### SUPPORTING COLLECTIVE TASKS: NONE

# **TASK:** Perform Home Station Activities for Redeployment (63-2-8022.12-8022) (<u>FM 100-17</u>)

ITERATION:	1	2	3	4	5	(Circle)
COMMANDER/LEADER ASSESSM	IENT:		Т	Р	U	(Circle)

**CONDITIONS:** The unit main body arrives at home station. The unit receives notification of equipment arrival by ship from the installation transportation officer (ITO) or Theater Army Movement Control Agency/Movement Control Team (TAMCA/MCT). Performance of home station activities occurs day or night under all environmental conditions. During the conduct of home station activities, the unit may encounter terrorist attacks and hostile attempts to gain information about friendly forces. This task should not be trained in MOPP4.

**TASK STANDARDS:** Home station activities were accomplished IAW the redeployment movement plan and commander's instructions.

TASK STEPS AND PERFORMANCE MEASURES	GO	NO-GO
<ul> <li>* 1. Commander directs home station activities. (03-5101.00-0282) <ul> <li>a. Coordinates with higher HQ to identify requirements prior to arrival of equipment.</li> <li>b. Directs personnel to complete redeployment requirements based on the redeployment movement plan and higher HQ commander's instructions.</li> <li>c. Coordinates with higher HQ, ITO, or TAMCA/MCT to identify unit's POD requirements for returning equipment.</li> <li>d. Designates an equipment reception team to receive vehicles and equipment at SPOD.</li> <li>e. Directs personnel to inventory, clean, and inspect vehicles, equipment, weapons, and personal gear as it is redeployed to home station.</li> <li>f. Coordinates with higher HQ for guidance on reception activities.</li> <li>h. Approves after action reports.</li> <li>i. Briefs unit on reception activities.</li> </ul> </li> </ul>		
<ol> <li>Unit leaders perform home station personnel and administrative actions.         <ul> <li>a. Debrief personnel IAW commander's instructions.</li> <li>b. Coordinate reception activities IAW commander's guidance.</li> <li>c. Consolidate unit after action reports.</li> <li>d. Prepare after action reports IAW the redeployment movement plan and commander's instructions.</li> <li>e. Submit after action reports to commander for approval.</li> <li>f. Distribute after action reports IAW the redeployment movement plan and commander's instructions.</li> <li>g. Maintain after action reports and records IAW the redeployment movement plan and commander's instructions.</li> </ul> </li> </ol>		
<ol> <li>Unit personnel perform home station supply activities. (03-5101.00-0002, 03- 5101.00-0004, 101-521-1151, 101-521-1154, 101-521-1155, 101-521-1156, 101-521-2153, 101-521-2252)</li> </ol>		

TASK STEPS AND PERFORMANCE MEASURES	GO	NO-GO
<ul> <li>a. Turn in float and replacement equipment IAW commander's instructions.</li> <li>b. Inspect weapons, basic loads, and CTA items for accountability and serviceability.</li> </ul>		
<ul> <li>* 4. Unit leaders supervise home station activities.</li> <li>a. Inspect vehicles, equipment, weapons, and personal gear for accountability and compliance with the redeployment movement plan and maintenance SOP, and commander's instructions.</li> <li>b. Direct personnel to correct deficiencies in vehicles, equipment, weapons, and personal gear, as required.</li> <li>c. Submit after action reports to unit HQ IAW commander's instructions.</li> <li>5. Unit personnel perform home station activities. (071-328-5301, 551-721-1352)</li> <li>a. Complete redeployment personnel and administrative requirements based on the redeployment movement plan and commander's instructions.</li> </ul>		
<ul> <li>b. Inventory, clean, and inspect vehicles, equipment, weapons, and personal gear IAW the redeployment movement plan, maintenance SOP, and commander's instructions.</li> </ul>		

TASK PERFORMANCE / EVALUATION SUMMARY BLOCK								
ITERATION 1 2 3 4 5 TOTAL							TOTAL	
TOTAL TASK STEPS EVALUATED								
TOTAL TASK STEPS "GO"								
TRAINING STATUS "GO"/"NO-GO"								

# SUPPORTING INDIVIDUAL TASKS

Task Number	Task Title	References
03-5101.00-0002	Inspect the Storage of Supplies, Weapons, and Equipment	STP 10-92Y24-SM-TG
03-5101.00-0004	Conduct Inventories of Supplies, Weapons and Equipment	STP 10-92Y24-SM-TG
03-5101.00-0282	Direct the Storage of Unit Supplies, Weapons, Equipment, and Ammunition	STP 10-92Y24-SM-TG
071-328-5301	Inspect Personnel/Equipment	STP 21-24-SMCT
101-521-1151	Order Supplies and Equipment	STP 10-92Y1-SM
101-521-1154	Receive Supplies and Equipment	STP 10-92Y1-SM
101-521-1155	Issue Supplies and Equipment	STP 10-92Y1-SM
101-521-1156	Store Selected Supplies and Equipment	STP 10-92Y1-SM
101-521-2153	Conduct and/or Assist in Inventorying Supplies and Equipment	STP 10-92Y24-SM-TG
101-521-2252	Prepare Equipment Transfer, Loss, or Gain Report	STP 10-92Y24-SM-TG
551-721-1352	Perform Vehicle PMCS	STP 21-1-SMCT

### SUPPORTING COLLECTIVE TASKS: NONE

TASK:	Conduct De	mobilization A	ctivities (63-2-802	24.12-8024	)				
	( <u>FM 100-17</u> )		(AR 600-55)			(F	FM 12-6	5)	
	(FM 21-60)		(FM 21-75)			(F	FM 3-25	5.26)	
	(FM 55-15)		(FM 55-30)			(F	FM 7-10	))	
		ITERATION:		1	2	3	4	5	(Circle)
		COMMANDE	R/LEADER ASSE	SSMENT:		Т	Р	U	(Circle)

**CONDITIONS:** Unit has been ordered to demobilize. All assigned personnel are present at the demobilization station. All demobilization station support agency representatives are present and prepared to support the unit. This task should not be trained in MOPP4.

**TASK STANDARDS:** Unit conducted all required demobilization processing and arrived safely at home station.

TASK STEPS AND PERFORMANCE MEASURES	GO	NO-GO
<ul> <li>* 1. Commander directs unit to prepare for demobilization activities. (158-300-0030A, 805C-42A-4051)         <ul> <li>a. Assembles unit.</li> <li>b. Briefs members on demobilization requirements and procedures.</li> </ul> </li> </ul>		
<ul> <li>* 2. Unit leaders coordinate outprocessing with demobilization station. (04-3303.02-0039, 805C-42A-4051) <ul> <li>a. Establish outprocessing schedule in conjunction with demobilization station.</li> <li>b. Provide time schedules to personnel.</li> <li>c. Initiate outprocessing activities.</li> <li>d. Inspect for compliance with published schedules.</li> <li>e. Coordinate transportation requirements.</li> <li>f. Verify proper completion of all demobilization outprocessing.</li> </ul> </li> </ul>		
<ul> <li>* 3. Commander issues warning order for movement to home station to subordinate leaders. (03-7151.01-0100, 04-3303.02-0039, 158-300-0030A)</li> <li>a. Issues planning guidance and concept of movement.</li> <li>b. Finalizes detailed movement plans and orders.</li> <li>c. Verifies understanding of order and guidance by having leaders brief back key portions of the order.</li> </ul>		
<ul> <li>* 4. Leaders prepare for movement. (071-328-5301)</li> <li>a. Provide commander's guidance to soldiers.</li> <li>b. Account for all personnel and equipment.</li> <li>c. Initiate final inspections of personnel, equipment, and loads.</li> <li>d. Review SOP for movement and safety procedures.</li> <li>e. Report status to commander.</li> </ul>		
<ul> <li>* 5. Commander issues movement order. (01-7200.75-0100, 03-7151.00-0002, 158- 300-0030A)</li> <li>a. Issues movement order to unit leaders.</li> <li>b. Resolves movement problems.</li> </ul>		

TASK STEPS AND PERFORMANCE MEASURES	GO	NO-GO
<ul> <li>* 6. Unit leaders issue movement order. (01-7300.75-0500, 158-300-0030A) <ul> <li>a. Establish time schedule.</li> <li>b. Designate load up time.</li> <li>c. Brief unit and supporting transportation personnel on route, start point, release point, rest stops, critical points, other control measures, and movement procedures.</li> <li>d. Issue maps, overlays, and movement materials.</li> <li>e. Provide road, weather, visibility, and safety information.</li> <li>f. Address contingencies for accidents, mechanical failures, and other unanticipated actions.</li> </ul> </li> </ul>		
<ul> <li>7. Unit conducts movement. (01-7200.75-0100, 03-7151.00-0002, 551-721-4326) <ul> <li>a. Crosses start point at the designated time.</li> <li>b. Maintains route, vehicle intervals and rate of march specified in the order or unit SOP.</li> <li>c. Complies with commander's guidance provided via radio, visual signals and other techniques.</li> <li>d. Halts at designated intervals to rest drivers, inspect loads and vehicles, eat and perform personal hygiene.</li> <li>e. Maintains appropriate level of convoy security.</li> <li>f. Provides enroute status reports to convoy control agencies, the demobilization station, and higher headquarters.</li> </ul> </li> </ul>		
<ul> <li>8. Unit arrives at home station. (071-328-5301, 805C-42A-4051)</li> <li>a. Accounts for all personnel and equipment.</li> <li>b. Secures vehicles, equipment, and supplies.</li> <li>c. Conducts final assembly/demobilization ceremony and briefings.</li> </ul>		

TASK PERFORMANCE / EVALUATION SUMMARY BLOCK							
ITERATION	1	2	3	4	5		TOTAL
TOTAL TASK STEPS EVALUATED							
TOTAL TASK STEPS "GO"							
TRAINING STATUS "GO"/"NO-GO"							

## SUPPORTING INDIVIDUAL TASKS

Task Number	Task Title	References
01-7200.75-0100	Conduct Convoy Operations	STP 21-II-MQS
01-7300.75-0500	Plan Convoy Operations	STP 21-II-MQS
03-7151.00-0002	Supervise Unit Movement Operations	STP 21-II-MQS
03-7151.01-0100	Prepare/Execute Unit Movement Plans	STP 21-II-MQS
04-3303.02-0039	Plan and Execute a Route	STP 21-II-MQS
071-328-5301	Inspect Personnel/Equipment	STP 21-24-SMCT
158-300-0030A	Brief to Inform, Persuade, or Direct	STP 21-II-MQS
551-721-4326	Perform Duties as Convoy Commander	STP 21-24-SMCT
805C-42A-4051	Manage Demobilization Procedures	STP 12-42A35-SM-TG

## SUPPORTING COLLECTIVE TASKS: NONE

# OPFOR TASKS AND STANDARDS: NONE

ELEMENTS: HHD PERSONNEL GROUP COMMAND SECTION

<b>TASK:</b> Defend March Elements ( <u>FM 21-75</u> ) (FM 55-30)	(12-7-4028) (FM 4-25.11) (FM 6-30)			(F	M 44-8	3)		
ITERATION	:	1	2	3	4	5	Μ	(Circle)

COMMANDER/LEADER ASSESSMENT:	Т	Р	U	(Circle)

**CONDITIONS:** Threat forces attack the march column. Unit personnel are conducting a tactical road march. The threat is capable of launching ground, air, and indirect fire attacks. The march column has radio communications with higher headquarters. Close air support (CAS) sorties and indirect fire support have been allocated, but with low priority. Pyrotechnics are available for signaling and marking locations. Unit tactical standing operating procedure (TSOP) is available. Some iterations of this task should be performed in MOPP4.

**TASK STANDARDS:** Attacks were repelled by proper immediate action techniques and march was resumed IAW movement order and TSOP. At MOPP4, performance degradation factors reduce firing effectiveness.

TASK STEPS AND PERFORMANCE MEASURES	GO	NO-GO
<ul> <li>* 1. Commander supervises reaction to sniper fire. (551-721-3352)</li> <li>a. Locates approximate location of sniper incident on map from march element reports.</li> <li>b. Directs march elements under attack to employ correct actions as prescribed in the TSOP and movement order.</li> <li>c. Provides instructions to follow-on march elements.</li> <li>d. Forwards incident report to higher HQ.</li> </ul>		
<ul> <li>2. Soldiers take action against sniper fire. (071-311-2007, 071-312-3031, 071-331-0803) <ul> <li>a. Report sniper fire to commander immediately upon contact.</li> <li>b. Return fire immediately that kills snipers or suppresses their fire (designated personnel only).</li> <li>c. Increase column rate of march to clear the area.</li> </ul></li></ul>		
<ul> <li>* 3. Commander supervises defense against ambush, road blocked or road not blocked. (03-2830.00-6003, 04-3303.01-0019, 061-283-6003, 551-721-3352)</li> <li>a. Identifies location of ambush site on map with map overlay.</li> <li>b. Provides instructions on halt points and security requirements to all march elements.</li> <li>c. Forwards initial incident report to higher HQ.</li> <li>d. Directs concentrated fire at threat positions.</li> <li>e. Directs the march element ahead and march element following to organize security teams to attack flanks of threat ambush party.</li> <li>f. Maintains constant communications with all march elements engaging threat to immediately make adjustments to tactical situation.</li> <li>g. Forwards subsequent situation reports (SITREP) to operations as situation changes.</li> <li>h. Requests immediate CAS and/or indirect fire support from supporting activity.</li> <li>i. Directs use of pyrotechnics for signaling or marking areas.</li> <li>j. Directs actions of elements under attack to clear kill zone.</li> </ul>		

TASK STEPS AND PERFORMANCE MEASURES	GO	NO-GO
<ul> <li>4. Soldiers defend against ground ambush (road not blocked). (071-311-2007, 071-331-0803, 551-721-3352, 878-920-1002) <ul> <li>a. Report ambush to commander immediately upon contact.</li> <li>b. Identify threat locations.</li> <li>c. Return fire immediately that kills threat or suppresses their fire (personnel not driving).</li> <li>d. Stop vehicles that are not in kill zone.</li> <li>e. Increase rate of march until out of kill zone for vehicles in kill zone.</li> <li>f. Keep roadway clear by pushing disabled vehicles aside.</li> <li>g. Organize security elements of soldiers not in kill zone (senior member present).</li> <li>h. Direct fire and maneuver of security elements to allow remaining vehicles to pass through kill zone (senior member present).</li> <li>i. Forward SITREP to commander.</li> </ul> </li> </ul>		
<ul> <li>5. Soldiers defend against ground attack (road blocked). (071-311-2007, 071-312-3031, 071-326-0503, 071-326-0513, 071-331-0803, 551-721-3352, 878-920-1002) <ul> <li>a. Report ambush to commander immediately upon contact.</li> <li>b. Dismount vehicles on opposite side of direction of ambush.</li> <li>c. Return fire immediately which kills threat or suppresses their fire (soldiers in kill zone).</li> <li>d. Take up firing positions while awaiting orders (soldiers not in kill zone).</li> <li>e. Organize security elements of soldiers not in kill zone (senior member present).</li> <li>f. Direct fire and maneuver of security elements to allow removal of road block (senior member present).</li> <li>g. Forward SITREP to commander.</li> </ul> </li> </ul>		
<ul> <li>* 6. Commander requests indirect fire support. (03-2830.00-6003, 061-283-6003, 441-091-3001, 551-721-3352)</li> <li>a. Coordinates target reference points (TRP) along march route with supporting indirect fire activity.</li> <li>b. Requests fire support IAW instructions in the movement order.</li> <li>c. Identifies grid direction to threat location.</li> <li>d. Identifies threat target location using grid coordinates or shift from a known point.</li> <li>e. Transmits call for fire in proper sequence.</li> <li>f. Transmits fire adjustments information in proper sequence to the fire support element, if an "Adjust" fire mission.</li> <li>g. Transmits "end of mission" and surveillance report if fire was sufficient.</li> </ul>		
<ul> <li>* 7. Commander requests CAS. (061-283-6003, 551-721-3352)</li> <li>a. Verifies threat positions.</li> <li>b. Requests CAS by means prescribed in movement order.</li> <li>c. Supervises preparation of unit personnel for friendly strike.</li> <li>d. Directs marking of friendly unit locations with prescribed colored smoke.</li> <li>e. Communicates strike effectiveness with higher HQ.</li> </ul>		
<ul> <li>* 8. Commander supervises reorganization after attack. (03-4995.90-0010, 04-8310.00-1016, 081-831-0101, 081-831-1000, 081-831-1005, 081-831-1016, 081-831-1017, 081-831-1042, 551-721-3352)</li> <li>a. Identifies status of all personnel, equipment, and cargo through march elements reports.</li> </ul>		

TASK STEPS AND PERFORMANCE MEASURES	GO	NO-GO
<ul> <li>b. Coordinates requirements within march elements for load transfer, vehicle repairs, GRREG, medical evacuation, and resupply.</li> <li>c. Requests emergency destruction authorization from higher HQ for items that are not reparable.</li> <li>d. Forwards SITREP to higher HQ.</li> </ul>		
<ul> <li>9. Soldiers reorganize after the attack. (03-4995.90-0010, 03-5104.00-0007, 03-5104.00-0026, 04-8310.00-1016, 081-831-0101, 081-831-1000, 081-831-1005, 081-831-1016, 081-831-1017, 081-831-1042, 805C-PAD-2060) <ul> <li>a. Reestablish chain of command.</li> <li>b. Maintain perimeter security.</li> <li>c. Redistribute/issue ammo.</li> <li>d. Treat casualties.</li> </ul> </li> <li>NOTE: See task 08-2-0003.12-0003 for casualty treatment procedures.</li> <li>e. Request medical evacuation (MEDEVAC) support.</li> <li>f. Secure landing zone, if MEDEVAC is required.</li> <li>g. Transport all casualties.</li> <li>NOTE: See task 08-2-C316.12-C316 for procedures for transporting casualties.</li> <li>h. Report casualties.</li> <li>i. Confirm casualty report.</li> <li>j. Assess damage to vehicles and cargo to determine operability and reparability.</li> <li>k. Remove critical items from unrecoverable vehicles.</li> <li>l. Perform graves registration (GRREG) functions.</li> <li>m. Request emergency destruction of vehicles and equipment from commander.</li> <li>n. Resume march.</li> </ul>		

TASK PERFORMANCE / EVALUATION SUMMARY BLOCK							
ITERATION	1	2	3	4	5	М	TOTAL
TOTAL TASK STEPS EVALUATED							
TOTAL TASK STEPS "GO"							
TRAINING STATUS "GO"/"NO-GO"							

# SUPPORTING INDIVIDUAL TASKS

Task Title	References
Adjust Indirect Fire	STP 21-I-MQS
Direct Vehicle and Equipment Recovery	STP 21-II-MQS
•	
	STP 21-II-MQS
Plan Graves Registration Support	STP 21-II-MQS
Use a Map Overlay	STP 21-I-MQS
Request Aeromedical Evacuation	STP 21-II-MQS
Adjust Indirect Fire	STP 21-24-SMCT
Engage Targets With an M16A1 or M16A2	STP 21-1-SMCT
Engage Targets with an M60 Machine Gun	STP 21-1-SMCT
Move Over, Through, or Around Obstacles	STP 21-1-SMCT
Select Temporary Fighting Positions	STP 21-1-SMCT
Report Enemy Information	STP 21-1-SMCT
Request Medical Evacuation	STP 21-24-SMCT
	Adjust Indirect Fire Direct Vehicle and Equipment Recovery Operations Supervise Graves Registration Support Plan Graves Registration Support Use a Map Overlay Request Aeromedical Evacuation Adjust Indirect Fire Engage Targets With an M16A1 or M16A2 Engage Targets with an M60 Machine Gun Move Over, Through, or Around Obstacles Select Temporary Fighting Positions Report Enemy Information

# SUPPORTING INDIVIDUAL TASKS

Task Number	Task Title	References
081-831-1000	Evaluate a Casualty	STP 21-1-SMCT
081-831-1005	Perform First Aid to Prevent or Control Shock	STP 21-1-SMCT
081-831-1016	Put On a Field or Pressure Dressing	STP 21-1-SMCT
081-831-1017	Put On a Tourniquet	STP 21-1-SMCT
081-831-1042	Perform Mouth-To-Mouth Resuscitation	STP 21-1-SMCT
441-091-3001	Direct Unit Air Defense	STP 21-24-SMCT
551-721-3352	Direct Convoy Defense Operations	STP 21-24-SMCT
805C-PAD-2060	Report Casualties	STP 21-24-SMCT
878-920-1002	Recognize Friendly and Threat Armored	STP 21-1-SMCT
	Vehicles and Aircraft	

#### SUPPORTING COLLECTIVE TASKS: NONE

#### **OPFOR TASKS AND STANDARDS**

**TASK:** Conduct Deliberate Convoy Ambush (12-OPFOR-1004)

**CONDITION:** OPFOR element is operating along a primary enemy convoy route. OPFOR intelligence reports an enemy element will conduct a road march along the route, arriving at an ambush site in approximately 30 minutes. OPFOR capabilities include automatic weapons, anti-armor weapons, mines, and non-conventional weapons to include car bombs and suicide bombers. Complete destruction of the march element has been ordered.

**STANDARD:** 1. Prepare ambush site before arrival of the enemy element. 2. Surprise enemy element. 3. Force the element to halt in the kill zone. 4. Initiate ambush. 5. Kill, wound, or capture enemy personnel and destroy all vehicles and equipment. 6. Engage all enemy reinforcements and security elements. 7. Sustain minor casualties. 8. Consolidate and withdraw from the area, on order. 9. Report all specified priority intelligence requirement (PIR) and other intelligence requirements.

TASK: Conduct Hasty Ambush (12-OPFOR-1003)

**CONDITION:** A conventional or non-conventional OPFOR element spots an enemy convoy moving on a nearby route, and is directed to engage it.

**STANDARD:** 1. Prepare ambush site before arrival of enemy element. 2. Conduct conventional or nonconventional surprise ambush. 3. Inflict modest casualties within designated kill zone. 4. Inflict heavy damage to vehicles and equipment within the designated kill zone. 5. Delay enemy march element(s) from reaching its specified destination for a specified period. 6. Withdraw, on order. 7. Sustain minimum casualties. 8. Report actions to superiors.

TASK: Conduct Sniper Operations (12-OPFOR-1005)

**CONDITION:** OPFOR regular, irregular, sympathizer, and terrorist snipers are operating in the area. They are properly equipped and have freedom to operate around friendly areas and along primary road networks. They have been ordered to engage specific enemy targets.

**STANDARD:** 1. Set up well-concealed location(s). 2. Engage vehicle drivers, personnel, and other directed targets. 3. Kill or wound selected target(s). 4. Prevent position from being discovered by enemy forces. 5. Evacuate the area without being spotted. 6. Report results to appropriate chain of command.

ELEMENTS: PERSONNEL GROUP COMMAND SECTION HHD S1 SECTION S2/S3 SECTION S4 SECTION

 TASK: Cross a Chemically Contaminated Area (03-3-C226.12-C226) (<u>FM 3-11-4</u>) (FM 3-11) (FM 3-11-3) (FM 3-11-5) (FM 3-6)
 (FM 3-11-3) (FM 3-6)

 ITERATION: 1M 2M 3M 4M 5M (Circle)

# COMMANDER/LEADER ASSESSMENT: T P U (Circle)

**CONDITIONS:** Unit is enroute to a new location in support of forces engaged in military operations. A general route is established and bypassing cannot occur without mission degradation. The unit has received directions to cross the contaminated area. While conducting operations, the unit may encounter terrorist operations and hostile attempts to gain information about friendly forces. This task is always performed in MOPP4.

**TASK STANDARDS:** The unit crossed the chemically contaminated area using the best route possible based on contamination avoidance principles. The unit implemented all measures required by standing operating procedures (SOP) to minimize personnel and equipment contamination. Conducted needed decontamination of personnel and equipment after crossing.

TASK STEPS AND PERFORMANCE MEASURES	GO	NO-GO
<ul> <li>* 1. Leaders select a route. (031-503-3004, 071-329-1005)</li> <li>a. Use NBC 5 report (chemical) and/or recon reports to select a route.</li> <li>b. Select route that minimizes exposure consistent with the mission.</li> <li>c. Obtain route clearance and approval, if applicable.</li> </ul>		
<ol> <li>Leaders and soldiers prepare for crossing the area. (031-503-1008, 031-503-1012, 031-503-1014, 031-503-1030, 031-503-1031, 031-503-3004, 04-3303.02-0040, 04-3306.01-0003, 071-329-1005)         <ul> <li>Assume MOPP4 for crossing the area.</li> <li>Ensure all drivers, vehicle commanders, and leaders know route of march and/or have strip maps.</li> <li>Place externally stored equipment inside or cover with available material.</li> <li>Attach M9 detector paper to personnel and vehicles to provide warning of contamination.</li> </ul> </li> </ol>		
<ul> <li>3. Soldiers cross the area. (031-503-1008, 031-503-1012, 031-503-1031, 04-3306.01-0003) <ul> <li>a. Avoid low ground, overhanging branches, and brush to the extent allowed by the tactical situation.</li> <li>b. Conduct dismounted movement, if necessary, as rapidly as possible.</li> <li>c. Notify higher HQ when the crossing was completed.</li> </ul> </li> </ul>		
<ul> <li>4. Soldiers exit the contaminated area. (081-831-1054, 081-833-0083, 081-833-0084, 081-833-0085, 081-833-0086, 805C-PAD-2060) <ul> <li>a. Check for casualties.</li> <li>b. Report casualties (if applicable).</li> <li>c. Conduct necessary decontamination.</li> <li>d. Transport casualties, if necessary.</li> <li>e. Continue the mission.</li> </ul> </li> </ul>		

TASK STEPS AND PERFORMANCE MEASURES	GO	NO-GO
<ul> <li>* 5. Leaders request additional decontamination support, if applicable.</li> <li>a. Notify higher HQ of decontamination support requirements.</li> <li>b. Identify the type of decontamination operations required.</li> <li>c. Notify higher HQ when decontamination operations are complete.</li> </ul>		

TASK PERFORMANCE / EVALUATION SUMMARY BLOCK								
ITERATION	1M	2M	3M	4M	5M		TOTAL	
TOTAL TASK STEPS EVALUATED								
TOTAL TASK STEPS "GO"								
TRAINING STATUS "GO"/"NO- GO"								

## SUPPORTING INDIVIDUAL TASKS

Task Number	Task Title	References
031-503-1008	Protect Yourself From Chemical and	STP 21-1-SMCT
	Biological Injury/Contamination While Eliminating Body Waste When Wearing	
	MOPP4	
031-503-1012	Protect Yourself from Chemical and Biological	STP 21-1-SMCT
	Injury/Contamination Using Your M24 or M25- Series Protective Mask With Hood	
031-503-1014	Identify Chemical Agents Using M8 Detection	STP 21-1-SMCT
	Paper	
031-503-1030	Prepare the Chemical Agent Monitor for	STP 21-1-SMCT
	Operation	
031-503-1031	Use the Chemical Agent Monitor	STP 21-1-SMCT
031-503-3004	Supervise Crossing of a Contaminated Area	STP 21-24-SMCT
04-3303.02-0040	Navigate with a Compass and Map	STP 21-II-MQS
04-3306.01-0003	Move Over, Through, or Around Obstacles (Except Minefields)	STP 21-I-MQS
071-329-1005	Determine a Location on the Ground by	STP 21-1-SMCT
	Terrain Association	
081-831-1054	Transport Casualties	STP 21-1-SMCT
081-833-0083	Treat a Nerve Agent Casualty in the Field	STP 8-91W15-SM-TG
081-833-0084	Treat a Blood Agent Casualty in the Field	STP 8-91W15-SM-TG
081-833-0085	Treat a Choking Agent Casualty in the Field	STP 8-91W15-SM-TG
081-833-0086	Treat a Blister Agent Casualty (Mustard,	STP 8-91W15-SM-TG
	Lewisite, Phosgene Oxime) in the Field	
805C-PAD-2060	Report Casualties	STP 21-24-SMCT

# SUPPORTING COLLECTIVE TASKS: NONE

# OPFOR TASKS AND STANDARDS: NONE

#### ELEMENTS: PERSONNEL GROUP COMMAND SECTION HHD

TASK: Cross a Radiolog	ically Contaminated Area	(03-3-C208.12-C208)	
( <u>FM 3-11-3</u> ) (FM 3-11-5)	(FM 3-11)	(FM 3-11-4)	

ITERATION:	1	2	3	4	5	М	(Circle)
COMMANDER/LEADER ASSESSM	IENT:		Т	Р	U		(Circle)

**CONDITIONS:** The unit receives orders to prepare for crossing a radiologically contaminated area. Approximate boundaries of the area are known or marked. While conducting operations, the unit may encounter terrorist operations and hostile attempts to gain information about friendly forces. Some iterations of this task should be performed in MOPP4.

**TASK STANDARDS:** Personnel crossed the contaminated area by the shortest, fastest route available without receiving radiation casualties or spreading contamination. At MOPP4, performance degradation factors increase time required to complete crossing.

TASK STEPS AND PERFORMANCE MEASURES	GO	NO-GO
<ul> <li>* 1. Leaders prepare for the crossing. (01-5060.02-0084, 031-503-1008, 031-503-1012, 031-503-3004, 031-503-3006, 031-503-4003, 04-5030.00-2007)</li> <li>a. Direct individuals who may be exposed to radioactive dust particles to cover their nose and mouth with clean cloth, roll sleeves down, and wear gloves.</li> <li>NOTE: Personnel may don protective mask or cover nose and mouth with clean cloth to reduce inhalation hazard. Personnel may don MOPP4 to reduce contamination from fallout.</li> <li>b. Receive operational exposure guidance (OEG) from commander (turn back dose/turn back dose rate).</li> <li>c. Ensure radiac equipment operators check instruments.</li> </ul>		
<ul> <li>d. Select personnel to perform operational decontamination.</li> <li>2. All personnel prepare for crossing. (031-503-1008, 031-503-1012, 031-503-3006) <ul> <li>a. Identify extra shielding requirements (for example, vehicles use sandbags on the floor).</li> <li>b. Place externally stored equipment inside or cover it with available material.</li> <li>c. Start continuous monitoring.</li> </ul> </li> </ul>		
<ul> <li>3. All personnel cross the area. (031-503-1008, 031-503-1012, 031-503-4003) <ul> <li>a. Avoid stirring up dust.</li> <li>b. Avoid driving through dust clouds by increasing the intervals and distances between vehicles.</li> <li>c. Conduct movement as rapidly as possible (tracked vehicles should be buttoned up).</li> </ul> </li> </ul>		
<ul> <li>4. Selected personnel perform operational decontamination of personnel and equipment. (01-5030.00-1007, 01-5070.02-0015, 01-5070.02-0016, 031-503-1007, 031-503-1008, 031-503-1012) <ul> <li>a. Check for casualties.</li> <li>b. Report casualties (if applicable).</li> <li>c. Conduct necessary decontamination.</li> <li>d. Transport casualties (if applicable).</li> <li>e. Continue the mission.</li> </ul> </li> </ul>		

TASK PERFORMANCE / EVALUATION SUMMARY BLOCK								
ITERATION	1	2	3	4	5	М	TOTAL	
TOTAL TASK STEPS EVALUATED								
TOTAL TASK STEPS "GO"								
TRAINING STATUS "GO"/"NO- GO"								

# SUPPORTING INDIVIDUAL TASKS

Task Number	Task Title	References
01-5030.00-1007	Decontaminate Your Skin and Personal Equipment	STP 21-I-MQS
01-5060.02-0084	Calculate Time of Stay in a Fallout Contaminated Area	STP 21-II-MQS
01-5070.02-0015	Supervise Basic Skills Decon	STP 21-II-MQS
01-5070.02-0016	Supervise the Decontamination of Individual Equipment	STP 21-II-MQS
031-503-1007	Decontaminate Your Skin and Personal Equipment Using an M258A1 Decontamination Kit	STP 21-1-SMCT
031-503-1008	Protect Yourself From Chemical and Biological Injury/Contamination While Eliminating Body Waste When Wearing MOPP4	STP 21-1-SMCT
031-503-1012	Protect Yourself from Chemical and Biological Injury/Contamination Using Your M24 or M25- Series Protective Mask With Hood	STP 21-1-SMCT
031-503-3004	Supervise Crossing of a Contaminated Area	STP 21-24-SMCT
031-503-3006	Supervise Radiation Monitoring Procedures	STP 21-24-SMCT
031-503-4003	Control Unit Radiation Exposure	STP 21-24-SMCT
04-5030.00-2007	Supervise Unit Response to Nuclear Attack or Radiological Hazard	STP 21-II-MQS

## SUPPORTING COLLECTIVE TASKS: NONE

# OPFOR TASKS AND STANDARDS: NONE

#### ELEMENTS: PERSONNEL GROUP COMMAND SECTION HHD

**TASK:** Take Active Air Defense Measures Against Hostile Aerial Platforms (44-1-C221.12-C221)(FM 44-8)(FM 44-8)

ITERATION:	1	2	3	4	5	Μ	(Circle)
COMMANDER/LEADER ASSESSM	IENT:		т	Р	U		(Circle)

**CONDITIONS:** Unit personnel receive early warning of aerial platforms (rotary-wing, fixed-wing, unmanned aerial vehicles (UAVs)) in the area. Unit personnel detect unknown or hostile aerial platforms. Unit personnel are in a tactical position. Weapon control system (WCS) is "WEAPONS TIGHT". Some iterations of this task should be performed in MOPP4.

**TASK STANDARDS:** Unit personnel destroyed or forced the attacking aerial platforms away from friendly positions. At MOPP4, performance degradation factors decrease firing accuracy.

TASK STEPS AND PERFORMANCE MEASURES	GO	NO-GO
<ul> <li>* 1. Leaders direct air defense measures against hostile aerial platforms. (441-091-1101, 441-091-1102, 878-920-1002) <ul> <li>a. Give air attack alarm.</li> <li>b. Identify and report presence of aerial platforms in the area and sends priority intelligence requirement (PIR) to higher headquarters.</li> <li>c. Make engagement decisions.</li> </ul> </li> <li>Note: When making the decision of whether or not to fire at non-attacking hostile aerial platforms with small arms, take into consideration the assigned mission and tactical situation. Unit must positively and visually identify aerial platforms prior to engaging with small arms, unless the aircraft is committing a hostile act. DANGER: Munitions cannot distinguish between friend or foe. Review all airspace control measures and rules of engagement. You must perform all precautionary measures to ensure that the munitions fired do not cause injury or death to friendly forces or damage to allied equipment. Even computerized systems require close observation.</li> <li>d. Ensure unit engages the aerial platforms with all available small arms (rifles and machine guns).</li> <li>Note: Aim points for propeller-driven aircraft are the same as for helicopters. Select aim points in football field lengths (one football field equals approximately 90 meters). Once the lead distance is estimated, the riflemen and machine gunners aim and fire their weapons at the aim point until the aircraft has flown past that point. Maintain the aim point, not the lead distance. The weapons should not move once the firing cycle starts. Establish pre-selected aim points when the unit is in a static position.</li> <li>Accuracy in relation to target hits is not necessary. Accuracy in relation to aim point is necessary. Volume fire, a coordinated high-volume of fire that the aircraft has to fly through, will achieve the desired results.</li> <li>e. Evaluate situation and move unit position as directed by unit commander.</li> </ul>		
<ul> <li>* 2. Leaders direct air defense measures against hostile aerial platforms not attacking a moving target. (04-8955.00-0001, 441-091-1040) <ul> <li>a. Give air attack alarm.</li> <li>b. Report all aerial platform actions to higher HQ.</li> <li>c. Order the unit to engage (senior leader).</li> </ul> </li> </ul>		
<ul> <li>* 3. Leaders direct air defense measures against aerial platforms attacking stationary unit. (805C-PAD-2060)         <ul> <li>a. Give air attack alarm.</li> </ul> </li> </ul>		

TASK STEPS AND PERFORMANCE MEASURES	GO	NO-GO
<ul> <li>b. Ensure all available personnel immediately engage attacking aerial platforms per TSOP.</li> <li>c. Ensure personnel assigned to observation posts continue to scan their assigned sectors.</li> <li>d. Report any aircraft action to higher HQ.</li> <li>e. Report casualties to higher HQ.</li> <li>f. Evaluate situation and moves unit position as directed by tactical situation or TSOP.</li> </ul>		
<ul> <li>4. Soldiers take air defense measures against hostile aerial platforms. (441-091-1040, 441-091-1101, 441-091-1102) <ul> <li>a. Occupy defensive positions.</li> <li>b. Search assigned sectors for aerial platforms.</li> <li>c. Ensure engagement causes no fratricide.</li> <li>d. Immediately engage attacking platforms per TSOP.</li> <li>e. Ensure weapons are reloaded following engagement.</li> </ul> </li> </ul>		
<ul> <li>* 5. Leaders direct air defense measures during convoy movement. (01-0401.20-0001, 03-0170.01-1005, 04-8955.00-0001)</li> <li>a. Alert vehicle operators of impending attack.</li> <li>b. Prepare personnel to fire on orders of the senior individual present or automatically return fire (per engagement procedures) if an aircraft is attacking.</li> <li>c. Identify the aerial platform.</li> <li>d. Report the attack and submits PIRs to higher HQ.</li> <li>e. Report casualties to higher HQ.</li> </ul>		
<ul> <li>6. Soldiers take air defense measures during convoy movement. (04-8955.00-0001, 441-091-1040, 441-091-1101, 441-091-1102) <ul> <li>a. Disperse vehicles alternately to shoulders of the road (off road, if possible).</li> <li>b. Turn to covered/concealed positions, if terrain permits.</li> <li>c. Maintain vehicle intervals or increases interval dispersion.</li> <li>d. Use evasive driving techniques.</li> <li>e. Dismount and take up firing positions.</li> <li>f. Engage the aerial platforms with all available small arms (rifles and machine guns).</li> <li>g. Reload weapons following the attack.</li> </ul> </li> </ul>		

TASK PERFORMANCE / EVALUATION SUMMARY BLOCK								
ITERATION	1	2	3	4	5	М	TOTAL	
TOTAL TASK STEPS EVALUATED								
TOTAL TASK STEPS "GO"								
TRAINING STATUS "GO"/"NO- GO"								

## SUPPORTING INDIVIDUAL TASKS

# Task Number01-0401.20-000103-0170.01-1005

berTask TitleReferences001Direct Unit Air DefenseSTP 21-II-MQS005Perform Wartime Strength Accounting at UnitSTP 21-II-MQSLevelLevelLevel

## SUPPORTING INDIVIDUAL TASKS

Task Number	Task Title	References
04-8955.00-0001	Recognize Friendly and Threat Armored	STP 21-II-MQS
	Vehicles and Aircraft	
441-091-1040	Visually Identify Threat Aircraft	STP 21-24-SMCT
441-091-1101	Perform Search and Scan Procedures	STP 21-1-SMCT
441-091-1102	Engage Hostile Aircraft with Small Arms	STP 21-1-SMCT
805C-PAD-2060	Report Casualties	STP 21-24-SMCT
878-920-1002	Recognize Friendly and Threat Armored Vehicles and Aircraft	STP 21-1-SMCT

## SUPPORTING COLLECTIVE TASKS: NONE

## **OPFOR TASKS AND STANDARDS**

TASK: Conduct Air Attacks (12-OPFOR-1006)

**CONDITION:** OPFOR and irregular intelligence elements have reported the positions of enemy support sites and primary convoy routes. OPFOR aircraft have been dispatched to attack the enemy installations and convoys.

**STANDARD:** 1. Locate support site(s) and convoys. 2. Make attack runs on designated target(s). 3. Destroy threat equipment, supplies, and vehicles. 4. Sustain no loss of aircraft.

ELEMENTS: PERSONNEL GROUP COMMAND SECTION HHD S2/S3 SECTION

**TASK:** Establish Unit Defense (12-7-4030) (FM 7-10) (FM 21-75) (FM 3-90) (FM 7-20) (FM 7-8) 1 2 **ITERATION:** 3 4 5 Μ (Circle) т **COMMANDER/LEADER ASSESSMENT:** Ρ U (Circle)

**CONDITIONS:** The unit is providing support to units engaged in combat. It has just relocated to an urban or field support area and has been assigned responsibility for an unmanned sector of the base defense's perimeter. The base defense operations center (BDOC) is operational. Reinforced threat infantry squads and terrorist elements are operating in the area. Threat elements have used chemical weapons. Unit and base defense tactical standing operating procedures (TSOP) are available. Some iterations of this task should be performed in MOPP4.

**TASK STANDARDS:** Initial security for the assigned perimeter sector was immediately established and planning of the defense was initiated. A defensive plan was developed and approved within three hours or as specified in the TSOP. Actions to implement the defensive plan were expeditiously initiated and completed within the time specified by the base defense commander. MOPP4 conditions increase the time it takes to establish the defense.

TASK STEPS AND PERFORMANCE MEASURES	GO	NO-GO
NOTE: In many cases, unit personnel will be assigned to provisional platoons of a base defense force and conduct rear area defense operations under the base defense command and control. This T&EO is written to allow the unit to train and evaluate the same basic defense tasks under the command and control of unit leaders. Commanders should adjust this T&EO to accommodate their local situations.		
<ul> <li>* 1. Commander and key leaders establish local security. (01-5700.01-0001, 03-9001.12-0003, 071-326-5705)</li> <li>a. Assign areas of responsibility to subordinate elements.</li> <li>b. Man temporary security and defensive positions.</li> <li>c. Post listening posts (LP) and observation posts (OP).</li> <li>d. Establish communications with BDOC, higher HQ, and adjacent units.</li> <li>e. Link defense with adjacent perimeter units on the left and right.</li> </ul>		
<ul> <li>* 2. Commander and key leaders develop the defense plan. (03-2830.00-6003, 03-5101.00-0282, 03-9001.12-0003, 04-3302.01-0003, 071-326-0515, 071-331-0852, 158-300-0030A)</li> <li>a. Conduct a leader's reconnaissance of the area.</li> <li>b. Designate primary, alternate, and secondary positions for subordinate elements.</li> <li>c. Review defense plans of adjacent perimeter units.</li> <li>d. Establish positions for key weapons and equipment.</li> <li>e. Assign sectors of fire for key weapons.</li> <li>f. Establish security, deception, counterattack, and barrier plans.</li> <li>g. Select routes for supply and evacuation.</li> <li>h. Identify enemy prisoner of war (EPW), resupply, and casualty collection points.</li> <li>i. Establish signals and alarms.</li> </ul>		

TASK STEPS AND PERFORMANCE MEASURES	GO	NO-GO
j. Coordinate indirect fire support.		
<ul> <li>k. Designate final protective fires.</li> <li>I. Consolidate subordinate element security sector sketches.</li> </ul>		
m. Brief defense plan to the base defense commander.		
n. Obtain plan approval.		
o. Disseminate plan to subordinate leaders.		
<ul> <li>* 3. Commander and key leaders supervise defense plan implementation. (01-1940.00-1001, 031-503-3008, 03-2830.00-6003, 03-5101.00-0282, 04-3304.01-0002, 071-326-5704, 071-326-5705, 071-331-0852) <ul> <li>a. Inspect local security.</li> <li>b. Adjust MOPP levels based on tactical situation.</li> <li>c. Direct emplacement of detection equipment.</li> <li>d. Establish continuous manning of communications equipment.</li> <li>e. Stockpile ammunition, food, and water.</li> <li>f. Inspect construction of fighting positions, LPs, OPs, barriers, mines, and weapon systems.</li> <li>g. Establish manning procedures and sleep/rest plan.</li> <li>h. Inspect weapon and ammunition maintenance.</li> <li>i. Establish EPW, resupply, and casualty collection points.</li> <li>j. Adjust indirect fire.</li> <li>k. Verify interlocking fires, dead space, and sectors of fire for weapon systems.</li> <li>l. Verify soldier and subordinate leader understanding of responsibilities, signals, alarms, and other key information.</li> <li>m. Rehearse defensive plan to include counterattacks, engagements, disengagements, and use of reaction force.</li> <li>n. Provide periodic status reports to the BDOC.</li> </ul> </li> </ul>		
<ul> <li>4. Soldiers implement unit defense plan provisions. (01-5700.01-0001, 031-503-3008, 03-5101.00-0282, 04-3302.01-0003, 052-202-1363, 071-326-5705) <ul> <li>a. Maintain local security.</li> <li>b. Implement MOPP directives.</li> <li>c. Construct primary fighting positions.</li> <li>d. Establish OPs and LPs.</li> <li>e. Clear fields of observation and fire.</li> <li>f. Install camouflage.</li> <li>g. Emplace wire, mines, and other obstacles.</li> <li>h. Prepare range cards/sector sketches.</li> <li>i. Reconnoiter area in front of fighting position to determine likely enemy avenues of approach, dead zones, and other tactical terrain information.</li> <li>j. Inspect fighting position from the approaching enemy's perspective.</li> <li>k. Install communications.</li> <li>l. Maintain weapons and ammunition.</li> <li>m. Stockpile ammunition, food, water, and other key supplies.</li> <li>n. Prepare alternate and supplementary positions.</li> <li>o. Dig trenches between positions.</li> <li>g. Provide spot reports as requested.</li> </ul> </li> </ul>		

TASK PERFORMANCE / EVALUATION SUMMARY BLOCK							
ITERATION	1	2	3	4	5	М	TOTAL
TOTAL TASK STEPS EVALUATED							
TOTAL TASK STEPS "GO"							
TRAINING STATUS "GO"/"NO- GO"							

#### SUPPORTING INDIVIDUAL TASKS

Task Number	Task Title	References
01-1940.00-1001	Supervise Construction of Obstacles	STP 21-II-MQS
01-5700.01-0001	Communicate on a Tactical Radio	STP 21-I-MQS
031-503-3008	Implement Mission-Oriented Protective Posture (MOPP)	STP 21-24-SMCT
03-2830.00-6003	Adjust Indirect Fire	STP 21-I-MQS
03-5101.00-0282	Direct the Storage of Unit Supplies, Weapons, Equipment, and Ammunition	STP 10-92Y24-SM-TG
03-9001.12-0003	Communicate Effectively as a Commander or Staff Officer	STP 21-II-MQS
04-3302.01-0003	Conduct a Reconnaissance	STP 21-I-MQS
04-3304.01-0002	Conduct Inspection	STP 21-I-MQS
052-202-1363	Camouflage Your Defensive Position	STP 21-1-SMCT
071-326-0515	Select a Movement Route Using a Map	STP 21-24-SMCT
071-326-5704	Supervise Construction of a Fighting Position	STP 21-24-SMCT
071-326-5705	Establish an Observation Post	STP 21-24-SMCT
071-331-0852	Clear a Field of Fire	STP 21-1-SMCT
158-300-0030A	Brief to Inform, Persuade, or Direct	STP 21-II-MQS

# SUPPORTING COLLECTIVE TASKS: NONE

## OPFOR TASKS AND STANDARDS: NONE

ELEMENTS: HHD PERSONNEL GROUP COMMAND SECTION

TASK: Defend Unit Area	(07-3-4130.12-4130)							
( <u>FM 7-8</u> )	(FM 3-90)			(F	M 7-10	))		
(FM 7-20)								
ITERA	TION:	1	2	3	4	5	Μ	(Circle)

COMMANDER/LEADER ASSESSMENT:	т	Р	U	(Circle)
				· · · · ·

**CONDITIONS:** The unit is providing support to units engaged in combat. It is positioned in an urban or field support area as part of a base defense. The unit has been assigned to defend part of the perimeter, has established its defense, and has prepared a defense plan. Observation posts (OP) are established and manned. Perimeter security positions are prepared and manned by approximately 25 percent of unit personnel. A unit command post (CP) is established with communications to the base defense operations center (BDOC) and to subordinate elements. Supporting fires and close air support are planned and available. Squad sized threat forces are operating in the area and have used chemical agents. OPs report a threat infantry squad approaching in the unit's sector. Some iterations of this task should be performed in MOPP4.

**TASK STANDARDS:** The unit implemented its defense plan, engaged the enemy at maximum range, and continued the defense until the enemy force was repulsed, destroyed or until the unit was relieved. Minimum casualties and loss of equipment were sustained. The unit reorganized its defense and was prepared to resume its support mission. MOPP conditions slow response times and degrade accuracy of fires.

TASK STEPS AND PERFORMANCE MEASURES	GO	NO-GO
NOTE: In many cases, unit personnel will be assigned to provisional platoons of a base defense force and conduct rear area defense operations under the base defense command and control. This T&EO is written to allow the unit to train and evaluate the same basic defense tasks under the command and control of unit leaders. Commanders should adjust this T&EO to accommodate their local situations.		
<ul> <li>* 1. Commander and leaders direct the defense. (01-5700.01-0001, 071-312-3031, 071-326-0513, 071-332-5021, S3-9060.00-1000) <ul> <li>a. Forward the report of threat forces to the BDOC using the size, activity, location, unit, time and equipment (SALUTE) format.</li> <li>b. Notify all subordinate elements of threat presence.</li> <li>c. Suspend support operations.</li> <li>d. Increase perimeter manning.</li> <li>e. Constitute reserve and emergency response forces.</li> <li>f. Establish continuous manning for all communications equipment.</li> <li>g. Recall OPs.</li> <li>h. Maintain maximum surveillance of the battlefield.</li> <li>i. Provide status reports to the BDOC and subordinate elements.</li> <li>j. Direct actions to destroy, repel, or delay threat forces.</li> <li>k. Request backup forces.</li> <li>I. Adjust fires and positioning of forces and equipment.</li> <li>m. Direct final protective fires.</li> <li>n. Coordinate resupply and cross-leveling of personnel and equipment.</li> <li>o. Maintain a current situation map.</li> <li>p. Coordinate relief force employment.</li> </ul> </li> </ul>		

TASK STEPS AND PERFORMANCE MEASURES	GO	NO-GO
<ul> <li>2. Soldiers defend the unit. (01-3301.02-0011, 031-503-3008, 052-202-1363, 071-312-3031, 081-831-0101, 181-105-2002) <ul> <li>a. Sound the alarm.</li> <li>b. Occupy fighting positions and other combat posts.</li> <li>c. Adjust MOPP posture as directed or in response to the tactical situation.</li> <li>d. Provide status and enemy activity reports to NCOIC.</li> <li>e. Practice noise, light, and camouflage discipline.</li> <li>f. Maintain continuous surveillance of the battlefield.</li> <li>g. Engage threat at maximum range with organic weapons.</li> <li>h. Conduct fire and maneuver to counter threat actions.</li> </ul> </li> </ul>		
<ul> <li>* 3. Commander and leaders use indirect fire support. (03-2830.00-6003, 04-3306.01-0005, 061-283-6003, S3-9060.00-1000) <ul> <li>a. Identify appropriate target for indirect fire weapons.</li> <li>b. Establish communications with the BDOC or support element.</li> <li>c. Advise adjacent friendly ground forces of planned actions.</li> <li>d. Request support using preplanned data.</li> <li>e. Adjust fire onto the target.</li> <li>f. Terminate fire.</li> <li>g. Report effects of fire to the BDOC or support element.</li> </ul> </li> </ul>		
<ul> <li>* 4. Commander and leaders use close air support (CAS). (01-3301.02-0011, 01-5700.01-0001, S3-9060.00-1000) <ul> <li>a. Identify appropriate target.</li> <li>b. Request support from BDOC.</li> <li>c. Establish communications with supporting CAS element.</li> <li>d. Advise adjacent friendly ground forces of planned actions.</li> <li>e. Identify friendly force positions and target location to strike leader.</li> <li>f. Adjust fires onto target.</li> <li>g. Terminate mission.</li> <li>h. Report results to BDOC and CAS element.</li> </ul> </li> </ul>		
<ul> <li>* 5. Commander and leaders direct unit consolidation and reorganization. (071-331-0802, 081-831-0101, 191-377-5250, 805C-PAD-2060) <ul> <li>a. Reestablish security.</li> <li>b. Eliminate remaining enemy resistance.</li> <li>c. Reestablish the chain of command.</li> <li>d. Direct priority actions to reestablish defense.</li> <li>e. Relocate compromised key fighting positions.</li> <li>f. Replace key combat losses.</li> <li>g. Cross-level personnel, ammunition, and equipment.</li> <li>h. Man OPs, key weapons, communications equipment, and positions.</li> <li>i. Coordinate area damage control.</li> <li>j. Coordinate casualty treatment, evacuation, and reporting.</li> <li>k. Implement EPW, KIA, and damaged equipment evacuation.</li> <li>l. Submit situation reports to BDOC and higher HQ.</li> <li>m. Submit requests for replacement personnel, weapons, ammunition, and other supplies and equipment.</li> <li>n. Update unit defense plan.</li> <li>o. Update unit roster.</li> <li>p. Prepare to resume support mission.</li> <li>q. Inspect consolidation and reorganization activities.</li> </ul> </li> </ul>		
<ol> <li>Soldiers implement consolidation and reorganization procedures. (071-326- 5703, 071-331-0802, 081-831-0101, 191-377-5250, 805C-PAD-2060)</li> </ol>		

TASK STEPS AND PERFORMANCE MEASURES	GO	NO-GO
a. Re-man key weapons and equipment.		
<ul> <li>Reestablish and construct new fighting positions.</li> </ul>		
c. Maintain weapons and equipment.		
d. Redistribute ammunition, supplies, and equipment.		
e. Repair damaged obstacles.		
f. Replace mines and booby traps.		
g. Perform directed area damage control tasks.		
h. Treat casualties.		
NOTE: See task 08-2-0003.12-0003 for casualty treatment procedures.		
i. Report casualties.		
j. Transport casualties.		
NOTE: See task 08-2-C316.12-C316 for procedures for transporting casualties.		
k. Transport KIA.		
I. Transport EPW.		
m. Transport damaged equipment.		
n. Provide status and enemy activity reports to NCOIC.		

TASK PERFORMANCE / EVALUATION SUMMARY BLOCK							
ITERATION	1	2	3	4	5	М	TOTAL
TOTAL TASK STEPS EVALUATED							
TOTAL TASK STEPS "GO"							
TRAINING STATUS "GO"/"NO-GO"							

# SUPPORTING INDIVIDUAL TASKS

Task Number	Task Title	References
01-3301.02-0011	Defend a Company Position	STP 21-II-MQS
01-5700.01-0001	Communicate on a Tactical Radio	STP 21-I-MQS
031-503-3008	Implement MOPP	STP 21-24-SMCT
03-2830.00-6003	Adjust Indirect Fire	STP 21-I-MQS
04-3306.01-0005	React to Indirect Fire	STP 21-I-MQS
052-202-1363	Camouflage Your Defensive Position	STP 21-1-SMCT
061-283-6003	Adjust Indirect Fire	STP 21-24-SMCT
071-312-3031	Engage Targets with an M60 Machine Gun	STP 21-1-SMCT
071-326-0513	Select Temporary Fighting Positions	STP 21-1-SMCT
071-326-5703	Construct Individual Fighting Positions	STP 21-1-SMCT
071-331-0802	Process Enemy Personnel and Equipment	STP 21-1-SMCT
071-332-5021	Prepare a Situation Map	STP 21-24-SMCT
081-831-0101	Request Medical Evacuation	STP 21-24-SMCT
181-105-2002	Conduct Combat Operations According to the Law of War	STP 21-1-SMCT
191-377-5250	Handle Enemy Personnel and Equipment	STP 21-24-SMCT
805C-PAD-2060	Report Casualties	STP 21-24-SMCT
S3-9060.00-1000	Conduct Small Unit Combat Operations According to the Laws of War	STP 21-II-MQS

# SUPPORTING COLLECTIVE TASKS: NONE

## **OPFOR TASKS AND STANDARDS**

TASK: Attack (12-OPFOR-1010)

**CONDITION:** OPFOR or terrorist element has located enemy support areas. PIR and other intelligence requirements have been obtained. Terrorist or OPFOR element has been directed to attack the support area.

**STANDARD:** 1. Develop attack plan. 2. Initiate attack using a scheme of maneuver that exploits enemy flanks, gaps, or identified weaknesses. 3. Make maximum use of covered and concealed attack routes. 4. Employ indirect fire to support attack. 5. Penetrate enemy defenses. 6. Destroy all equipment and supplies. 7. Inflict heavy casualties. 8. Isolate the support area by blocking reinforcements. 9. Withdraw before unit is reinforced with tactical forces.

PERSONNEL GROUP
COMMAND SECTION
HHD
S1 SECTION
S2/S3 SECTION
S4 SECTION

<b>TASK:</b> Employ OPS ( <u>AR 530-1</u> ) (FM 101-5) (FM 34-60)	EC Measures (1)	2-7-1016) (AR 380-19) (FM 3-19.30)			· ·	R 380- M 3-19	,		
I	TERATION:		1	2	3	4	5	М	(Circle)
(	COMMANDER/LE	ADER ASSESSM	ENT:		Т	Ρ	U		(Circle)

**CONDITIONS:** The unit is mobilizing, deploying, in transit, conducting full spectrum operations, redeploying, or demobilizing. The unit tactical standing operating procedures (TSOP), operations security (OPSEC), classified document and automated information control plans are present. Hostile forces and hostile force sympathizers that possess a full range of sophisticated and unsophisticated information gathering capabilities are actively attempting to gather information on unit strengths, personnel, capabilities, dispositions, intentions, operations, plans, and other activities. Some iterations of this task should be performed in MOPP4.

**TASK STANDARDS:** The unit denies the threat elements from gaining information about its strengths, personnel, capabilities, dispositions, intentions, operations, plans, and other activities. Under MOPP conditions the time it takes to implement OPSEC measures is increased.

TASK STEPS AND PERFORMANCE MEASURES	GO	NO-GO
<ul> <li>* 1. Commander and key leaders supervise implementation of OPSEC measures. (01-5700.02-0001, 03-3711.12-0001, 113-573-0002) <ul> <li>a. Maintain a current assessment of threat capabilities and intentions.</li> <li>b. Inform unit personnel of the OPSEC threat and unit OPSEC plans and procedures.</li> <li>c. Appoint unit OPSEC officer/NCO.</li> <li>d. Incorporate OPSEC considerations into all unit operations orders and operations plans.</li> <li>e. Inspect implementation of unit OPSEC plans and provisions.</li> </ul> </li> </ul>		
<ul> <li>* 2. Commander and key leaders use the five-step OPSEC process on a continuing basis. (03-3711.12-0002) <ul> <li>a. Identify critical information.</li> <li>b. Analyze threats.</li> <li>c. Analyze vulnerabilities.</li> <li>d. Assess risks.</li> <li>e. Apply countermeasures.</li> </ul> </li> </ul>		
<ul> <li>3. Leaders and soldiers implement classified and sensitive but unclassified (SBU) material protection procedures. (01-5700.01-0001, 03-3711.12-0001, 03-3711.12-0002, 04-5770.02-0002, 113-573-0002, 113-573-8006, 301-348-6001, 805C-42L-4051, 805C-PAD-3594) <ul> <li>a. Apply appropriate classification.</li> <li>b. Maintain accountability for all materials.</li> <li>c. Reproduce material only when necessary.</li> <li>d. Grant access to material on a need-to-know basis.</li> <li>e. Secure material in authorized containers/areas when not in use.</li> </ul> </li> </ul>		

TASK STEPS AND PERFORMANCE MEASURES	GO	NO-GO
f. Destroy all classified and sensitive materials when no longer needed.		
g. Rehearse emergency evacuation and emergency destruction plans.		
4. Leaders and communications personnel implement communications security		
provisions. (01-5767.02-0001, 04-5770.02-0002, 113-573-8006) a. Transmit only mission essential information by the most secure means		
available.		
<ul> <li>Employ authentication and encryption codes as specified in the signal operation instructions/signal supplemental instructions.</li> </ul>		
c. Employ code names when transmitting over non-secure means.		
d. Limit message transmission times.		
e. Use only assigned frequencies. f. Observe radio silence when directed.		
g. Employ anti-jamming procedures.		
h. Report electromagnetic interference.		
5. Soldiers employ counter surveillance measures. (04-1910.11-1001, 04-3306.01- 0007, 052-191-1361, 071-331-0815)		
a. Position vehicles and equipment so as to maximize protection of terrain.		
<ul> <li>b. Camouflage all vehicles, equipment, tentage, supplies, personnel and fighting positions.</li> </ul>		
c. Regulate vehicle and personnel access to the unit area and within it.		
d. Minimize vehicle and personnel movement within unit area.		
<ul> <li>e. Employ noise, light, and odor/smell discipline.</li> <li>f. Maintain area free of litter, trash, and improperly camouflaged or stored</li> </ul>		
personal items.		
g. Operate communications equipment with lowest possible volume.		
<ul> <li>h. Sanitize unit area upon departure for new site.</li> <li>i. Preclude fraternization with local civilians.</li> </ul>		
<ol> <li>Leaders and automation equipment operators implement automated information system security (AIS) provisions. (03-3711.12-0002, 301-336-1451)</li> </ol>		
a. Appoint responsible AIS officer/NCO.		
b. Secure all automation equipment, data, and connectivity.		
<ul> <li>c. Inform personnel of AIS policies, procedures, and requirements.</li> <li>d. Implement password control procedures.</li> </ul>		
e. Use only authorized software.		
<ul> <li>f. Implement data backup/continuity of operations provisions.</li> <li>g. Prevent unauthorized access to systems, data, and connectivity.</li> </ul>		
h. Report hacker attacks and unauthorized attempts to gain access.		

TASK PERFORMANCE / EVALUATION SUMMARY BLOCK								
ITERATION	1	2	3	4	5	М	TOTAL	
TOTAL TASK STEPS EVALUATED								
TOTAL TASK STEPS "GO"								
TRAINING STATUS "GO"/"NO- GO"								

#### SUPPORTING INDIVIDUAL TASKS

Task Number	Task Title	References
01-5700.01-0001	Communicate on a Tactical Radio	STP 21-I-MQS
01-5700.02-0001	Enforce Platoon and Company Communications Security Measures	STP 21-II-MQS
01-5767.02-0001	Conduct Electronic Counter-Counter Measures	STP 21-II-MQS
03-3711.12-0001	Implement Operations Security	STP 21-II-MQS
03-3711.12-0002	Protect Classified Information and Material	STP 21-II-MQS
04-1910.11-1001	Camouflage Self, Individual Equipment, and Position	STP 21-I-MQS
04-3306.01-0007	Practice Noise, Light, and Litter Discipline	STP 21-I-MQS
04-5770.02-0002	Operate Communication Security Equipment Vinson	STP 21-II-MQS
052-191-1361	Camouflage Yourself and Your Individual Equipment	STP 21-1-SMCT
071-331-0815	Practice Noise, Light, and Litter Discipline	STP 21-1-SMCT
113-573-0002	Conduct Operations Security (OPSEC) Procedures	STP 21-24-SMCT
113-573-8006	Use an Automated Signal Operation Instruction (SOI)	STP 21-24-SMCT
301-336-1451	Perform Information Security Procedures	STP 34-96B14-SM-TG
301-348-6001	Protect Classified Information and Material	STP 21-24-SMCT
805C-42L-4051	Establish a Classified Material Emergency Plan	STP 12-42L35-SM-TG
805C-PAD-3594	Store Classified Information and Materials	STP 21-24-SMCT

#### SUPPORTING COLLECTIVE TASKS: NONE

#### **OPFOR TASKS AND STANDARDS**

TASK: Gather Intelligence (12-OPFOR-1008)

**CONDITION:** Small OPFOR, irregular, or terrorist elements are operational and planning attacks and other hostile actions against the enemy. Information is needed to facilitate planning and operational activities.

**STANDARD:** 1. Identify all PIR and other intelligence requirements. 2. Move undetected through enemy security points and within the enemy area to gather PIR and other intelligence information. 3. As required, establish and man an OP that offers cover and concealment and is close enough to gather information. 4. Gather all PIR and other intelligence requirements without being detected. 5. Withdraw from the area undetected. 6. Report all information to established chain of command.

TASK: Conduct Electronic Warfare (12-OPFOR-1012)

**CONDITION:** OPFOR and other hostile elements, to include terrorists, monitor enemy communications means to identify communications being used and their locations; to collect operational information; and when directed, disrupt or destroy enemy communications capabilities.

**STANDARD:** 1. Identify enemy conventional communications capabilities including radio, wire, and automation systems/internet sites and linkages. 2. Determine the location of primary equipment. 3. Monitor transmissions. 4. Collect and record information. 5. Jam, hack or employ other means to disrupt or destroy enemy communications on order and to the level of intensity directed. 6. Assess the effectiveness of disruption and destruction activities.

ELEMENTS: PERSONNEL GROUP COMMAND SECTION HHD S1 SECTION S2/S3 SECTION S4 SECTION PERSONNEL OPERATIONS FIELD OPERATIONS TASK: React to Terrorist Operations (AR 525-13 (DR))	TIONS DIVISION DIVISION			(FI	M 21-7	5)		
(JP 3-07.2) ITERATION:		1	2	3	4	5	М	(Circle)
COMMANDER/L	EADER ASSESSM	ENT:		Т	Р	U		(Circle)

**CONDITIONS:** The unit is operational with all assigned and attached personnel and equipment and operating in a field, garrison, or transit environment. There is a continuing imprecise terrorist threat to disrupt operations that could take many different undetermined forms and intensities ranging from direct attacks and bombings to infiltrations, communications security attacks, and information gathering actions. Rules of engagement, counter terrorist defense plans, and other documentation have been developed. Counter-terrorism activities are continuous and are performed simultaneously with all operational tasks. Some iterations of this task should be performed in MOPP4.

**TASK STANDARDS:** The unit maintained continuing threat awareness and implemented security measures as directed by higher headquarters, local friendly forces, appropriate civilian agencies, and local conditions. When conducted, terrorist actions were detected and expeditious, appropriate responses were taken to preclude terrorist success and assure continued capability to perform assigned missions. At MOPP4, reaction time is increased.

TASK STEPS AND PERFORMANCE MEASURES	GO	NO-GO
<ul> <li>* 1. The commander maintains counter-terrorism readiness. (301-336-3250) <ul> <li>a. Develops an accurate picture of the terrorist threats.</li> <li>b. Maintains ongoing communications links with higher HQ, local agencies, and other elements concerning threat matters.</li> <li>c. Keeps all personnel informed of the current terrorist threat.</li> <li>d. Incorporates counter-terrorism policies and procedures in standing operating procedures and other documents.</li> <li>e. Implements appropriate counter-terrorist measures and actions.</li> <li>f. Trains personnel on counter-terrorist actions.</li> <li>g. Rehearses counter-terrorist procedures and other security actions.</li> <li>h. Conducts periodic counter-terrorism inspections.</li> </ul> </li> </ul>		
<ol> <li>2. The unit counters terrorist actions. (081-831-1000, 805C-PAD-2060)         <ul> <li>a. Detects the terrorist action.</li> <li>b. Assesses the situation.</li> <li>c. Alerts personnel of the action/attack.</li> <li>d. Provides prompt initial spot report on the terrorist action to higher HQ and local agencies.</li> <li>e. Ensures appropriate friendly force reaction.</li> <li>f. Ensures proper implementation of the rules of engagement.</li> <li>g. Directs actions to counter changes in the situation.</li> <li>h. Maintains internal and external communication linkages.</li> <li>i. Treats casualties.</li> </ul> </li> </ol>		

TASK STEPS AND PERFORMANCE MEASURES	GO	NO-GO
<ul> <li>3. The unit consolidates following terrorist actions. (081-831-1000, 081-831-1040, 081-831-1041, 081-831-1054, 805C-PAD-2060) <ul> <li>a. Reestablishes security and communications.</li> <li>b. Treats casualties.</li> <li>c. Transports casualties.</li> <li>d. Reports casualties.</li> <li>e. Renders reports to higher HQ and local agencies.</li> <li>f. Secures the incident scene to preserve evidence.</li> <li>g. Accounts for all personnel, equipment, and ammunition.</li> <li>h. Reestablishes the chain of command.</li> <li>i. Requests personnel, ammunition, and equipment replacements.</li> </ul> </li> </ul>		
<ul> <li>* 4. The commander conducts post terrorist action activities.</li> <li>a. Provides reports to higher HQ and local agencies.</li> <li>b. Completes an after action review.</li> <li>c. Revises counter-terrorism plans and procedures.</li> <li>d. Implements new counter-terrorism measures.</li> <li>e. Assures completion of consolidation phase actions.</li> <li>f. Informs personnel of unit status.</li> </ul>		

TASK PERFORMANCE / EVALUATION SUMMARY BLOCK							
ITERATION	1	2	3	4	5	М	TOTAL
TOTAL TASK STEPS EVALUATED							
TOTAL TASK STEPS "GO"							
TRAINING STATUS "GO"/"NO-GO"							

## SUPPORTING INDIVIDUAL TASKS

Task Number	Task Title	References
081-831-1000	Evaluate a Casualty	STP 21-1-SMCT
081-831-1040	Transport a Casualty Using a One-Man Carry	STP 21-1-SMCT
081-831-1041	Transport a Casualty Using a Two-Man Carry or an Improvised Litter	STP 21-1-SMCT
081-831-1054	Transport Casualties	STP 21-1-SMCT
301-336-3250 805C-PAD-2060	Prioritize Threat Probable Courses of Action Report Casualties	STP 34-96B14-SM-TG STP 21-24-SMCT

#### SUPPORTING COLLECTIVE TASKS: NONE

#### **OPFOR TASKS AND STANDARDS**

TASK: Conduct Terrorist and Saboteur Operations (12-OPFOR-1013)

**CONDITION:** Terrorist elements have been assigned to prepare for and conduct operations against an enemy force or operational area. Information gathering activities as well as terrorist infrastructure development continue on an ongoing basis. The element conducts other actions on order.

**STANDARD:** 1. Terrorist element initiates a comprehensive information-gathering program. 2. Infiltrate the enemy area and organization. 3. Identify enemy vulnerabilities. 4. Photograph enemy sites and activities. 5. Develop support area and enlist collaborators and sympathizers from the local population. 6. Build resentment against the enemy force. 7. Seek anti-enemy press coverage. 8. Conduct other tactical operations, including direct attacks and bombings, on order and as directed.

TASK: Gather Intelligence (12-OPFOR-1008)

**CONDITION:** Small OPFOR, irregular, or terrorist elements are operational and planning attacks and other hostile actions against the enemy. Information is needed to facilitate planning and operational activities.

**STANDARD:** 1. Identify all PIR and other intelligence requirements. 2. Move undetected through enemy security points and within the enemy area to gather PIR and other intelligence information. 3. As required, establish and man an OP that offers cover and concealment and is close enough to gather information. 4. Gather all PIR and other intelligence requirements without being detected. 5. Withdraw from the area undetected. 6. Report all information to established chain of command.

#### ELEMENTS: PERSONNEL GROUP COMMAND SECTION HHD S2/S3 SECTION

**TASK:** Prepare for Chemical Biological Attack (12-7-1200)<br/>(FM 3-11-4)(FM 3-0)

(FM 3-11-5)		(FM 4-0)			,		,	
	ITERATION:		1	2	3	4	5	(Circle)
	COMMANDER/LE	ADER ASSESSMI	ENT:		Т	Ρ	U	(Circle)

(FM 3-11-3)

**CONDITIONS:** Threat military forces and terrorist elements have a chemical biological (CB) warfare capability that has recently been used. The unit is located in a tactical or garrison area. A security plan has been established and implemented. A standing operating procedure (SOP) has been developed and is present. Communications have been established with higher headquarters, supported units, adjacent units, and the base defense operations center (BDOC) or the installation emergency operations center (EOC). Personnel have been issued protective masks and clothing. A warning order has been received advising very high probability of a chemical or biological attack within the next 72 hours and directing increased security readiness. This task should not be trained in MOPP4.

**TASK STANDARDS:** The unit took immediate action to increase security and inform soldiers of the pending situation. An appropriate MOPP level was established and implemented. Detection equipment and materials were emplaced and/or inspected. Provisions for protecting personnel were rehearsed and inspected. Provisions for protecting equipment, food, supplies, and munitions were expeditiously and fully implemented and inspected.

TASK STEPS AND PERFORMANCE MEASURES	GO	NO-GO
<ul> <li>* 1. Commander and leaders direct enhanced CB preparedness. (01-5050.02-0017, 031-503-1008, 031-503-1011, 031-503-3006, 031-503-3007, 031-503-3008, 031-503-4002, 04-5030.00-2014, 04-5030.00-2017)</li> <li>a. Relay warning order to subordinate units and unit leaders.</li> <li>b. Direct enhanced security and MOPP levels.</li> <li>c. Initiate monitoring procedures.</li> <li>d. Direct implementation of SOP CB protection measures and procedures.</li> <li>e. Implement 24/7 manning of communications equipment.</li> <li>f. Test alarm systems.</li> <li>g. Issue command guidance on CB protection actions.</li> <li>h. Provide status report to higher HQ/base defense/EOC commander.</li> <li>i. Conduct vulnerability analysis.</li> <li>j. Inspect implementation of CB protective measures.</li> </ul>		
<ul> <li>* 2. Leaders supervise implementation of enhanced CB preparedness measures. (01-5050.02-0017, 031-503-1008, 031-503-1011, 031-503-1020, 031-503-1026, 031-503-3006, 031-503-3008, 031-503-4002, 031-504-3001, 031-506-2019, 04-5030.00-2017)</li> <li>a. Disseminate warning information.</li> <li>b. Implement new security and MOPP provisions.</li> <li>c. Instruct troops on the recognition of CB attack procedures.</li> <li>d. Issue instructions for implementing protective posture enhancements and work priority.</li> <li>e. Enforce preventive medicine, area sanitation, vector control, and personal hygiene programs.</li> <li>f. Direct rehearsals of masking and protective clothing donning procedures.</li> </ul>		

TASK STEPS AND PERFORMANCE MEASURES	GO	NO-GO
<ul> <li>g. Identify backup/alternate food, water, and supply sources.</li> <li>h. Review alarm and reporting procedures.</li> <li>i. Supervise implementation of protective measures for personnel, equipment, food, supplies, and munitions.</li> <li>j. Inspect implemented security and protective measures.</li> </ul>		
<ol> <li>NBC team implements protective measures. (01-5050.02-0017, 031-503-1008, 031-503-1011, 031-503-1015, 031-503-1019, 031-503-1020, 031-503-1026, 031-503-2012, 031-503-3006, 031-503-3007, 031-503-3008, 031-504-3001, 031-506-2019, 04-5030.00-2017)         <ul> <li>a. Monitors special NBC warning nets 24/7.</li> <li>b. Emplaces detection equipment and material.</li> <li>c. Establishes detection and sampling procedures.</li> <li>d. Inspects emplaced detection equipment and material.</li> <li>e. Assists in the inspection and maintenance of individual protective equipment.</li> <li>f. Inspects collective protection facilities.</li> <li>g. Inspects rehearsals of masking and protective clothing donning procedures.</li> <li>h. Inspects protective measures established for protecting equipment, food, supplies, and munitions.</li> <li>i. Provides technical advice and assistance on threat CB weapon systems and CB protection procedures.</li> <li>j. Inspects foodstuffs and supplies for signs of covert tampering.</li> </ul> </li> </ol>		
<ul> <li>4. All personnel implement protective measures. (031-503-1008, 031-503-1011, 031-503-1015, 031-503-1019, 031-503-1020, 031-503-1024, 031-503-1025, 031-503-1026, 031-503-1031, 031-503-2005, 031-503-3008, 04-5030.00-2014, 04-5030.00-2017) <ol> <li>a. Implement directed increased security and protection measures.</li> <li>b. Harden individual fighting positions.</li> <li>c. Report suspicious, irregular terrorist and threat activity.</li> <li>d. Inspect individual protective equipment.</li> <li>e. Rehearse masking and protective equipment donning procedures.</li> <li>f. Conduct personal hygiene, vector control, and field sanitation procedures.</li> <li>g. Set up collective protection systems for personnel, equipment, food, water, and supplies.</li> <li>h. Review CB attack reporting procedures.</li> <li>i. Report unusual occurrences such as the unexplained death of birds, animals, insects, and unprotected personnel.</li> </ol> </li> </ul>		

TASK PERFORMANCE / EVALUATION SUMMARY BLOCK							
ITERATION	1	2	3	4	5		TOTAL
TOTAL TASK STEPS EVALUATED							
TOTAL TASK STEPS "GO"							
TRAINING STATUS "GO"/"NO- GO"							

# SUPPORTING INDIVIDUAL TASKS

Task Number	Task Title	References
01-5050.02-0017	Supervise the Use and Maintenance of the M93 or M147 Dosimeter and PP1578/PD Charger	STP 21-I-MQS
031-503-1008	Protect Yourself From Chemical and Biological Injury/Contamination While Eliminating Body Waste When Wearing MOPP4	STP 21-1-SMCT
031-503-1011	Maintain Your M24 or M25-Series Protective Mask with Hood	STP 21-1-SMCT
031-503-1015	Protect Yourself and Others from NBC Injury/Contamination with the Appropriate Mission-Oriented Protective Posture (MOPP)	STP 21-1-SMCT
031-503-1019 031-503-1020	React to Chemical or Biological Hazard/Attack Detect Chemical Agents Using M9 Detector Paper	STP 21-1-SMCT STP 21-1-SMCT
031-503-1024	Replace Canister on Your M40-Series Protective Mask	STP 21-1-SMCT
031-503-1025	Protect Yourself From Chemical and Biological Injury/Contamination Using Your M40 Protective Mask With Hood	STP 21-1-SMCT
031-503-1026	Maintain Your M40-Series Protective Mask with Hood	STP 21-1-SMCT
031-503-1031	Use the Chemical Agent Monitor	STP 21-1-SMCT
031-503-2005	Put the Automatic Chemical Agent Alarm System Into Operation	STP 21-24-SMCT
031-503-2012	Supervise the Fitting of Protective Masks	STP 21-24-SMCT
031-503-3006	Supervise Radiation Monitoring Procedures	STP 21-24-SMCT
031-503-3007	Direct Preparation for Nuclear, Biological and Chemical (NBC) Attack	STP 21-24-SMCT
031-503-3008	Implement Mission-Oriented Protective Posture (MOPP)	STP 21-24-SMCT
031-503-4002	Supervise Unit for a Nuclear, Biological, and Chemical (NBC) Attack	STP 21-24-SMCT
031-504-3001	Supervise Positioning of the Chemical Agent Alarm	STP 3-54B2-SM
031-506-2019	Supervise Preparation of Vehicles, Equipment, and Personnel for NBC Recon	STP 3-54B34-SM-TG
04-5030.00-2014	Use M256 OR M256A Chemical Detection Kit	STP 21-II-MQS
04-5030.00-2017	Prepare for Nuclear, Biological, or Chemical Attack	STP 21-II-MQS

#### SUPPORTING COLLECTIVE TASKS: NONE

#### OPFOR TASKS AND STANDARDS: NONE

#### ELEMENTS: PERSONNEL GROUP COMMAND SECTION HHD

<b>TASK:</b> Respond to a Chemical Attack (FM 3-11-4)	(03-3-C203.12-C203) (FM 3-11)		(FN	/1 3-11-	-3)	
ITERATION:	1M	2M	3M	4M	5M	(Circle)
COMMANDER/LE	ADER ASSESSMENT:		Т	Р	U	(Circle)

**CONDITIONS:** Automatic alarms sound or color changes in chemical detector paper to indicate presence of contaminants. The unit is tactically deployed at MOPP2. Intelligence reports from the supporting headquarters (HQ) indicate that the threat is capable of attacking with chemical weapons. Supporting HQ operations orders (OPORDs) are available. While conducting operations, the unit may encounter terrorist operations and hostile attempts to gain information about friendly forces. This task is always performed in MOPP4.

**TASK STANDARDS:** Soldiers sounded the alarm (vocal/non-vocal), went immediately to MOPP4, and utilized available shelter immediately to prevent further exposure to contamination. The element reacted to the chemical alarm within 15 seconds. Testing and unmasking procedures were performed until unit was reorganized and reduced MOPP level functions were reinstated.

TASK STEPS AND PERFORMANCE MEASURES	GO	NO-GO
<ol> <li>All personnel employ protective measures. (01-5030.00-1008, 031-503-1012, 031-503-1014, 031-503-1015, 031-503-1020, 031-503-1025, 031-503-1028, 031-503-3002, 031-503-3005, 031-503-3008, 04-5030.00-2006, 04-5030.00-2008, 04-5030.00-2010, 04-5030.00-2013, 04-5030.00-2014)         <ul> <li>a. Don protective mask within nine seconds.</li> <li>b. Initiate appropriate alarm (vocal and non-vocal).</li> <li>c. Assume appropriate MOPP level.</li> <li>d. Seek additional shelter, if available.</li> <li>e. Administer a nerve agent antidote (buddy aid) to other soldiers with symptoms of nerve agent poisoning, if applicable.</li> <li>f. Self-administer nerve agent antidotes, if applicable.</li> <li>g. Check soldiers to ensure the protective measures were followed.</li> <li>h. Continue mission unless directed otherwise.</li> </ul> </li> </ol>		
<ul> <li>2. Selected personnel protect equipment. (01-5030.00-1008, 031-503-1012, 031-503-1014, 031-503-1015, 031-503-1020, 031-503-1025, 031-503-1028, 04-5030.00-2010, 04-5030.00-2014) <ul> <li>a. Cover all exposed equipment and supplies.</li> <li>b. Implement procedures to prevent further contamination.</li> <li>c. Monitor the area for contamination levels by testing with detector kits and detector paper.</li> </ul> </li> </ul>		
<ol> <li>Soldiers conduct immediate decontamination.         <ul> <li>a. Conduct skin decontamination.</li> <li>b. Wipe down personal equipment with the M291 skin decontamination kit (SDK) or the M295 decontamination kit, individual equipment (DKIE).</li> <li>c. Conduct the operator's spray down with M11/M13 decontamination apparatus (portable) or the operator's wipe down using the M100 decontamination system.</li> </ul> </li> </ol>		
* 4. Unit leaders provide NBC reports to the supporting headquarters. (031-503- 3005, 04-5030.00-2008, S1-5030.00-1010)		

TASK STEPS AND PERFORMANCE MEASURES	GO	NO-GO
<ul><li>a. Forward initial NBC 1 chemical report within 20 minutes after attack or attack notification.</li><li>b. Forward follow-up NBC 1 report within 20 minutes after the attack.</li></ul>		
<ul> <li>* 5. Unit leaders initiate unmasking procedures. (031-503-3002, 04-5030.00-2021) <ul> <li>a. Check area for physical signs of liquid contamination using M8/M9 detector paper or check results of chemical agent detector kit.</li> <li>b. Select two individuals to conduct unmasking procedures.</li> <li>c. Direct selected personnel to conduct unmasking procedures (see task step 6).</li> <li>d. Observe selected individuals for symptoms of chemical incapacitation.</li> <li>e. Initiate "All Clear" signal, if no symptoms appear.</li> </ul> </li> </ul>		
<ul> <li>6. Selected personnel employ unmasking procedures. (031-503-1012, 031-503-1025, 031-503-1028) <ul> <li>a. Break mask seal in a shady area.</li> <li>b. Keep eyes open for 15 seconds.</li> <li>c. Clear mask.</li> <li>d. Reseal mask.</li> <li>e. Remain masked for 10 minutes.</li> <li>f. Break the seal of the mask.</li> <li>g. Take two or three breaths.</li> <li>h. Clear mask.</li> <li>i. Reseal mask.</li> <li>j. Remain masked for another 10 minutes.</li> <li>k. Unmask for five minutes.</li> <li>l. Remask for 10 minutes.</li> </ul> </li> </ul>		
<ul> <li>* 7. Commander and leaders reorganize unit area. (071-430-0004, 071-430-0008) <ul> <li>a. Reestablish chain of command.</li> <li>b. Coordinate required unit MOPP level with the supporting HQ.</li> <li>c. Inspect unit personnel to ensure that individuals remain at the directed MOPP level.</li> <li>d. Direct periodic chemical monitoring in the unit area/perimeter.</li> <li>e. Supervise the request and distribution of replacement chemical defense equipment and supplies.</li> </ul> </li> </ul>		

TASK PERFORMANCE / EVALUATION SUMMARY BLOCK							
ITERATION	1M	2M	3M	4M	5M		TOTAL
TOTAL TASK STEPS EVALUATED							
TOTAL TASK STEPS "GO"							
TRAINING STATUS "GO"/"NO-GO"							

# SUPPORTING INDIVIDUAL TASKS

#### Task Number Task Title React to Chemical or Biological Hazard STP 21-I-MQS Protect Yourself from Chemical and Biological STP 21-1-SMCT 01-5030.00-1008 031-503-1012 Injury/Contamination Using Your M24 or M25-Series Protective Mask With Hood

References

## SUPPORTING INDIVIDUAL TASKS

Task Number	Task Title	References
031-503-1014	Identify Chemical Agents Using M8 Detection Paper	STP 21-1-SMCT
031-503-1015	Protect Yourself and Others from NBC Injury/Contamination with the Appropriate Mission-Oriented Protective Posture (MOPP)	STP 21-1-SMCT
031-503-1020	Detect Chemical Agents Using M9 Detector Paper	STP 21-1-SMCT
031-503-1025	Protect Yourself From Chemical and Biological Injury/Contamination Using Your M40 Protective Mask With Hood	STP 21-1-SMCT
031-503-1028	Protect Yourself From Chemical and Biological Injury/Contamination Using Your M42 Protective Mask With Hood	STP 21-1-SMCT
031-503-3002	Conduct Unmasking Procedures	STP 21-24-SMCT
031-503-3005	Submit NBC 1 Report	STP 21-24-SMCT
031-503-3008	Implement Mission-Oriented Protective Posture (MOPP)	STP 21-24-SMCT
04-5030.00-2006	Supervise Unit Response to a Chemical or Biological Attack	STP 21-II-MQS
04-5030.00-2008	Prepare and Submit Nuclear, Biological, or Chemical 1 Report	STP 21-II-MQS
04-5030.00-2010	Use M8 Detector Paper to Identify Chemical Agents	STP 21-II-MQS
04-5030.00-2013	Implement Mission-Oriented Protective Posture Based on Threat or Direction	STP 21-II-MQS
04-5030.00-2014	Use M256 OR M256A Chemical Detection Kit	STP 21-II-MQS
04-5030.00-2021	Conduct Unmasking Procedures	STP 21-II-MQS
S1-5030.00-1010	The NBC Warning and Reporting System	STP 21-I-MQS

#### SUPPORTING COLLECTIVE TASKS: NONE

#### **OPFOR TASKS AND STANDARDS**

**TASK:** Disrupt Enemy Movement and Operations Using Persistent and Non-Persistent Chemical Weapons (12-OPFOR-1001)

**CONDITION:** OPFOR element delivers chemical agents by artillery, aircraft, or other conventional or nonconventional means along selected convoy routes and in enemy garrison and field locations.

**STANDARD:** 1. Deliver chemical agents by surprise in selected enemy field or garrison location, or along convoy route. 2. Contaminate enemy personnel, equipment, and supplies. 3. Delay movement enemy supplies, personnel, and equipment. 4. Increase enemy vulnerability to other forms of attack. 5. Inflict a modest rate of casualties on enemy forces.

ELEMENTS:	PERSONNEL GROUP
	COMMAND SECTION
	HHD
	S2/S3 SECTION

 TASK:
 Respond to a Biological Attack
 (03-4-0019.12-0019)

 (FM 3-11-4)
 (FM 3-0)

 (FM 3-11-3)
 (FM 3-11-5)

ITERATION:	1M	2M	3M	4M	5M	(Circle)
COMMANDER/LEADER ASSESS	MENT:		Т	Р	U	(Circle)

(FM 3-11)

(FM 4-0)

**CONDITIONS:** Threat forces and terrorist elements have biological weapons and it is suspected that some have recently been used. The unit is located in a tactical or garrison area. A security plan has been established and implemented. A standing operating procedure has been developed and is present. Communications have been established with higher headquarters (HQ), supported units, adjacent units, and the base defense operations center (BDOC) or the installation emergency operations center (EOC). Personnel have been issued protective masks and clothing and are at MOPP2. A warning order has been received indicating high probability of a biological attack within the next 24 hours and directing increased readiness. A low flying OPFOR aircraft has flown over the area dispensing bomblet munitions that explode in the air with a "pop" dispensing a liquid substance. This task is always performed in MOPP4.

**TASK STANDARDS:** The alarm was sounded and all personnel took immediate action to assume MOPP4. Reports were rendered, casualties were isolated and treated, action was taken to identify the agent, security was reestablished, and essential critical missions resumed. The MOPP level is lowered when approved by appropriate authorities on the advice of technical experts and generally at no time prior to four hours after the attack.

TASK STEPS AND PERFORMANCE MEASURES	GO	NO-GO
<ol> <li>All personnel take immediate protective actions. (031-503-1015, 031-503-1019, 031-503-1025, 031-503-1026, 031-503-3008, 805C-PAD-2060)         <ul> <li>Assume MOPP4.</li> <li>Sound the alarm.</li> <li>Repulse or eliminate the delivery vehicle or weapons.</li> <li>Remove toxic agent from exposed skin.</li> <li>Reduce MOPP level when directed.</li> <li>Treat casualties.</li> </ul> </li> <li>NOTE: See task 08-2-0003.12-0003 for casualty treatment procedures.</li> <li>Report casualties.</li> <li>NOTE: See task 08-2-C316.12-C316 for procedures for transporting casualties.</li> <li>Observe other soldiers for symptoms of toxic exposure.</li> <li>Decontaminate essential supplies and equipment.</li> <li>Resume security duties.</li> <li>Report unexploded munitions, unusual occurrences such as the unexplained death of birds, animals, and insects and increased numbers of rodents and vectors.</li> </ol>		
<ul> <li>* 2. Commanders and leaders direct biological attack response actions. (031-503-1015, 031-503-1019, 031-503-1025, 031-503-3007, 031-503-3008, 031-503-4002, 04-5030.00-2017)         <ul> <li>a. Verify receipt of attack warning by all unit elements.</li> </ul> </li> </ul>		

TASK STEPS AND PERFORMANCE MEASURES	GO	NO-GO
b. Report attack information to subordinate, adjacent, and downwind units and		
the BDOC or installation EOC.		
<li>c. Maintain 24/7 manning of communications equipment.</li>		
d. Mark the contaminated areas.		
e. Direct collection, sampling, monitoring, and identification of toxic agent		
actions.		
f. Request outside NBC, medical, veterinarian, and other required support.		
g. Provide status reports to higher HQ/BDOC/EOC.		
<ol> <li>Submit an initial NBC 1 report (suspected biological attack) according to the TSOP.</li> </ol>		
(2) Prepared and disseminated an NBC 3 report to subordinate units		
according to the TSOP.		
(3) Transmit a follow-up NBC 1 report that includes observation		
information, when observations showed that it was probably a		
biological attack.		
h. Direct decontamination activities.		
i. Direct reorganization/battlefield consolidation activities.		
j. Ensure that preventive medicine and field sanitation procedures are		
implemented.		
<ul> <li>Inspect implementation of protective measures.</li> </ul>		
* 3. Leaders supervise implementation of biological attack response actions. (031-		
503-1015, 031-503-1019, 031-503-1025, 031-503-1026, 031-503-3007, 031-		
503-3008, 031-503-4002, 031-507-1021, 04-5030.00-2017, 04-8310.00-3007,		
081-831-1000, 081-831-1054)		
a. Disseminate warning information.		
b. Isolate and treat casualties.		
<ul> <li>c. Control access to and egress from collective shelters.</li> </ul>		
d. Supervise decontamination activities.		
e. Wrap, mark, and isolate killed in action (KIA).		
f. Prepare requests for medical, NBC, and veterinarian support.		
g. Restrict consumption of rations and water until verified safe.		
h. Implement restricted movement of vehicles and other equipment in the		
contaminated area.		
i. Conduct reorganization/battlefield consolidation functions.		
j. Inspect soldiers to assure proper implementation of protective measures.		
4. NBC Team reacts to the biological attack. (01-5060.02-0057, 031-503-1011,		
031-503-1015, 031-503-1019, 031-503-1025, 031-503-1026, 031-503-3007,		
031-503-3008, 031-503-4002, 031-507-1021, 04-5030.00-2017)		
<ol> <li>Monitor special NBC communication nets 24/7.</li> </ol>		
<ul> <li>Monitor detection equipment and material.</li> </ul>		
c. Implement collection and sampling procedures.		
d. Request external support to identify toxic agent.		
e. Forward NBC 1 and NBC 3 reports.		
f. Mark contaminated areas.		
<ul> <li>g. Provide technical advice and assistance on biological weapon protection.</li> <li>b. Supervise decontamination activities</li> </ul>		
<ul> <li>h. Supervise decontamination activities.</li> <li>i. Replenish NBC equipment and supplies.</li> </ul>		
* 5. Commander and leaders reorganize the unit.		
a. Reestablish the chain of command and communications.		
b. Receive the element status, consolidate the status, and relay status to		
higher HQ.		
c. Direct that casualties be identified, treated, marked, and transported.		

TASK STEPS AND PERFORMANCE MEASURES	GO	NO-GO
d. Ensure that mission operations continue.		

TASK PERFORMANCE / EVALUATION SUMMARY BLOCK							
ITERATION	1M	2M	3M	4M	5M		TOTAL
TOTAL TASK STEPS EVALUATED							
TOTAL TASK STEPS "GO"							
TRAINING STATUS "GO"/"NO-GO"							

## SUPPORTING INDIVIDUAL TASKS

Task Number	Task Title	References
01-5060.02-0057	Prepare and Disseminate NBC 1 Report	STP 21-II-MQS
031-503-1011	Maintain Your M24 or M25-Series Protective Mask with Hood	STP 21-1-SMCT
031-503-1015	Protect Yourself and Others from NBC Injury/Contamination with the Appropriate Mission-Oriented Protective Posture (MOPP)	STP 21-1-SMCT
031-503-1019	React to Chemical or Biological Hazard/Attack	STP 21-1-SMCT
031-503-1025	Protect Yourself From Chemical and Biological Injury/Contamination Using Your M40 Protective Mask With Hood	STP 21-1-SMCT
031-503-1026	Maintain Your M40-Series Protective Mask with Hood	STP 21-1-SMCT
031-503-3007	Direct Preparation for Nuclear, Biological and Chemical (NBC) Attack	STP 21-24-SMCT
031-503-3008	Implement Mission-Oriented Protective Posture (MOPP)	STP 21-24-SMCT
031-503-4002	Supervise Unit for a Nuclear, Biological, and Chemical (NBC) Attack	STP 21-24-SMCT
031-507-1021	Mark NBC Contaminated Area	STP 3-54B2-SM
04-5030.00-2017	Prepare for Nuclear, Biological, or Chemical Attack	STP 21-II-MQS
04-8310.00-3007	Evaluate a Casualty	STP 21-I-MQS
081-831-1000	Evaluate a Casualty	STP 21-1-SMCT
081-831-1054	Transport Casualties	STP 21-1-SMCT
805C-PAD-2060	Report Casualties	STP 21-24-SMCT

## SUPPORTING COLLECTIVE TASKS: NONE

#### **OPFOR TASKS AND STANDARDS**

**TASK:** Disrupt Enemy Operations Using Biological Weapons (12-OPFOR-1014)

**CONDITION:** OPFOR element delivers biological agents by artillery, aircraft, or other conventional or non-conventional means. Terrorist element delivers biological agent by aircraft or other conventional or non-conventional means.

**STANDARD:** 1. Deliver biological agents by surprise in selected enemy field or garrison location. 2. Contaminate enemy personnel, equipment, and supplies. 3. Inflict a modest rate of casualties on enemy forces.

ELEMENTS: PERSONNEL GROUP COMMAND SECTION HHD S1 SECTION S2/S3 SECTION S4 SECTION

 TASK:
 Prepare for a Nuclear Attack
 (03-3-C206.12-C206)

 (FM 3-11-4)
 (FM 3-11-3)

ITERATION:	1	2	3	4	5	(Circle)
COMMANDER/LEADER ASSESSM	IENT:		Т	Р	U	(Circle)

**CONDITIONS:** The unit receives notice that a nuclear attack is probable and actions must be initiated to minimize casualties and damage. While conducting operations, the unit may encounter terrorist operations and hostile attempts to gain information about friendly forces. This task should not be trained in MOPP4.

**TASK STANDARDS:** Unit personnel hardened positions and equipment, and conducted continuous monitoring.

TASK STEPS AND PERFORMANCE MEASURES	GO	NO-GO
<ol> <li>Leaders and soldiers perform defensive preparation for a nuclear attack. (031- 503-1018, 031-503-3007, 04-5030.00-2017)         <ul> <li>Place vehicles and equipment for best terrain shielding (hill masses, slopes, culverts, depressions).</li> <li>Turn off and disconnect nonessential electronic equipment IAW unit standing operating procedure (SOP).</li> <li>Tie down essential antennas.</li> <li>Take down nonessential antenna leads IAW unit SOP or other guidance.</li> <li>Improve shelters with consideration for blast, thermal, and radiation effects.</li> <li>Zero dosimeters.</li> <li>Secure loose, flammable, explosive items, and food or water containers, to material them for an antenna secure and food.</li> </ul> </li> </ol>		
protect them from nuclear weapons effects. h. Take cover in hardened shelters, if available. i. Use field expedient shelters.		
<ul> <li>* 2. Leaders take additional actions consistent with the tactical situation. (031-503-1018, 031-503-3007)</li> <li>a. Continue periodic monitoring.</li> </ul>		
<ul> <li>Report all dose rate and dosimeter readings to higher headquarters.</li> </ul>		

TASK PERFORMANCE / EVALUATION SUMMARY BLOCK							
ITERATION	1	2	3	4	5		TOTAL
TOTAL TASK STEPS EVALUATED							
TOTAL TASK STEPS "GO"							
TRAINING STATUS "GO"/"NO- GO"							

"\*" indicates a leader task step.

# SUPPORTING INDIVIDUAL TASKS

Task Number	Task Title	References
031-503-1018	React to a Nuclear Hazard/Attack	STP 21-1-SMCT
031-503-3007	Direct Preparation for Nuclear, Biological and Chemical (NBC) Attack	STP 21-24-SMCT
04-5030.00-2017	Prepare for Nuclear, Biological, or Chemical Attack	STP 21-II-MQS

## SUPPORTING COLLECTIVE TASKS: NONE

## OPFOR TASKS AND STANDARDS: NONE

#### ELEMENTS: PERSONNEL GROUP COMMAND SECTION HHD

**TASK:** Respond to the Initial Effects of a Nuclear Attack (03-3-C223.12-C223) (FM 3-11-3) (FM 3-11-4) (FM 3-11-5)

ITERATION:	1	2	3	4	5	(Circle)
COMMANDER/LEADER ASSESSM	IENT:		Т	Р	U	(Circle)

**CONDITIONS:** A brilliant flash of light and a mushroom-shaped cloud have been observed. The unit may or may not have received a warning. This task should not be trained in MOPP4.

**TASK STANDARDS:** Personnel took immediate actions to minimize their exposure to the initial effects of a nuclear detonation. The unit conducted damage control actions, reorganized, reestablished security and continued operations.

TASK STEPS AND PERFORMANCE MEASURES	GO	NO-GO
<ol> <li>All personnel take immediate protective actions in response to a nuclear attack without warning. (01-5030.00-1003, 031-503-1018)         <ul> <li>Close eyes immediately.</li> <li>Drop to the ground in a prone position, with head toward blast, if possible. (If in the hatch of an armored vehicle, immediately drop down inside the track.)</li> <li>Keep head and face down and helmet on.</li> <li>Remain down until the blast wave passes and all debris stops falling.</li> </ul> </li> </ol>		
<ul> <li>2. All personnel take immediate protective actions in response to a nuclear attack with warning. (01-5030.00-1003, 031-503-1018, 031-503-4003) <ul> <li>a. Identify the best available shelter (foxholes/inside shelters).</li> <li>b. Move to the shelter.</li> <li>c. Take actions to protect themselves from the blast and radiation.</li> <li>d. Keep clothing loosely fitted with headgear on at all times.</li> <li>e. Protect eyes and minimize exposed skin areas.</li> </ul> </li> </ul>		
<ul> <li>* 3. Leaders reorganize the unit. (031-503-3006, 031-503-4003, 031-506-1051, 081-831-1005, 081-831-1007, 081-831-1016, 081-831-1017, 081-831-1025, 081-831-1033, 081-831-1034, 805C-PAD-2060) <ul> <li>a. Ensure weapons systems are operational.</li> <li>b. Reestablish chain of command.</li> <li>c. Reestablish communications.</li> <li>d. Submit NBC 1 (Nuclear) report to higher HQ.</li> <li>e. Treat casualties.</li> </ul> </li> <li>NOTE: See task 08-2-0003.12-0003 for casualty treatment procedures. <ul> <li>f. Report casualties.</li> <li>g. Transport casualties.</li> </ul> </li> <li>NOTE: See task 08-2-C316.12-C316 for procedures for transporting casualties.</li> <li>h. Evaluate facilities for protection from residual radiation.</li> <li>i. Implement continuous monitoring.</li> <li>j. Submit damage assessment to higher HQ.</li> <li>k. Initiate area damage control plan as required.</li> <li>l. Extinguish all fires before they spread out of control.</li> </ul>		
<ol> <li>Soldiers right overturned vehicles (551-721-1352)</li> <li>a. Check for loss of coolant, fuel, and battery fluids.</li> </ol>		

TASK STEPS AND PERFORMANCE MEASURES	GO	NO-GO
<ul> <li>Perform operator maintenance to restore moderately damaged vehicles to combat use.</li> </ul>		
<ul> <li>5. Selected personnel improve cover (if applicable). (031-506-1052)</li> <li>a. Choose dense covering material.</li> <li>b. Cover in depth.</li> <li>c. Provide strong support.</li> <li>d. Cover as much of the opening as practical.</li> </ul>		

TASK PERFORMANCE / EVALUATION SUMMARY BLOCK								
ITERATION	1	2	3	4	5		TOTAL	
TOTAL TASK STEPS EVALUATED								
TOTAL TASK STEPS "GO"								
TRAINING STATUS "GO"/"NO-GO"								

#### SUPPORTING INDIVIDUAL TASKS

Task Number	Task Title	References
01-5030.00-1003	Respond to a Nuclear Attack	STP 21-II-MQS
031-503-1018	React to a Nuclear Hazard/Attack	STP 21-1-SMCT
031-503-3006	Supervise Radiation Monitoring Procedures	STP 21-24-SMCT
031-503-4003	Control Unit Radiation Exposure	STP 21-24-SMCT
031-506-1051	Record Data on DA Forms 1971or 1971-1-R	STP 3-54B2-SM
031-506-1052	Protect Yourself and Others from Chemical	STP 21-1-SMCT
	and Biological Injury/Contamination by Using	
	a Collective Protection Shelter	
081-831-1005	Perform First Aid to Prevent or Control Shock	STP 21-1-SMCT
081-831-1007	Perform First Aid for Burns	STP 21-1-SMCT
081-831-1016	Put On a Field or Pressure Dressing	STP 21-1-SMCT
081-831-1017	Put On a Tourniquet	STP 21-1-SMCT
081-831-1025	Perform First Aid for an Open Abdominal	STP 21-1-SMCT
	Wound	
081-831-1033	Perform First Aid for an Open Head Wound	STP 21-1-SMCT
081-831-1034	Perform First Aid for a Suspected Fracture	STP 21-1-SMCT
551-721-1352	Perform Vehicle PMCS	STP 21-1-SMCT
805C-PAD-2060	Report Casualties	STP 21-24-SMCT

#### SUPPORTING COLLECTIVE TASKS: NONE

#### **OPFOR TASKS AND STANDARDS**

**TASK:** Disrupt Enemy Movement and Operations Using Nuclear Weapons (12-OPFOR-1002)

**CONDITION:** Nuclear weapons, dirty radiological devices, or other non-conventional radiological weapons are employed against a troop concentration, key terrain, facility, or support area.

**STANDARD:** 1. Deliver weapon by surprise in selected enemy area. 2. Contaminate selected personnel, equipment, supplies, facilities, and terrain. 3. Destroy a modest amount of personnel, equipment, and supplies. 4. Deny enemy use of specified area. 5. Disrupt or delay movement of personnel and the use of equipment, supplies, and terrain.

#### ELEMENTS: PERSONNEL GROUP COMMAND SECTION HHD

 TASK:
 Respond to the Residual Effects of a Nuclear Attack (03-3-C222.12-C222)

 (<u>FM 3-11-5</u>)
 (FM 3-11-3)

 (FM 3-11-4)

ITERATION:	1	2	3	4	5	М	(Circle)
COMMANDER/LEADER ASSESSM	IENT:		Т	Р	U		(Circle)

**CONDITIONS:** Unit is located within a predicted fallout area. The mission does not allow movement from the predicted fallout area. While conducting operations, the unit may encounter terrorist operations and hostile attempts to gain information about friendly forces. Some iterations of this task should be performed in MOPP4.

**TASK STANDARDS:** The unit responds to the residual effects of a nuclear attack by taking actions to minimize personnel exposure to residual radiation; protecting equipment, material, and supplies; and monitoring the radiation exposure of personnel. At MOPP4, performance degradation factors increase preparation time.

TASK STEPS AND PERFORMANCE MEASURES	GO	NO-GO
<ul> <li>* 1. Commander and key leaders develop a contingency plan. (031-503-3006, 04-5030.00-2007)</li> <li>a. Use guidance from higher HQ based on the mission and previous radiation exposure.</li> <li>b. Plan for rotation of individuals to minimize exposure.</li> <li>c. Designate personnel to monitor fallout.</li> </ul>		
<ul> <li>* 2. OIC/NCOIC prepares unit for fallout. (01-5030.00-1003, 01-5050.02-0019, 031-503-1018, 031-503-3006, 04-5030.00-2007, 04-5030.00-2020) <ul> <li>a. Ensures individuals cover their nose and mouth with clean cloth; roll sleeves down; and wear gloves.</li> </ul> </li> <li>NOTE: Personnel may don protective mask or cover nose and mouth with clean cloth to reduce inhalation hazard. Personnel may don MOPP4 to reduce contamination from fallout.</li> <li>b. Covers equipment, munitions, petroleum-oils-lubricants (POL), food, and water containers or places them inside shelters or vehicles.</li> <li>c. Uses shelters, closed vehicles, or available shielding to protect personnel from fallout.</li> <li>d. Ensures continuous monitoring is maintained using available NBC detection and identification equipment.</li> </ul>		
<ul> <li>3. Designated personnel monitor fallout. (01-5030.00-1003, 01-5050.02-0019, 031-503-1018, 031-503-3006, 031-506-1051, 031-506-2010, 031-506-2015, 04-5030.00-2007, 04-5030.00-2020) <ul> <li>a. Maintain total dose information using available total dose instruments.</li> <li>b. Ensure exposure is minimized while commander determines if relocation to a clean area is necessary or possible.</li> <li>c. Calculate optimum time of exit.</li> <li>d. Send NBC 4 reports to higher HQ as required, using secure means when possible.</li> <li>e. Treat casualties.</li> </ul> </li> <li>NOTE: See task 08-2-0003.12-0003 for casualty treatment procedures. <ul> <li>f. Report casualties.</li> <li>g. Transport casualties.</li> </ul> </li> </ul>		

TASK STEPS AND PERFORMANCE MEASURES	GO	NO-GO
NOTE: See task 08-2-C316.12-C316 for procedures for transporting casualties.		

TASK PERFORMANCE / EVALUATION SUMMARY BLOCK									
ITERATION	1	2	3	4	5	М	TOTAL		
TOTAL TASK STEPS EVALUATED									
TOTAL TASK STEPS "GO"									
TRAINING STATUS "GO"/"NO- GO"									

## SUPPORTING INDIVIDUAL TASKS

Task Number	Task Title	References
01-5030.00-1003	Respond to a Nuclear Attack	STP 21-II-MQS
01-5050.02-0019	Defensive Measures Against Nuclear Weapons Effects	STP 21-I-MQS
031-503-1018	React to a Nuclear Hazard/Attack	STP 21-1-SMCT
031-503-3006	Supervise Radiation Monitoring Procedures	STP 21-24-SMCT
031-506-1051	Record Data on DA Forms 1971-R or 1971-1-R	STP 3-54B2-SM
031-506-2010	Calculate Time of Entry/Time of Stay for Fallout Areas	STP 3-54B2-SM
031-506-2015	Compute Total Dose for Fallout Area	STP 3-54B2-SM
04-5030.00-2007	Supervise Unit Response to Nuclear Attack or Radiological Hazard	STP 21-II-MQS
04-5030.00-2020	Supervise Nuclear, Biological, or Chemical Decontamination	STP 21-II-MQS
805C-PAD-2060	Report Casualties	STP 21-24-SMCT

### SUPPORTING COLLECTIVE TASKS: NONE

#### ELEMENTS: PERSONNEL GROUP COMMAND SECTION HHD

<b>TASK:</b> Perform Area Damage Control ( <u>FM 3-90</u> )	(12-7-4060) (FM 101-5)			(F	M 5-10	4)		
ITERATION:		1	2	3	4	5	М	(Circle)
COMMANDER/LE	ADER ASSESSME	ENT:		Т	Р	U		(Circle)

**CONDITIONS:** Hostile operations, natural disaster (severe weather, earthquakes, and floods) or an accident in the unit area has caused moderate to heavy casualties and major damage and destruction of unit supplies, equipment, and facilities. The unit mission in support of forces engaged in full spectrum operations has ceased. The base defense plan and unit standing operating procedures are present. Unit personnel are trained on individual area damage control (ADC) tasks. Small hostile forces, terrorists, and hostile force sympathizers are operating in the area. The unit, while operating as part of an operational base defense, has been directed by the base defense operations center (BDOC) to perform area damage control functions in its area. Some iterations of this task should be performed in MOPP4.

**TASK STANDARDS:** Prompt action was taken to minimize casualties and the adverse effects of the hostile action/disaster. Mission support was expeditiously restored in keeping with the commander's priorities and guidance from supporting and supported units. At MOPP4, performance degradation factors increase time required to conduct area damage control.

TASK STEPS AND PERFORMANCE MEASURES	GO	NO-GO
NOTE: In many cases, unit personnel will be assigned to provisional ADC teams of a base defense force and will conduct ADC functions under base defense command and control. This T&EO is written to allow the unit to train and evaluate the same basic area damage control tasks under the command and control of unit leaders. Commanders should adjust this T&EO to accommodate their local situations.		
<ul> <li>* 1. Commander, staff, and leaders direct ADC operations. (04-8310.00-3007, 081-831-0101, 850-001-3001) <ul> <li>a. Establish a temporary ADC operations center.</li> <li>b. Assess casualties and damage.</li> <li>c. Establish ADC priorities.</li> <li>d. Establish security for damaged area.</li> <li>e. Reestablish communications and warning systems.</li> <li>f. Coordinate non-medical evacuation for mass casualties.</li> <li>g. Direct actions to prevent extension or continuation of damage (e.g., fire fighting, flood prevention).</li> <li>h. Request explosive ordnance disposal (EOD), fire fighting, decontamination, engineer, and other external support.</li> <li>i. Organize ADC teams.</li> <li>j. Task ADC teams.</li> <li>k. Identify danger areas.</li> <li>l. Request emergency replacements, supplies, and equipment.</li> <li>m. Establish straggler and civilian control procedures.</li> <li>n. Direct resumption of critical support functions.</li> <li>o. Provide status reports to the BDOC.</li> <li>p. Maintain ADC situation map.</li> <li>q. Inspect ADC operations and activities.</li> </ul> </li> </ul>		
<ol> <li>Unit personnel perform ADC. (04-8310.00-3007, 071-326-0513, 081-831-1054, 093-401-5000, 805C-42A-1255, 805C-PAD-2060)</li> </ol>		

TASK STEPS AND PERFORMANCE MEASURES	GO	NO-GO
a. Prevent extension or continuation of damage (e.g., fire fighting, flood		
prevention).		
<ul> <li>b. Provide self- buddy-first aid and care.</li> </ul>		
<ul> <li>c. Conduct light recovery, clearing, and fire fighting operations.</li> </ul>		
d. Transport casualties.		
e. Report casualties.		
f. Maintain security.		
g. Establish traffic and route controls.		
h. Isolate danger areas and unexploded ordnance.		
i. Escort fire fighting, medical, EOD, decontamination, and other emergency		
response teams.		
<ol> <li>Conduct emergency decontamination of personnel, supplies, and equipment.</li> </ol>		
k. Make field-expedient repairs to key items of equipment and facilities.		
I. Reconstruct security/fighting positions.		
* 3. Commander, staff, and leaders conduct ADC follow-up actions.		
a. Reestablish unit security.		
<ul> <li>b. Cross-level personnel and equipment to compensate for critical losses.</li> </ul>		
<ul> <li>Request replacements, supplies, ammunition, and equipment.</li> </ul>		
<ul> <li>Inspect unit and external support ADC operations and activities.</li> </ul>		
e. Request additional external support.		
f. Resume full mission support.		
g. Provide final reports.		
h. Conduct unit after action review.		

TASK PERFORMANCE / EVALUATION SUMMARY BLOCK							
ITERATION	1	2	3	4	5	М	TOTAL
TOTAL TASK STEPS EVALUATED							
TOTAL TASK STEPS "GO"							
TRAINING STATUS "GO"/"NO- GO"							

## SUPPORTING INDIVIDUAL TASKS

Task Number	Task Title	References
04-8310.00-3007	Evaluate a Casualty	STP 21-I-MQS
071-326-0513	Select Temporary Fighting Positions	STP 21-1-SMCT
081-831-0101	Request Medical Evacuation	STP 21-24-SMCT
081-831-1054	Transport Casualties	STP 21-1-SMCT
093-401-5000	Identify Unexploded Ordnance (UXO) Hazards	STP 21-1-SMCT
805C-42A-1255	Prepare Casualty Reports	STP 12-42A12-SM
805C-PAD-2060	Report Casualties	STP 21-24-SMCT
850-001-3001	Control Mission Safety Hazard	STP 21-24-SMCT

## SUPPORTING COLLECTIVE TASKS: NONE

ELEMENTS: PERSONNEL GROUP COMMAND SECTION HHD S2/S3 SECTION

**TASK:** Conduct Operational Decontamination (03-3-C224.12-C224)(FM 3-11-5)(FM 3-11-3)

ITERATION:	1M	2M	3M	4M	5M	(Circle)
COMMANDER/LEADER ASSESSM	IENT:		Т	Р	U	(Circle)

(FM 3-11-4)

**CONDITIONS:** The unit is in a nuclear, biological, or chemical (NBC) contaminated area. Personnel are experiencing degraded combat effectiveness. Time and the tactical situation permit the unit to conduct military oriented protective posture (MOPP) gear exchange and vehicle wash down. Site security is established. Replacement MOPP gear for each soldier; all organic equipment (such as NBC detection, decon, and marking materials; pioneer tools; communications equipment; vehicles and supplies); and applicable field manuals are on hand or available. Decon unit support, decon site and link-up point locations are established. While conducting operations, the unit may encounter terrorist operations and hostile attempts to gain information about friendly forces. This task is always performed in MOPP4.

**TASK STANDARDS:** Unit personnel decontaminated individual gear and conducted MOPP gear exchange without sustaining additional casualties from NBC contamination. Personnel limited the contamination transfer hazard by removing gross chemical contamination on equipment, and minimized contamination on soldiers IAW FM 3-11-5. Radiological contamination was reduced to negligible risk levels. Chemical and biological contamination was reduced until it was safe to unmask.

TASK STEPS AND PERFORMANCE MEASURES	GO	NO-GO
<ul> <li>* 1. Commander establishes decontamination priorities. (031-503-1014, 031-503-3006, 031-503-3010)</li> <li>a. Determines extent of contamination.</li> <li>b. Receives input from leaders/higher HQ.</li> <li>c. Establishes priorities of decontamination.</li> </ul>		
<ul> <li>* 2. Commander and key leaders coordinate with higher HQ. (031-506-3001) <ul> <li>a. Obtain permission to conduct decontamination and obtain necessary support.</li> <li>b. Select link-up point to meet supporting units (supporting supply activity, power driven decon equipment crew, etc).</li> <li>c. Coordinate with supporting elements.</li> <li>d. Request replacement MOPP gear.</li> <li>e. Coordinate with supporting units to determine if they would also conduct a MOPP gear exchange.</li> </ul> </li> </ul>		
<ul> <li>* 3. Unit leaders and NBC personnel select a site to conduct the operation. (031-507-2038) <ul> <li>a. Establish area security.</li> <li>b. Ensure adequate overhead concealment.</li> <li>c. Ensure good drainage.</li> <li>d. Ensure easy access and exit (off the main routes).</li> <li>e. Ensure a nearby water source large enough to support the vehicle wash down and large enough to accommodate elements involved in the operational decontamination (100 square meters for both vehicle wash down and MOPP gear exchange sites).</li> </ul> </li> </ul>		

TASK STEPS AND PERFORMANCE MEASURES	GO	NO-GO
<ul> <li>4. Selected personnel coordinate for operational decon support. (01-5030.00-1007, 031-506-3001) <ol> <li>Request operational decon support.</li> <li>Notify higher HQ of the area for the operational decon.</li> <li>Establish communications with the decon element.</li> <li>Ensure that the decon element knows the locations of the link up and the selected decon site.</li> <li>Provide necessary information to the supporting unit, including: <ol> <li>Designation of the contaminated unit.</li> <li>Location of the contaminated unit.</li> <li>Frequency and call sign of the contaminated unit.</li> <li>Number of personnel for a MOPP gear exchange.</li> <li>Number of vehicles and equipment, by type, that were contaminated.</li> <li>Type of contamination.</li> </ol> </li> </ol></li></ul>		
<ul> <li>5. Unit personnel and personnel of supporting units move to decon site. (01-5030.00-1007)</li> <li>a. Meet at link up point as coordinated.</li> <li>b. Ensure contaminated unit provides security at both link up point and decon site.</li> </ul>		
<ul> <li>6. Designated personnel and personnel of supporting unit prepare for operational decontamination. (01-5030.00-1007, 031-506-3001) <ul> <li>a. Set up the decon site.</li> <li>(1) Supporting power-driven decontamination equipment (PDDE) crew sets up vehicle wash down site.</li> <li>(2) Contaminated unit personnel set up MOPP gear exchange site, no less than 50 meters upwind of the vehicle wash down site.</li> <li>(3) The remainder of the unit's personnel prepare their equipment for decon.</li> <li>b. Accomplish actions in pre-decon area.</li> <li>(1) Vehicle crews (except for operators) dismount.</li> <li>(2) Dismounted crews remove mud and camouflage from vehicles.</li> <li>(3) Separate vehicles and dismounted crews.</li> <li>(a) Ensure vehicle operators are briefed (include use of overhead cover and concealment and the proper interval).</li> <li>(b) Ensure vehicles are buttoned up (all doors and other openings are closed or covered.</li> <li>(4) Move vehicles, with operators, to the vehicle wash down site.</li> <li>(5) Move dismounted crews and all other soldiers in the contaminated unit to the MOPP gear exchange site.</li> </ul> </li> </ul>		
<ul> <li>* 7. The decon unit NCOIC supervises operation of the vehicle wash down site (selected organizational personnel accomplish the wash down actions). (031-506-3001, 031-507-2038) <ul> <li>a. Ensures vehicle operators maintain the proper interval between vehicles while processing through the wash down station.</li> <li>b. Ensures vehicles are washed properly. <ul> <li>(1) Start at top and work down.</li> <li>(2) Spray hot soapy water for two to three minutes per vehicle.</li> <li>(3) Monitor water consumption.</li> <li>c. Ensures vehicles move to assembly area after vehicle wash down.</li> </ul> </li> </ul></li></ul>		

TASK STEPS AND PERFORMANCE MEASURES	GO	NO-GO
<ul> <li>8. Contaminated soldiers conduct MOPP gear exchange. (031-503-1007, 031-503-1023, 031-503-3009, 031-507-2038)</li> <li>NOTE: Ensure supporting units have the opportunity to use the MOPP gear exchange site before proceeding.</li> <li>NOTE: Ensure the supporting decontamination unit cleans and marks the site and reports the area of contamination (using an NBC 5 report) to higher HQ.</li> <li>a. Prepare equipment decontamination station.</li> <li>b. Brief MOPP gear exchange participants on procedures to be followed.</li> <li>c. Place decontaminated individual equipment on a clear surface (plastics, poncho, or other similar material).</li> <li>d. Exchange MOPP gear.</li> <li>e. Move soldiers to the assembly area after completion of MOPP gear exchange.</li> <li>f. Ensure all personnel and equipment are accounted for after completion of the operational decontamination.</li> </ul>		
<ul> <li>* 9. Commander reports to higher HQ. (031-503-3006, 031-503-3010, 031-506-3001)</li> <li>a. Reports the completion and the location of the vehicle wash down and MOPP gear exchange.</li> <li>b. Requests permission to perform unmasking procedures if, through testing, the determination has been made that no agent is present.</li> <li>c. Determines the adequacy of decontamination and adjusts MOPP level as required.</li> </ul>		

TASK PERFORMANCE / EVALUATION SUMMARY BLOCK							
ITERATION	1M	2M	3M	4M	5M		TOTAL
TOTAL TASK STEPS EVALUATED							
TOTAL TASK STEPS "GO"							
TRAINING STATUS "GO"/"NO- GO"							

# SUPPORTING INDIVIDUAL TASKS

Task Number	Task Title	References
01-5030.00-1007	Decontaminate Your Skin and Personal Equipment	STP 21-I-MQS
031-503-1007	Decontaminate Your Skin and Personal Equipment Using an M258A1 Decontamination Kit	STP 21-1-SMCT
031-503-1014	Identify Chemical Agents Using M8 Detection Paper	STP 21-1-SMCT
031-503-1023	Protect Yourself from Nuclear, Biological, and Chemical (NBC) Injury/Contamination When Changing Mission-Oriented Protective Posture (MOPP) Gear	STP 21-1-SMCT
031-503-3006	Supervise Radiation Monitoring Procedures	STP 21-24-SMCT
031-503-3009	Lead MOPP Gear Exchange	STP 21-24-SMCT
031-503-3010	Supervise Employment of Nuclear, Biological, or Chemical Markers	STP 21-24-SMCT

## SUPPORTING INDIVIDUAL TASKS

Task Number	Task Title	References
031-506-3001	Plan Decontamination Operations	STP 3-54B2-SM
031-507-2038	Control Contaminated Waste	STP 3-54B2-SM

# SUPPORTING COLLECTIVE TASKS: NONE

#### ELEMENTS: PERSONNEL GROUP COMMAND SECTION HHD

TASK: Conduct Hasty Displaceme (FM 3-0) (FM 7-30)	ent (12-7-4032) (FM 3-06) (FM 8-10-6)			(F	<sup>-</sup> M 55-1	1)		
ITERATION:		1	2	3	4	5	М	(Circle)
COMMANDER	R/LEADER ASSESSI	MENT:		т	Р	U		(Circle)

**CONDITIONS:** The unit has been directed to relocate to a new location. Threat force contact is estimated to occur within a specified time period. Pre-engagement activities are completed. Indirect fire and smoke support have been coordinated to cover displacement, if required. Initial displacement preparations occurred during defense build-up. Destruction of supplies, documents, and equipment has been coordinated with the area commander. Some iterations of this task should be performed in MOPP4.

**TASK STANDARDS:** Unit personnel relocated within time specified in the order. No serviceable nonmedical supplies, equipment, or recognizable documents of military value were left behind. At MOPP4, performance degradation factors increase time required to conduct displacement.

TASK STEPS AND PERFORMANCE MEASURES	GO	NO-GO
<ul> <li>* 1. Commander and leaders organize unit for hasty displacement. (01-7300.75-0500, 04-3306.01-0005, 071-326-0510, 071-328-5301, 081-831-0101, 158-300-0030A) <ul> <li>a. Assemble soldiers at designated area.</li> <li>b. Brief hasty displacement procedures to soldiers.</li> <li>c. Assign team tasks and responsibilities.</li> <li>d. Designate vehicles to transport casualties.</li> <li>e. Coordinate with higher HQ for possible aerial medical evacuation.</li> <li>f. Coordinate for indirect fire and smoke support with supporting command.</li> <li>g. Brief rear security party.</li> <li>h. Brief location of new assembly area and designated route.</li> </ul> </li> </ul>		
<ul> <li>2. Personnel prepare for hasty displacement.</li> <li>a. Dismantle tentage, antennas, and other essential equipment.</li> <li>NOTE: This task step executed with emphasis on speed rather than standard procedures.</li> <li>b. Load equipment IAW commander's guidance.</li> <li>c. Position vehicles for departure on notice.</li> </ul>		
<ol> <li>Designated personnel destroy non-medical supplies, equipment, and documents, as directed. (301-336-3200)         <ul> <li>a. Destroy documents IAW tactical standing operating procedure (TSOP).</li> <li>b. Destroy supplies IAW appropriate technical manuals (TM) and TSOP.</li> <li>c. Render equipment inoperative IAW appropriate TM.</li> </ul> </li> </ol>		
<ul> <li>4. Soldiers depart area. (01-7200.75-0100, 551-721-1359)</li> <li>a. Conduct orderly departure from area without excessive noises.</li> <li>b. Move elements to new assembly area via prescribed route.</li> </ul>		

TASK PERFORMANCE / EVALUATION SUMMARY BLOCK								
ITERATION	1	2	3	4	5	М	TOTAL	
TOTAL TASK STEPS EVALUATED								
TOTAL TASK STEPS "GO"								
TRAINING STATUS "GO"/"NO- GO"								

#### SUPPORTING INDIVIDUAL TASKS

Task Number	Task Title	References
04-3306.01-0005	React to Indirect Fire	STP 21-I-MQS
071-326-0510	React to Indirect Fire While Dismounted	STP 21-1-SMCT
071-328-5301	Inspect Personnel/Equipment	STP 21-24-SMCT
301-336-3200	Supervise Destruction of Classified Documents/Materials	STP 34-96B14-SM-TG

### SUPPORTING COLLECTIVE TASKS: NONE

ELEMENTS: PERSONNEL GROUP COMMAND SECTION HHD S1 SECTION S2/S3 SECTION S4 SECTION

		(F	M 10-1	)	
		(F	M 21-1	0)	
1	2	3	4	5	(Circle)
		_	_		
ENT:		ſ	Р	U	(Circle)
	1 E <b>NT</b> :	· _	(F 1 2 3	(FM 21-1 1 2 3 4	(FM 10-1) (FM 21-10) 1 2 3 4 5 ENT: T P U

**CONDITIONS:** The unit, with all its personnel, equipment, ammunition, and supplies has arrived in an established support area from which it will provide support to units engaged in the full spectrum of operations. A base defense operations center (BDOC) is operational. The unit has been assigned responsibility for defense of a sector of the perimeter. The unit's quartering party arrived earlier, established preliminary contact with the BDOC, and designated tentative locations for the unit. Threat reinforced infantry squads and terrorists are operating in the area. BDOC, unit, and its higher headquarters (HQ) tactical standing operating procedures (TSOP) are present. Requests for support are being received from supported units. This task should not be trained in MOPP4.

**TASK STANDARDS:** The support facility, with its associated administrative and logistics areas, was emplaced IAW the TSOPs, within six hours or as prescribed, and commenced support activities.

TASK STEPS AND PERFORMANCE MEASURES	GO	NO-GO
<ul> <li>* 1. Commander and key leaders supervise site establishment. (01-5700.01-0001, 04-1910.11-1001, 081-831-1047, 113-571-1022, 113-600-2001, 850-001-3001) <ul> <li>a. Approve positions for administrative, logistical, and support areas.</li> <li>b. Augment established site security.</li> <li>c. Initiate local defense planning.</li> <li>d. Designate vehicle parking areas.</li> <li>e. Establish communications with BDOC, higher HQ, adjacent and supported units.</li> <li>f. Supervise establishment of operational areas.</li> <li>g. Inspect emplacement activities, security, cover, concealment, and camouflage.</li> <li>h. Report status to BDOC, higher HQ, and supported units.</li> </ul> </li> </ul>		
<ul> <li>i. Enforce safety procedures.</li> <li>j. Enforce environmental protection procedures.</li> <li>2. Soldiers establish administrative, logistical, equipment, and support areas. (03-5101.00-0282, 052-191-1362) <ul> <li>a. Set up tentage.</li> <li>b. Inspect existing buildings for suitability as tent substitutes.</li> <li>c. Improve existing buildings used in place of tentage.</li> <li>d. Emplace equipment.</li> <li>e. Camouflage tentage and equipment.</li> <li>f. Install communications and electrical connectivity.</li> <li>g. Establish personnel traffic routes.</li> <li>h. Post signs and other means to mark facilities.</li> <li>i. Harden facility to improve personnel security.</li> </ul> </li> </ul>		

TASK STEPS AND PERFORMANCE MEASURES	GO	NO-GO
<ol> <li>Designated personnel establish communications, computers, and power generating equipment. (01-5700.01-0001, 03-3711.12-0001, 113-571-1022, 113-573-0002, 113-600-2001, 850-001-3001)         <ul> <li>a. Coordinate communications plan with BDOC.</li> <li>b. Install communications, computers, and power equipment.</li> <li>c. Establish individual responsibility for each item of equipment.</li> <li>d. Man communications systems.</li> <li>e. Implement operations security measures.</li> <li>f. Report status to NCOIC.</li> <li>g. Employ safety procedures.</li> <li>h. Employ environmental protection procedures.</li> </ul> </li> </ol>		
<ul> <li>4. Designated NCOIC and soldiers set up field sanitation facilities. (081-831-0102, 081-831-1053, 081-831-9000) <ul> <li>a. Determine approved locations away from mess, water, and troop sleeping areas.</li> <li>b. Construct field latrine.</li> <li>c. Position latrine supplies and equipment.</li> <li>d. Construct hand washing site.</li> <li>e. Establish shower point.</li> <li>f. Establish water point.</li> <li>g. Arrange for periodic inspection of facilities.</li> <li>h. Assign responsibility for facilities.</li> </ul> </li> </ul>		
<ul> <li>5. Designated NCOIC and soldiers establish field feeding provisions. (03-5101.00-0015, 03-5105.00-0002) <ul> <li>a. Receive meals ready to eat.</li> <li>b. Disseminate MREs.</li> <li>c. Establish secure storage for unused MREs.</li> <li>d. Provide potable water.</li> <li>e. Implement hot meal support.</li> <li>f. Provide waste disposal.</li> </ul> </li> </ul>		
<ul> <li>6. Supply personnel establish supply site. (03-5101.00-0284, 03-5105.00-0002, 101-521-1156) <ul> <li>a. Establish security for all supplies.</li> <li>b. Protect supplies from weather and other adverse conditions.</li> <li>c. Establish hardened ammunition storage facility.</li> <li>d. Implement 100 percent accountability for stored and in-use weapons.</li> <li>e. Complete supply documents and accountability records.</li> <li>f. Establish contact with support facilities.</li> <li>g. Inspect supply storage.</li> <li>h. Inspect weapon and ammunition maintenance.</li> </ul> </li> </ul>		

TASK PERFORMANCE / EVALUATION SUMMARY BLOCK							
ITERATION	1	2	3	4	5		TOTAL
TOTAL TASK STEPS EVALUATED							
TOTAL TASK STEPS "GO"							
TRAINING STATUS "GO"/"NO- GO"							

# SUPPORTING INDIVIDUAL TASKS

Task Number	Task Title	References
01-5700.01-0001	Communicate on a Tactical Radio	STP 21-I-MQS
03-3711.12-0001	Implement Operations Security	STP 21-II-MQS
03-5101.00-0015	Determine Field Service Support Requirements	STP 10-92Y24-SM-TG
03-5101.00-0282	Direct the Storage of Unit Supplies, Weapons, Equipment, and Ammunition	STP 10-92Y24-SM-TG
03-5101.00-0284	Inspect Unit Supply Records	STP 21-II-MQS
03-5105.00-0002	Direct Field Feeding Operations	STP 21-II-MQS
04-1910.11-1001	Camouflage Self, Individual Equipment, and Position	STP 21-I-MQS
052-191-1362	Camouflage Equipment	STP 21-1-SMCT
081-831-0102	Supervise Unit Preventive Medicine and Field Sanitation Procedures	STP 21-24-SMCT
081-831-1047	Supervise the Implementation of Preventive Medicine Policies	STP 21-1-SMCT
081-831-1053	Practice Individual Preventive Medicine Countermeasures	STP 21-1-SMCT
081-831-9000	Implement Preventive Medicine Measures (PMM)	STP 21-1-SMCT
101-521-1156	Store Selected Supplies and Equipment in Unit Storage Areas	STP 10-92Y1-SM
113-571-1022	Perform Voice Communications	STP 21-1-SMCT
113-573-0002	Conduct Operations Security (OPSEC) Procedures	STP 21-24-SMCT
113-600-2001	Communicate Via a Tactical Telephone	STP 21-1-SMCT
850-001-3001	Control Mission Safety Hazard	STP 21-24-SMCT

# SUPPORTING COLLECTIVE TASKS: NONE

#### ELEMENTS: PERSONNEL GROUP COMMAND SECTION PERSONNEL OPERATIONS DIVISION

**TASK:** Provide Human Resources Technical Support to Supported and Subordinate Units (12-6-3712)<br/>(FM 12-6)(FM 12-6)

ITERATION:	1	2	3	4	5	(Circle)
COMMANDER/LEADER ASSESSM	IENT:		Т	Р	U	(Circle)

**CONDITIONS:** The organization is providing human resources support to units that are engaged in full spectrum operations. Subordinate elements are positioned throughout the area providing support. Communications with supporting, subordinate, and supported units are established and functioning. The tactical standing operating procedures are is present. Records and reports are being prepared. Requests for human resources technical support and assistance to resolve various actions and problems are being received from subordinate and supported units. This task should not be trained in MOPP4.

**TASK STANDARDS:** The level and quality of human resources support and assistance to subordinate and supported units was monitored on a continuing basis. Problem areas were identified and expeditiously resolved so that the missions of the supported and subordinate units were not disrupted or impaired due to human resources problems.

TASK STEPS AND PERFORMANCE MEASURES	GO	NO-GO
<ul> <li>* 1. Commander and staff conduct liaison with subordinate and supported units. (01-0300.00-0001, 03-9001.12-0003, 03-9001.13-0001, 03-9001.14-0002)</li> <li>a. Establish liaison policies and procedures.</li> <li>b. Assign responsibility for liaison functions.</li> <li>c. Exchange information and feedback.</li> <li>d. Assess human resources support.</li> <li>e. Identify issues and problems requiring resolution.</li> <li>f. Identify requirements for higher headquarters resolution and external support.</li> <li>g. Brief supporting, supported, and subordinate units.</li> </ul>		
<ul> <li>2. Staff monitors human resources support operations. (04-3304.01-0002) <ul> <li>a. Reviews operations, records, and reports.</li> <li>b. Inspects headquarters and subordinate units.</li> <li>c. Conducts field visits to supporting, supported, and subordinate units.</li> <li>d. Conducts field surveys and other data gathering procedures.</li> <li>e. Identifies issues, shortfalls, and problem areas.</li> <li>f. Validates identified issues, problems, and shortfalls.</li> </ul> </li> </ul>		
<ul> <li>3. Staff provides technical support and assistance. (01-0300.00-0001, 03-9001.12-0003, 03-9001.13-0001, 03-9001.14-0002) <ul> <li>a. Specifies individual/element with responsibility for action.</li> <li>b. Determines required adjustment to policies and procedures.</li> <li>c. Prepares implementation instructions, guidance, responses, and revised policies and procedures.</li> <li>d. Staffs responses and revised policies and procedures with supporting and supported units.</li> <li>e. Obtains required external support and assistance.</li> <li>f. Trains staff and subordinate units in revised procedures.</li> <li>g. Briefs command and staff elements.</li> <li>h. Verifies receipt of responses and resolution of problems and shortfall.</li> </ul> </li> </ul>		

TASK PERFORMANCE / EVALUATION SUMMARY BLOCK							
ITERATION	1	2	3	4	5		TOTAL
TOTAL TASK STEPS EVALUATED							
TOTAL TASK STEPS "GO"							
TRAINING STATUS "GO"/"NO- GO"							

### SUPPORTING INDIVIDUAL TASKS

Task Number	Task Title	References
01-0300.00-0001	Conduct Briefings	STP 21-II-MQS
03-9001.12-0003	Communicate Effectively as a Commander or Staff Officer	STP 21-II-MQS
03-9001.13-0001	Solve Problems Using the Military Problem Solving Process	STP 21-II-MQS
03-9001.14-0002	Motivate Subordinates to Accomplish Unit Missions	STP 21-II-MQS
04-3304.01-0002	Conduct Inspection	STP 21-I-MQS

## SUPPORTING COLLECTIVE TASKS: NONE

**ELEMENTS: S4 SECTION** PERSONNEL GROUP COMMAND SECTION S1 SECTION S2/S3 SECTION PERSONNEL OPERATIONS DIVISION FIELD OPERATIONS DIVISION **TASK:** Establish the Corps Personnel Operations Center (12-6-3715) (FM 12-6) (AR 135-155) (AR 140-158) (AR 600-8-1) (AR 600-8-19) (AR 600-8-22) (AR 600-8-29) **ITERATION:** 2 3 5 1 4

COMMANDER/LEADER ASSESSMENT:	Т	Р	U	(Circle)

(Circle)

**CONDITIONS:** The personnel group (PG) is deployed supporting units engaged in full spectrum operations. Specific locations for PG elements and initial site occupancy procedures have been completed. All required personnel, supplies, and equipment are available. PG subordinate units are deployed and operational. Communications with supporting, supported, and subordinate units have been established and are operational. Requests for Corps Personnel Operations Center (CPOC) support are being received from supported, supporting and subordinate units. This task should not be trained in MOPP4.

**TASK STANDARDS:** The CPOC was established IAW TSOP and command guidance. Requests for support were fulfilled accurately, expeditiously, and IAW TSOP and established guidance. No mission delays or failures were caused by a lack of personnel information or support.

TASK STEPS AND PERFORMANCE MEASURES	GO	NO-GO
<ul> <li>* 1. Chief, CPOC and staff leaders establish CPOC.</li> <li>a. Set up operational areas within the CPOC area.</li> <li>b. Establish communications and liaison personnel.</li> <li>c. Establish internal and external policies and procedures.</li> <li>d. Commence manning of each CPOC element.</li> </ul>		
<ul> <li>* 2. Chief, CPOC and staff leaders direct wartime critical personnel procedures and functions. (805C-42A-0013, 805C-42A-0028, 805C-42A-0031, 805C-42A-0400, 805C-42A-1206, 805C-42A-1208, 805C-42A-1209, 805C-42A-1234, 805C-42A-1236, 805C-42A-1241, 805C-42A-1253, 805C-42A-1257, 805C-42A-4021) <ul> <li>a. Supervise strength management actions.</li> <li>b. Supervise staff actions.</li> <li>c. Guide personnel information operations.</li> <li>d. Coordinate morale, welfare, and recreation activities support.</li> <li>e. Provide line of duty, promotion, and awards support.</li> <li>f. Supervise transfer and discharge actions.</li> </ul> </li> </ul>		
<ul> <li>* 3. Chief, CPOC establishes critical information exchange procedures with the Corps/TSC. (805C-42A-0012, 805C-42A-4041) <ul> <li>a. Obtains the corps and PG commanders' human resources support priorities.</li> <li>b. Obtains information on projected operations.</li> <li>c. Verifies task organization.</li> <li>d. Identifies operational considerations and constraints.</li> <li>e. Disseminates priorities and key planning information to supporting and subordinate units.</li> </ul> </li> </ul>		

TASK STEPS AND PERFORMANCE MEASURES	GO	NO-GO
<ul> <li>4. CPOC staff establishes information exchange, data collection, and reporting procedures. (805C-42A-0013, 805C-42A-0028, 805C-42A-1257, 805C-42A-4022, 805C-42A-4025, 805C-42A-4043, 805C-42A-4044)</li> <li>a. Verifies personnel data/information requirements for supporting, supported, and subordinate units and CPOC elements.</li> <li>b. Establish reporting policies, procedures, formats, timelines, modes, and points of contact for personnel data/information developed/required by supporting, supported, and subordinate units and CPOC elements.</li> <li>c. Publishes timelines and formats for CPOC data updates and reports.</li> <li>d. Collects automated and paper-based data/information from supported, supporting, and subordinate units and CPOC elements (included is data on such areas as casualties, replacements, loss estimates, weapon system replacement operations (WSRO) awards, return to duty (RTD) soldiers, and unit strengths).</li> <li>e. Verifies/validates data/information.</li> <li>f. Prepares data/information for dissemination.</li> <li>g. Disseminates data/information to meet requirements.</li> <li>i. Develops additional periodic and one-time reporting requirements.</li> <li>j. Briefs data.</li> </ul>		

TASK PERFORMANCE / EVALUATION SUMMARY BLOCK							
ITERATION	1	2	3	4	5		TOTAL
TOTAL TASK STEPS EVALUATED							
TOTAL TASK STEPS "GO"							
TRAINING STATUS "GO"/"NO- GO"							

# SUPPORTING INDIVIDUAL TASKS

Task Number	Task Title	References
805C-42A-0012	Brief the Personnel Estimate	STP 12-42B-OFS
805C-42A-0013	Manage the Awards and Decorations Program	STP 12-42B-OFS
805C-42A-0028	Manage Personnel Systems Support Operations	STP 12-42B-OFS
805C-42A-0031	Manage Officer Promotions	STP 12-42B-OFS
805C-42A-0400	Manage Separations, Discharges and Eliminations	STP 12-42B-OFS
805C-42A-1206	Recommend Assignment of Soldier, Using Wartime Strength Reports	STP 12-42A12-SM
805C-42A-1208	Process Recommendation for Award	STP 12-75B12-SM
805C-42A-1209	Process Enlisted Distribution Assignments	STP 12-42A12-SM
805C-42A-1234	Determine Eligibility For Promotion	STP 12-75B12-SM
805C-42A-1236	Prepare Recommendation for Promotion	STP 12-75B12-SM
805C-42A-1241	Process Recommendation for Enlisted Transfer/Discharge from the Active Army	STP 12-42A12-SM
805C-42A-1257	Process Wartime Strength Accounting Reports	STP 12-42A12-SM

## SUPPORTING INDIVIDUAL TASKS

Task Number	Task Title	References
805C-42A-4021	Review Flow of Personnel Actions	STP 12-42A35-SM-TG
		STP 12-42B-OFS
805C-42A-4022	Manage Transfers and Discharges	STP 12-42A35-SM-TG
		STP 12-42B-OFS
805C-42A-4025	Review Personnel Evaluation System	STP 12-42A35-SM-TG
		STP 12-42B-OFS
805C-42A-4041	Prepare Personnel Estimates	STP 12-42A35-SM-TG
		STP 12-42B-OFS
805C-42A-4043	Conduct Replacement Operations	STP 12-42B-OFS
805C-42A-4044	Manage Wartime Strength	STP 12-42B-OFS
	Reporting/Accounting System	

# SUPPORTING COLLECTIVE TASKS: NONE

#### ELEMENTS: PERSONNEL GROUP PERSONNEL OPERATIONS DIVISION DATA/INFORMATION SECTION

TASK: Manage Corps Person (FM 12-6)	nel Database (12-6-3710) (AR 600-8-24)	)		(A	R 635-	-200)	
ITERATIC	DN:	1	2	3	4	5	(Circle)
COMMAN	IDER/LEADER ASSESSMI	ENT:		Т	Р	U	(Circle)

**CONDITIONS:** The personnel group (PG) is supporting corps/Theater Support Command (TSC) units engaged in full spectrum operations. Subordinate units are positioned throughout the corps/TSC area. Field visits are being performed. Communications are established and functioning between subordinate units, supported units, and the PG. Requests for data and management information are being received from subordinate and supported units. This task should not be trained in MOPP4.

**TASK STANDARDS:** Personnel data and management information was provided within the time frames established by the requester; and in accordance with the commander's guidance. Corps/TSC commander and staff were provided required personnel information daily or as the tactical situation dictated.

TASK STEPS AND PERFORMANCE MEASURES	GO	NO-GO
<ul> <li>* 1. Chief, Data Information Section, establishes corps wide database. (805C-42A-0027, 805C-42F-1215, 805C-42F-1253, 805C-42F-1267, 805C-42F-1270)</li> <li>a. Develops written control procedures.</li> <li>b. Sets priorities of support.</li> <li>c. Approves correspondence and information reports, when required.</li> <li>d. Prioritizes quality assurance goals for the system.</li> <li>e. Consolidates extracts from the corps/TSC units.</li> </ul>		
<ul> <li>2. Data Information Section personnel control retrograde of database. (301-336-1451, 805C-42F-1253, 805C-42F-1267) <ul> <li>a. Develop a formal continuity of operations plan (COOP).</li> <li>b. Maintain off site or remote storage backup media.</li> <li>c. Test the COOP.</li> <li>d. Transmit database to personnel command (PERSCOM).</li> <li>e. Maintain copy of transmitted data.</li> <li>f. Report system status to other agencies.</li> </ul> </li> </ul>		
<ul> <li>* 3. Chief, Data Information Section develops information management plan. (301- 336-1451, 805C-42F-1215, 805C-42F-1267, 805C-42F-1270)</li> <li>a. Establishes electronic or courier receipt system.</li> <li>b. Provides data/information to PERSCOM.</li> <li>c. Provides data/information to PG command and staff sections daily.</li> <li>d. Provides Corps/TSC G1 daily data/information for use in personnel estimate preparation.</li> <li>e. Maintains information and system security.</li> </ul>		
<ul> <li>4. Data Information Section personnel process requests for support. (805C-42A-0027) <ul> <li>a. Log incoming information and requests.</li> <li>b. Maintain control procedures on limited access documents.</li> <li>c. Recommend priorities on support requirements to Chief, Data Information Section.</li> <li>d. Distribute completed support actions.</li> </ul> </li> </ul>		

TASK STEPS AND PERFORMANCE MEASURES	GO	NO-GO
<ul> <li>Provide technical assistance to major support units (MSUs), when requested.</li> </ul>		
<ol> <li>Data Information Section personnel conduct automation database maintenance. (805C-42A-0027, 805C-42F-1267)</li> </ol>		
a. Provide typing and computer generated support.		
b. Maintain the divisional/nondivisional personnel database.		
c. Reconcile differences between the database and the PERSCOM database.		

TASK PERFORMANCE / EVALUATION SUMMARY BLOCK							
ITERATION	1	2	3	4	5		TOTAL
TOTAL TASK STEPS EVALUATED							
TOTAL TASK STEPS "GO"							
TRAINING STATUS "GO"/"NO- GO"							

### SUPPORTING INDIVIDUAL TASKS

Task Number	Task Title	References
301-336-1451	Perform Information Security Procedures	STP 34-96B14-SM-TG
805C-42A-0027	Manage Personnel Information Support Operations	STP 12-42B-OFS
		STP 12-42II-MQS
805C-42F-1215	Take Corrective Action on the Unresolved Error Feedback	STP 12-42F12-SM
805C-42F-1267	Perform System Configuration	STP 12-42F12-SM
805C-42F-1270	Process Transaction Queues	STP 12-42F12-SM

## SUPPORTING COLLECTIVE TASKS: NONE

#### ELEMENTS: STAFF ACTIONS SEC PERSONNEL GROUP PERSONNEL OPERATIONS DIVISION STRENGTH MANAGEMENT SECTION COMMAND SECTION

TASK:	Manage Corps Personne ( <u>FM 12-6)</u> (AR 600-8-6) (AR 635-5)	el Strength/Separations/Casi (AR 600-8-1) (AR 635-10)	ualties	` (A	3711) AR 600 AR 635	,	
	ITERATION	: 1	2	3	4	5	(Circle)
	COMMAND	ER/LEADER ASSESSMEN	Т:	Т	Ρ	U	(Circle)

**CONDITIONS:** The personnel group (PG) is supporting corps/Theater Support Command (TSC) units engaged in full spectrum operations. Subordinate units are positioned throughout the corps area providing support. Field visits are being performed. Normal communications are established and functioning between subordinate units, supported units, and the PG. Personnel Summary Reports (PSRs) and Personnel Requirements Reports (PRRs) are being received from corps/TSC units; replacements are being assigned and casualties taken. Separation actions are being performed. This task should not be trained in MOPP4.

**TASK STANDARDS:** Reported strength was within five percent (plus/minus) of actual strength. Separations and transfers were completed within one week of approval. Replacements were expeditiously processed.

TASK STEPS AND PERFORMANCE MEASURES	GO	NO-GO
<ul> <li>* 1. Chief, Strength Management Section, supervises personnel strength operations. (158-300-0030A, 805C-42A-3495, 805C-42A-4044) <ul> <li>a. Establishes personnel strength reporting procedures.</li> <li>b. Monitors the strength and accounting reporting system for the PG.</li> <li>c. Verifies the accuracy of subordinate unit's PSR and PRR rollups.</li> <li>d. Directs that subordinate units submit their strength reports to the Corps Personnel Operations Center within the designated timeframe.</li> <li>e. Monitors flow of corps/TSC replacement accountability.</li> <li>f. Briefs PG commander on personnel status of the corps/TSC.</li> </ul> </li> </ul>		
<ul> <li>2. Strength Management Section personnel process personnel data. (805C-42A-3495, 805C-42A-4044) <ul> <li>a. Correlate personnel strength information.</li> <li>b. Update current status of critical combat crews and teams.</li> <li>c. Perform personnel accounting.</li> </ul> </li> </ul>		
<ul> <li>* 3. Chief, Staff Actions Section manages the corps casualty operations. (158-300-0030A, 805C-42A-3474, 805C-42A-3495, 805C-42A-4042) <ul> <li>a. Establishes corps/TSC casualty policy.</li> <li>b. Implements casualty management system policy for the corps/TSC.</li> <li>c. Briefs PG commander on the status of casualty operations within the corps/TSC.</li> </ul> </li> </ul>		
<ul> <li>4. Staff Actions Section personnel monitor and verify corps/TSC casualties. (805C-42A-3495)</li> <li>a. Reconcile casualty data.</li> <li>b. Perform casualty data analysis.</li> </ul>		

TASK STEPS AND PERFORMANCE MEASURES	GO	NO-GO
<ol> <li>Strength Management Section personnel manage corps/TSC replacements. (805C-75H-3441)         <ul> <li>a. Verify replacement data.</li> <li>b. Identify potential and projected personnel gains and losses.</li> <li>c. Finalize fill plans.</li> <li>d. Assign priority or fill plans within 48 hours notification from personnel command.</li> </ul> </li> </ol>		
<ul> <li>* 6. Chief, Staff Actions Section, supervises the management of the corps/TSC discharges and transfers. (805C-42A-0400) <ul> <li>a. Establishes corps/TSC policy and procedures for processing discharges and transfers.</li> <li>b. Monitors statistical data on discharges and transfers to ensure timeliness of processing.</li> </ul> </li> </ul>		
<ul> <li>7. Staff Actions Section personnel process discharges and transfers. (805C-42A-0400) <ul> <li>a. Implement procedures to effect discharges and transfers within the corps/TSC.</li> <li>b. Provide statistical report on approved separations and transfers to the Strength Management Section for accountability purposes.</li> </ul></li></ul>		

TASK PERFORMANCE / EVALUATION SUMMARY BLOCK							
ITERATION	1	2	3	4	5		TOTAL
TOTAL TASK STEPS EVALUATED							
TOTAL TASK STEPS "GO"							
TRAINING STATUS "GO"/"NO- GO"							

# SUPPORTING INDIVIDUAL TASKS

Task Number	Task Title	References
158-300-0030A	Brief to Inform, Persuade, or Direct	STP 21-II-MQS
805C-42A-0400	Manage Separations, Discharges and Eliminations	STP 12-42B-OFS
		STP 12-42II-MQS
805C-42A-3474	Review Casualty Reports	STP 12-42A35-SM-TG
805C-42A-3495	Review Wartime Strength Accounting/Reporting	STP 12-42A35-SM-TG
805C-42A-4042	Manage Casualty System	STP 12-42A35-SM-TG
805C-42A-4044	Manage Wartime Strength Reporting/Accounting System	STP 12-42B-OFS
805C-75H-3441	Review Enlisted Transfer/Discharge From the Active Army	STP 12-75H35-SM-TG

## SUPPORTING COLLECTIVE TASKS: NONE

#### ELEMENTS: PERSONNEL GROUP COMMAND SECTION PERSONNEL OPERATIONS DIVISION STAFF ACTIONS SEC

 TASK:
 Provide Corps Line of Duty, Awards and Promotion Systems Support (12-6-3713)

 (<u>FM 12-6</u>)
 (AR 135-155)
 (AR 140-158)

 (AR 600-8-1)
 (AR 600-8-19)
 (AR 140-158)

ITERATION:	1	2	3	4	5	(Circle)
COMMANDER/LEADER ASSESS	MENT:		Т	Ρ	U	(Circle)

**CONDITIONS:** The personnel group (PG) is supporting corps/Theater Support Command (TSC) units engaged in full spectrum operations. Subordinate units are positioned throughout the corps area providing support. Field visits are being performed. Normal communications are established and functioning between subordinate units, supported units and the personnel group. Situations are occurring that create the need for line of duty (LOD) investigations, submission of all types of awards and decorations, and normal/battlefield promotions. This task should not be trained in MOPP4.

**TASK STANDARDS:** Informal LOD, award and promotion actions were completed and forwarded to the appropriate organization as the tactical situation allowed and in a manner which built and sustained troop morale. Formal LOD determinations were completed within timeframes established by the SOP and command guidance.

TASK STEPS AND PERFORMANCE MEASURES	GO	NO-GO
<ul> <li>* 1. Chief, Staff Actions Section implement corps directives and policies pertaining to LOD investigations. (158-300-0030A, 805C-42A-0019) <ul> <li>a. Monitors data on LOD processing by subordinate units to ensure compliance with directives.</li> <li>b. Briefs PG commander on status of LODs within the command, as required.</li> <li>c. Provides policy guidance and assistance to units upon request.</li> <li>d. Verifies LODs with casualty management personnel and personnel services battalion (PSB) to ensure accuracy.</li> </ul> </li> </ul>		
<ul> <li>* 2. Chief, Staff Actions Section, establishes the corps awards and decoration program incorporating personnel command (PERSCOM) and theater guidance. (158-300-0030A, 805C-42A-0013, 805C-42A-4023)</li> <li>a. Provides written corps/TSC policy detailing procedures for awards submission and delineating approval authorities.</li> <li>b. Briefs corps/TSC commander and staff on status of awards and decorations.</li> <li>c. Assists subordinate units in implementing corps/TSC awards program.</li> </ul>		
<ul> <li>3. Staff Actions Section personnel perform administrative actions in support of corps/TSC awards program. (805C-42A-4023) <ul> <li>a. Coordinate award finalization and other support between units and the PSB.</li> <li>b. Maintain corps/TSC awards status log.</li> <li>c. Maintain suspense control log for those awards being processed.</li> </ul> </li> </ul>		
<ul> <li>* 4. Chief, Staff Actions Section, implements corps/TSC directives and policies pertaining to promotions and reductions. (03-0160.00-2003, 158-300-0030A, 805C-42A-0031, 805C-42A-3418, 805C-42A-4027, 805C-42A-4028)</li> <li>a. Monitors promotion and reduction program for the corps/TSC to ensure compliance with established directives and policies.</li> </ul>		

TASK STEPS AND PERFORMANCE MEASURES	GO	NO-GO
<ul><li>b. Briefs PG commander on the status of promotions and reductions.</li><li>c. Forwards statistical report to Strength Management Section.</li></ul>		
<ol> <li>Staff Actions Section personnel perform promotion and reduction actions. (805C-42A-1219, 805C-42A-1237, 805C-42A-3053, 805C-42A-4028, 805C-75B- 1239)</li> </ol>		
<ul> <li>a. Maintain promotion and reduction processing by subordinate units.</li> <li>b. Provide assistance and liaison to PSBs and supported units.</li> <li>c. Provide statistical data to Chief, Staff Actions Section.</li> </ul>		

TASK PERFORMANCE / EVALUATION SUMMARY BLOCK							
ITERATION	1	2	3	4	5		TOTAL
TOTAL TASK STEPS EVALUATED							
TOTAL TASK STEPS "GO"							
TRAINING STATUS "GO"/"NO- GO"							

# SUPPORTING INDIVIDUAL TASKS

Task Number	Task Title	References
03-0160.00-2003	Manage Promotions to First Lieutenant and Chief Warrant Officer Two	STP 12-42B-OFS
158-300-0030A	Brief to Inform, Persuade, or Direct	STP 21-II-MQS
805C-42A-0013	Manage the Awards and Decorations Program	STP 12-42B-OFS
805C-42A-0019	Conduct a Line of Duty (LOD) Investigation	STP 12-42B-OFS
805C-42A-0031	Manage Officer Promotions	STP 12-42B-OFS
805C-42A-1219	Maintain SGT/SSG Promotion Standing List	STP 12-42A12-SM
805C-42A-1237	Perform Promotion Board Actions	STP 12-42A12-SM
805C-42A-3053	Review Enlisted Advancements and Reductions	STP 12-75H35-SM-TG
805C-42A-3418	Process Semi-Centralized Enlisted Promotions, SGT Through SSG	STP 12-42A35-SM-TG
805C-42A-4023	Manage Awards and Decorations	STP 12-42A35-SM-TG
805C-42A-4027	Manage Officer Promotions	STP 12-42A35-SM-TG
805C-42A-4028	Manage Enlisted Promotions and Reductions	STP 12-42A35-SM-TG STP 12-42B-OFS
805C-75B-1239	Perform Final Promotion Actions	STP 12-75B12-SM

#### SUPPORTING COLLECTIVE TASKS: NONE

ELEMENTS: S2/S3 SECTION PERSONNEL GROUP COMMAND SECTION HHD S1 SECTION

TASK: Maintain Unit Strength (AR 600-8-6)	(AR 600-8-1) (DA PAM 600-8-1)							
(FM 101-5)	(FM 12-6)							
ITERATION	l:	1	2	3	4	5	М	(Circle)
COMMANE	ER/LEADER ASSESSM	ENT:		Т	Р	U		(Circle)

**CONDITIONS:** The unit is deployed in support of units performing military operations. Casualties have occurred and replacements are being provided. During replacement processing and reporting, the unit may encounter terrorist operations and hostile attempts to gain information about friendly forces. Tactical standing operating procedures (TSOP) are available. Some iterations of this task should be performed in MOPP4.

**TASK STANDARDS:** Unit strength, within plus or minus five percent, was known by the commander and reported to higher HQ. Replacements were processed within two hours of their arrival. At MOPP4, personnel and administrative support is reduced to minimum essential actions.

TASK STEPS AND PERFORMANCE MEASURES	GO	NO-GO
<ul> <li>* 1. Leaders collect strength information from sections. (03-0170.01-1005, 805C-42A-3474)</li> <li>a. Log personnel situation report (PERSITREP) and other personnel information.</li> <li>b. Verify strength data.</li> <li>c. Correct erroneous or incomplete data.</li> </ul>		
<ul> <li>2. Administrative personnel process information. (03-0170.01-1005, 805C-42A-1206, 805C-42A-3474, 805C-75H-1266) <ul> <li>a. Consolidate personnel information.</li> <li>b. Determine critical shortages and cross-leveling requirements.</li> <li>c. Prepare strength reports.</li> </ul> </li> </ul>		
<ul> <li>* 3. Leaders process replacements. (03-0170.01-1005, 071-328-5301, 805C-42A-1206, 805C-42A-4014, 805C-42A-4043) <ul> <li>a. Conduct welcome/orientation briefing.</li> <li>b. Inspect for critical clothing and equipment shortages.</li> <li>c. Coordinate for issue of needed items.</li> <li>d. Perform administrative processing.</li> <li>e. Orient replacements on duties and responsibilities.</li> </ul> </li> </ul>		
<ul> <li>* 4. Leaders disseminate strength information. (03-0170.01-1005, 071-328-5301, 805C-42A-3495)</li> <li>a. Brief commander on strength and replacement status.</li> <li>b. Forward personnel summary report (PSR), personnel requirements report (PRR), DA Forms 1155 and 1156 to supporting headquarters.</li> <li>c. Forward strength reports to higher headquarters.</li> <li>d. Inform subordinate sections of projected replacements.</li> </ul>		
<ul> <li>* 5. Commander performs strength management functions.</li> <li>a. Performs cross-leveling.</li> </ul>		

TASK STEPS AND PERFORMANCE MEASURES	GO	NO-GO
<ul> <li>b. Verifies combat-critical personnel requirements.</li> </ul>		
<ul> <li>Approves strength management reports.</li> </ul>		
<ul> <li>d. Spot-checks strength information processing.</li> </ul>		
e. Briefs superiors on unit strength and replacement status.		

TASK PERFORMANCE / EVALUATION SUMMARY BLOCK							
ITERATION	1	2	3	4	5	М	TOTAL
TOTAL TASK STEPS EVALUATED							
TOTAL TASK STEPS "GO"							
TRAINING STATUS "GO"/"NO- GO"							

### SUPPORTING INDIVIDUAL TASKS

Task Number	Task Title	References
03-0170.01-1005	Perform Wartime Strength Accounting at Unit Level	STP 21-II-MQS
071-328-5301	Inspect Personnel/Equipment	STP 21-24-SMCT
805C-42A-1206	Recommend Assignment of Soldier, Using Wartime Strength Reports	STP 12-42A12-SM
805C-42A-3474	Review Casualty Reports	STP 12-42A35-SM-TG
805C-42A-3495	Review Wartime Strength Accounting/Reporting	STP 12-42A35-SM-TG
805C-42A-4014	Supervise Reassignment Processing	STP 12-42A35-SM-TG
805C-42A-4043 805C-75H-1266	Conduct Replacement Operations Process Casualty Reports	STP 12-42B-OFS STP 12-75H12-SM

#### SUPPORTING COLLECTIVE TASKS: NONE

ELEMENTS: S4 SECTION HHD S2/S3 SECTION PERSONNEL GROUP

**TASK:** Conduct Logistics Operations (63-1-9025.12-9025) (FM 4-0) (AR 710-2) (AR 710-3) (DA PAM 710-2-2) (FM 10-27-4) 2 **ITERATION:** 1 5 3 4 (Circle) Т **COMMANDER/LEADER ASSESSMENT:** Ρ U (Circle)

**CONDITIONS:** The personnel group (PG), with subordinate elements, is deployed supporting a corps engaged in full spectrum operations. A field operating site has been established and the PG is fully operational. The operations order (OPORD) and tactical standing operating procedures (TSOP) are available. Logistical support requirements are being generated within the PG. This task should not be trained in MOPP4.

**TASK STANDARDS:** Internal supply, maintenance, field services, and transportation operations were coordinated IAW the TSOP, OPORD, and command guidance. Mission operations were not delayed or not performed due to a lack of support in these areas.

TASK STEPS AND PERFORMANCE MEASURES	GO	NO-GO
<ol> <li>S4 personnel conduct unit maintenance operations. (101-522-5601)         <ul> <li>Consolidate subordinate elements' maintenance reports to analyze overall unit equipment readiness.</li> <li>Provide equipment status reports to commander and other staff sections for mission planning purposes.</li> <li>Monitor maintenance management system automated data output to assist in forecasting requirements and analyzing performance indicators.</li> <li>Reconcile current or anticipated maintenance problems with other staff sections and subordinate elements.</li> <li>Monitor subordinate elements' prescribed load list (PLL) to ensure levels are consistent with requirements established in the TSOP.</li> <li>Coordinate for recovery and evacuation assets with subordinate elements to ensure the timely recovery and evacuation of unit equipment.</li> <li>Monitor controlled substitution program within the unit to ensure compliance with guidance and priorities established by the unit commander.</li> <li>Coordinate priority of maintenance efforts and repair time guidelines with the S2/3, field operations division, adjutant general (AG) operations division and subordinate elements.</li> <li>Provide current materiel readiness briefing to unit commander and XO, as required.</li> </ul> </li> </ol>		
<ul> <li>2. S4 personnel coordinate unit supply activities. (03-5101.00-0281, 03-5101.00-0282, 101-521-4104, 101-522-5506)</li> <li>a. Monitor subordinate elements' supply operations to ensure compliance with TSOP and applicable regulations.</li> <li>b. Process requests for replenishing basic loads to verify requirements and accuracy.</li> <li>c. Maintain data on available usage and required rates of Class III and V.</li> <li>d. Monitor Class V resupply activities of subordinate elements to ensure compliance with established issue controls.</li> </ul>		

TASK STEPS AND PERFORMANCE MEASURES	GO	NO-GO
<ul> <li>Monitor unit Class III resupply activities to ensure compliance with established issue controls.</li> </ul>		
<ol> <li>Coordinate schedules and methods of distribution between subordinate and supporting elements.</li> </ol>		
<ul> <li>g. Coordinate receipt and disposition of captured enemy equipment with S2/3 section.</li> </ul>		
<ul> <li>Maintain property book records of subordinate elements and any separate elements operating in the unit area of responsibility.</li> </ul>		
i. Record adjustments, issues, turn-ins, property losses, and status reports.		
<ul> <li>j. Calculate consumption rates for MOPP gear and decontamination supplies.</li> <li>k. Maintain unit commander's current critical items list.</li> </ul>		
<ul> <li>3. S4 section personnel coordinate unit services. (03-5105.00-0002) <ul> <li>a. Coordinate field feeding support from supporting headquarters.</li> <li>b. Forward unit field feeding plan to all organic and attached elements.</li> <li>c. Inspect subordinate elements' field feeding operations and ration storage areas to ensure compliance with feeding plan and sanitation regulations.</li> <li>d. Coordinate field service requirements for all subordinate elements with higher headquarters G4 or supporting field services element.</li> <li>e. Coordinate water requirements for all subordinate elements with higher headquarters G4 supporting water element.</li> <li>f. Provide food service and field services status briefing to S4 officer and unit commander, as required.</li> </ul> </li> </ul>		
<ol> <li>S4 section personnel coordinate unit transportation requirements. (03-4966.90- 0010)</li> </ol>		
<ul> <li>a. Consolidate transportation requirements for all subordinate elements.</li> <li>b. Coordinate unit administrative transportation requirements with higher headquarters G4 or supporting movement control element.</li> </ul>		
c. Coordinate transportation for enemy prisoners of war (EPW) evacuation with the supporting MP element in coordination with S2/3 section.		
d. Coordinate with HHD commander for load plans for the unit.		
<ul> <li>Provide internal transportation status report to unit commander and XO, as required.</li> </ul>		

TASK PERFORMANCE / EVALUATION SUMMARY BLOCK							
ITERATION	1	2	3	4	5		TOTAL
TOTAL TASK STEPS EVALUATED							
TOTAL TASK STEPS "GO"							
TRAINING STATUS "GO"/"NO- GO"							

### SUPPORTING INDIVIDUAL TASKS

Task Number	Task Title	References
03-4966.90-0010	Supervise Preventive Maintenance Checks and Services	STP 21-II-MQS
03-5101.00-0281	Direct the Preparation and Maintenance of Unit Supply Records	STP 10-92Y24-SM-TG
03-5101.00-0282	Direct the Storage of Unit Supplies, Weapons, Equipment, and Ammunition	STP 10-92Y24-SM-TG

# SUPPORTING INDIVIDUAL TASKS

Task Number	Task Title	References
03-5105.00-0002	Direct Field Feeding Operations	STP 21-II-MQS
101-521-4104	Prepare Material Condition Status Report	STP 10-92Y24-SM-TG
101-522-5506	Review the Flow of Requests for Supplies and the Subsequent Return of Supplies to the Using Unit	STP 10-92A35-SM-TG
101-522-5601	Evaluate Logistical Procedures and Provide Technical Assistance as Needed	STP 10-92A35-SM-TG

# SUPPORTING COLLECTIVE TASKS: NONE

#### ELEMENTS: PERSONNEL GROUP COMMAND SECTION HHD S4 SECTION

 TASK:
 Provide Unit Supply Support
 (10-2-R320.12-R320)

 (DA PAM 710-2-1)
 (AR 710-2)

 (FM 10-27)
 (FM 10-27-1)

,	· · · ·			,		,	
ITERATION:		1	2	3	4	5	(Circle)
COMMANDER/LEA	DER ASSESS	MENT:		Т	Ρ	U	(Circle)

(DA PAM 710-2-2)

(FM 10-27-2)

**CONDITIONS:** Unit receives requests for supplies from subordinate elements. Equipment and supplies are arriving through supply channels. Additional supplies are required. Unissued small arms and ammunition are stored in the supply area. The tactical standing operating procedure (TSOP) and higher HQ operations order (OPORD) are available. The supply area is established. Supply support is a continuous task whose performance is simultaneous with other internal support and operational tasks. Performance of this task is required under all environmental conditions. Simplified collective protection equipment (SCPE) is on hand and/or field expedient and natural shelters are available. This task should not be trained in MOPP4.

**TASK STANDARDS:** Supply, equipment, weapon, and ammunition requirements established by the TSOP and/or OPORD were issued or are on hand for use when needed.

TASK STEPS AND PERFORMANCE MEASURES	GO	NO-GO
<ul> <li>* 1. Commander directs supply operations. (03-5101.00-0281, 03-5101.00-0284) <ul> <li>a. Establishes site security.</li> <li>b. Inspects supply records and status to ensure compliance with supply regulations, directives, and the TSOP.</li> <li>c. Directs inventories of supplies and equipment to calculate assets on hand.</li> <li>d. Inspects unit equipment, weapons, and ammunition storage areas for compliance with supply regulations, directives, and the TSOP.</li> <li>e. Directs issue of supplies and equipment IAW higher commander's guidance and/or TSOP.</li> <li>f. Forwards supply, weapon, and small arms ammunition requirements to the next higher commander.</li> </ul> </li> </ul>		
<ul> <li>* 2. Unit NCOIC or designated supply sergeant supervises supply activities. (101-521-2151, 101-521-2152, 101-521-2161, 101-521-2202, 101-521-2252, 101-521-3101, 101-521-3102, 101-521-3105, 101-521-3107, 101-521-3251, 101-521-3252, 101-521-4104) <ul> <li>a. Determines due-in quantity of total assets.</li> <li>b. Conducts inventories to calculate assets on hand.</li> <li>c. Develops supply storage plan.</li> <li>d. Supervises weapons/ammunition control.</li> <li>e. Provides input to materiel condition status reports (MCSR).</li> </ul> </li> </ul>		
<ul> <li>3. Supply personnel request additional supplies. (101-521-1155)</li> <li>a. Coordinate requirements with sections/teams.</li> <li>b. Calculate resupply requirements.</li> <li>c. Forward resupply requests to the supporting supply activity.</li> </ul>		
<ul> <li>4. Supply personnel receive supplies. (101-521-1154, 101-521-1156, 101-521-1163)</li> <li>a. Inspect incoming supplies for quantity and condition.</li> </ul>		

TASK STEPS AND PERFORMANCE MEASURES	GO	NO-GO
<ul><li>b. Store supplies IAW storage plans.</li><li>c. Notify requesting element of availability of supplies for issue.</li></ul>		
<ul> <li>5. Supply personnel issue supplies. (101-521-1155) <ul> <li>a. Process supply requests IAW appropriate regulations, directives, and TSOP.</li> <li>b. Issue supplies as prescribed by the unit commander's guidance.</li> <li>c. Maintain prescribed copies of hand receipts IAW appropriate regulations and directives.</li> </ul> </li> </ul>		
<ul> <li>6. Supply personnel maintain small arms and ammunition. (101-521-1201, 101-521-1202, 101-521-1203, 101-521-1204, 101-521-2161, 101-521-3105, 101-521-3107) <ul> <li>a. Control stored weapons and ammunition IAW appropriate regulations and command policies.</li> <li>b. Request ammunition resupply from the supporting activity.</li> <li>c. Supervise unit-level maintenance on small arms.</li> <li>d. Forward weapons beyond organizational repair capabilities to support maintenance element.</li> </ul> </li> </ul>		
<ul> <li>7. Supply personnel process effects of absentee soldiers. (101-521-3101, 101-521-3102)</li> <li>a. Conduct inventory of absentee's clothing, equipment, and personal effects.</li> <li>b. Dispose of absentee's clothing, equipment, and personal effects IAW appropriate regulations and command policies.</li> </ul>		

TASK PERFORMANCE / EVALUATION SUMMARY BLOCK							
ITERATION	1	2	3	4	5		TOTAL
TOTAL TASK STEPS EVALUATED							
TOTAL TASK STEPS "GO"							
TRAINING STATUS "GO"/"NO- GO"							

# SUPPORTING INDIVIDUAL TASKS

Task Number	Task Title	References
03-5101.00-0281	Direct the Preparation and Maintenance of Unit Supply Records	STP 10-92Y24-SM-TG
03-5101.00-0284	Inspect Unit Supply Records	STP 21-II-MQS
101-521-1154	Receive Supplies and Equipment	STP 10-92Y1-SM
101-521-1155	Issue Supplies and Equipment to Hand- Receipt Holders	STP 10-92Y1-SM
101-521-1156	Store Selected Supplies and Equipment in Unit Storage Areas	STP 10-92Y1-SM
101-521-1163	Prepare and Maintain a Document Register	STP 10-92Y1-SM
101-521-1201	Control Weapons and Ammunition in the Arms Room	STP 10-92Y1-SM
101-521-1202	Maintain Key Control Register for Weapons Storage Areas	STP 10-92Y1-SM
101-521-1203	Issue and Receive Unit Weapons	STP 10-92Y1-SM

# SUPPORTING INDIVIDUAL TASKS

Task Number	Task Title	References
101-521-1204	Perform Organizational Maintenance on Small Arms	STP 10-92Y1-SM
101-521-2151	Prepare a Property Book	STP 10-92Y24-SM-TG
101-521-2152	Post Transactions to the Manual Property Book	STP 10-92Y24-SM-TG
101-521-2161	Request and Turn In Ammunition	STP 10-92Y24-SM-TG
101-521-2202	Plan for the Storage of Supplies (Classes I, III, and V)	STP 10-92Y24-SM-TG
101-521-2252	Prepare Equipment Transfer, Loss, or Gain Report	STP 10-92Y24-SM-TG
101-521-3101	Account for Absentee's Clothing, Equipment, and Personal Effects	STP 10-92Y24-SM-TG
101-521-3102	Dispose of Absentee's Clothing, Equipment, and Personal Effects	STP 10-92Y24-SM-TG
101-521-3105	Direct the Control and Security of Weapons and Ammunition in Unit Storage Area	STP 10-92Y24-SM-TG
101-521-3107	Inspect Organizational Maintenance of Weapons	STP 10-92Y24-SM-TG
101-521-3251	Maintain Manual/Automated Hand Receipt	STP 10-92Y24-SM-TG
101-521-3252	Control/Supervise Property Administration in Unit Supported by Manual/Automated Systems	STP 10-92Y24-SM-TG
101-521-4104	Prepare Material Condition Status Report	STP 10-92Y24-SM-TG

# SUPPORTING COLLECTIVE TASKS: NONE

ELEMENTS: PERSONNEL GROUP COMMAND SECTION HHD S1 SECTION S2/S3 SECTION S4 SECTION

 TASK:
 Perform Operator-Level Maintenance Operations
 (43-2-R002.12-R002)

 (<u>FM 4-30.3</u>)
 (AR 220-1)
 (AR 700-138)

 (DA PAM 738-750)
 (AR 220-1)
 (AR 700-138)

ITERATION:	1	2	3	4	5	(Circle)
COMMANDER/LEADER ASSESSM	IENT:		Т	Р	U	(Circle)

**CONDITIONS:** Unit personnel are receiving requests from sections for maintenance support. Equipment may be inoperative and require unit-level maintenance. The unit is not authorized a maintenance section or mechanics. It is dependent upon another unit for equipment maintenance. Maintenance is a continuous task that is simultaneously performed with other internal support tasks. Appropriate technical manuals (TM) are available. The commander has developed a maintenance plan. This task should not be trained in MOPP4.

**TASK STANDARDS:** Unit vehicles and equipment were maintained IAW appropriate TMs, tactical standing operating procedure (TSOP), and the commander's guidance.

TASK STEPS AND PERFORMANCE MEASURES	GO	NO-GO
<ul> <li>* 1. Commander or designated representative directs maintenance program. (01-4965.90-0001, 03-4976.90-0501) <ul> <li>a. Appoints a unit motor officer/NCO.</li> <li>b. Schedules unit maintenance.</li> <li>c. Monitors implementation of unit maintenance program for compliance with the TSOP and commander's guidance.</li> <li>d. Spot checks unit vehicles for operability and cleanliness.</li> <li>e. Identifies unit operational readiness levels by reviewing vehicle and equipment status reports.</li> <li>f. Oversees motor stables.</li> <li>g. Approves use of controlled exchange when required repair parts are not available.</li> <li>h. Approves repairs using battle damage assessment repair (BDAR) procedures when established repair procedures cannot be used.</li> <li>i. Coordinates maintenance assistance with the supporting maintenance facility.</li> <li>j. Checks materiel condition status report (MCSR) for accuracy and completeness.</li> <li>k. Identifies current or anticipated maintenance problems to minimize their impact on unit readiness.</li> </ul> </li> </ul>		NO-GU
supporting maintenance unit, and higher HQ. m. Forwards MCSR(s) to higher HQ.		
<ul> <li>* 2. Section leaders supervise operator maintenance. (03-4966.90-0010, 03- 5101.00-0283)         <ul> <li>a. Ensure that vehicles and equipment are made available for maintenance and service.</li> </ul> </li> </ul>		

TASK STEPS AND PERFORMANCE MEASURES	GO	NO-GO
<ul> <li>b. Monitor performance of preventive maintenance checks and services (PMCS) to ensure compliance with appropriate TMs and the commander's guidance.</li> <li>c. Inspect vehicles, weapons, and equipment to ensure correct PMCS procedures by operators.</li> <li>d. Enforce before, during, and after operations checks by operators.</li> <li>e. Monitor repair parts supply for element's equipment to ensure repair parts are on order.</li> <li>f. Request approval for BDAR from commander.</li> <li>g. Update maintenance status of vehicles, weapons, and equipment.</li> <li>h. Provide input for MCSR to the unit commander.</li> </ul>		
<ul> <li>3. Soldiers perform operator maintenance. (03-4966.90-0010) <ul> <li>a. Perform PMCS IAW the appropriate TM.</li> <li>b. Notify section leader of maintenance problems beyond operator level.</li> <li>c. Request approval for BDAR through section/team leader.</li> <li>d. Perform BDAR IAW appropriate BDAR manual upon approval.</li> <li>e. Assist maintenance team with repairs and services.</li> </ul> </li> </ul>		
<ul> <li>4. Assigned operators perform preventive maintenance. (03-4966.90-0010) <ul> <li>a. Use operator's manual to perform PMCS.</li> <li>b. Correct minor deficiencies as outlined in operator's manual.</li> <li>c. Enter vehicle and equipment status on equipment inspection and maintenance worksheet (EIMW) daily.</li> <li>d. Inform supervisor or motor officer/ NCO of deficiencies above operator capability and enter deficiency on EIMW.</li> <li>e. Help motor officer/NCO in preparation of vehicles for evacuation to support maintenance.</li> <li>f. Perform BDAR IAW appropriate manual.</li> </ul> </li> </ul>		
<ul> <li>* 5. Unit leaders conduct transactions with the supporting organizational maintenance element. (01-4965.90-0001, 03-4966.90-0010) <ul> <li>a. Identify category of maintenance.</li> <li>b. Request on-site repair.</li> <li>c. Correct all operator-level maintenance deficiencies.</li> <li>d. Prepare required documents for submission to the supporting direct support (DS) maintenance unit.</li> <li>e. Evacuate equipment not repairable by supporting organizational maintenance elements to the supporting DS maintenance for repair.</li> <li>f. Verify completion of repairs.</li> <li>g. Pick up equipment upon completion of repairs and services.</li> </ul> </li> </ul>		

TASK PERFORMANCE / EVALUATION SUMMARY BLOCK							
ITERATION	1	2	3	4	5		TOTAL
TOTAL TASK STEPS EVALUATED							
TOTAL TASK STEPS "GO"							
TRAINING STATUS "GO"/"NO-GO"							

# SUPPORTING INDIVIDUAL TASKS

Task Number	Task Title	References
01-4965.90-0001	Supervise Unit Maintenance Operations	STP 21-II-MQS
03-4966.90-0010	Supervise Preventive Maintenance Checks and Services	STP 21-II-MQS
03-4976.90-0501	Prepare a Material Condition Status Report	STP 21-II-MQS
03-5101.00-0283	Supervise the Maintenance of Unit Prescribed Load List	STP 21-II-MQS

# SUPPORTING COLLECTIVE TASKS: NONE

ELEMENTS:	PERSONNEL GROUP
	COMMAND SECTION
	HHD
	S1 SECTION
	S2/S3 SECTION

**TASK:** Operate a Single-Channel Voice Radio Net (11-2-C302.12-C302)

-	( <u>FM 24-18</u> ) (FM 20-3) (FM 24-35) (FM 3-11-5)	(AR 25-1) (FM 24-1) (FM 24-35-1)			(F	NR 380- M 24-3 M 3-11	33)			
	ITERATI	ON:	1	2	3	4	5	М	(Circle)	
	COMMA	NDER/LEADER ASSESS	MENT:		т	Р	U		(Circle)	

**CONDITIONS:** Support operations are commencing. The unit area of operations is established. The signal operation instructions/signal supplemental instructions (SOI/SSI), tactical standing operating procedures (TSOP), and operations order (OPORD) are available. Coordination of support operations is conducted by radio, telephone, or messenger. Threat is conducting electronic warfare (EW) and is capable of locating stations with direction finding equipment. Some iterations of this task should be performed in MOPP4.

**TASK STANDARDS:** Unit maintained uninterrupted 24-hour communications through one or more external means. At MOPP4, performance degradation factors increase time required to operate and maintain the unit communications system.

TASK STEPS AND PERFORMANCE MEASURES	GO	NO-GO
<ol> <li>Designated personnel operate the unit net control station (NCS). (01-5700.01-0001, 01-5700.02-0001, 113-573-8006)         <ul> <li>a. Open net IAW current SOI/SSI.</li> <li>b. Challenge all stations in net as required by the SOI/SSI.</li> <li>c. Control entry and departure of all stations.</li> <li>d. Correct all errors in net operating procedures.</li> <li>e. Enforce station and net restrictions.</li> <li>f. Monitor the net to detect errors in operating procedures.</li> <li>g. Correct errors in operating procedures.</li> <li>h. Enforce station listening silence as prescribed by operations order (OPORD) or commander's directive.</li> <li>i. Lift radio listening silence as prescribed by OPORD or commander's directive.</li> <li>i. Complete transition to evtend range of radio station within 15 minutes if</li> </ul> </li> </ol>		
<ul> <li>j. Complete transition to extend range of radio station within 15 minutes, if required.</li> <li>k. Remote radio station at least one kilometer, if required.</li> <li>l. Direct change of alternate frequency when SOI/SSI compromise of primary frequency is suspected.</li> <li>m. Close net IAW the SOI/SSI.</li> </ul>		
<ul> <li>2. Designated personnel transmit and receive messages over the radio net. (01-5700.01-0001, 01-5700.01-0002, 01-5700.01-0003, 113-571-1016, 113-572-4008, 113-572-5005, 113-572-6005) <ul> <li>a. Process messages by precedence, date/time group and IAW the TSOP.</li> <li>b. Process incoming messages without errors.</li> <li>c. Forward incoming messages to appropriate section.</li> <li>d. Check outgoing messages for completeness and readability.</li> <li>e. Employ approved radiotelephone procedures.</li> </ul> </li> </ul>		

TASK STEPS AND PERFORMANCE MEASURES	GO	NO-GO
<ul> <li>f. Transmit messages IAW precedence, correct format, and prescribed text.</li> <li>g. Employ approved codes and brevity lists when transmitting the names of persons, places, and sensitive information.</li> <li>h. Encode all grid coordinates using the current SOI/SSI.</li> <li>i. Decode all grid coordinates using the current SOI/SSI.</li> <li>j. Transmit messages for no longer than 20 seconds.</li> <li>k. Employ lowest operational power setting consistent with operations requirements.</li> <li>l. Maintain station log.</li> <li>m. Troubleshoot radio set as necessary and within operator's capability.</li> <li>n. Correct faults (within operator's capability).</li> </ul>		
<ul> <li>o. Report uncorrectable faults to the supporting HQ for resolution.</li> <li>3. Designated personnel maintain land communications. (01-5711.02-0001) <ul> <li>a. Maintain wire communications between the unit command post (CP) and all sections.</li> <li>b. Maintain a hot loop between the CP and sections, if switchboard is not available.</li> <li>c. Establish messenger runners when land communications are inoperative.</li> </ul> </li> </ul>		
<ol> <li>Designated personnel implement frequency modulation (FM) remedial electronic counter-countermeasures (ECCM). (113-573-6001, 113-573-7017)         <ul> <li>a. Identify if source of interference is internal or external by disconnecting the radio antenna.</li> <li>b. Continue to operate in an attempt to communicate through the jamming.</li> <li>c. Switch to high power on receiver transmitter (RT).</li> <li>d. Advise distant station to switch to high power.</li> <li>e. Relocate radio set (mobile units) to take advantage of terrain features to reduce the effects of jamming.</li> <li>f. Relocate the antenna to take advantage of terrain features to reduce the effects of jamming.</li> <li>g. Submit initial meaconing, intrusion, jamming, interference (MIJIFEEDER) report and voice template report to supporting HQ communications branch.</li> <li>h. Reroute message traffic using alternate means of communications, such as relay (through another station), amplitude modulation (AM), or wire.</li> <li>i. Request (using alternate means) that the net change to a backup frequency.</li> </ul> </li> </ol>		
<ol> <li>5. Designated personnel implement AM remedial ECCM. (01-5700.00-0001, 01- 5700.02-0001, 113-573-6001, 113-573-7017)         <ul> <li>a. Identify source of interference (internal or external) by disconnecting the radio antenna.</li> <li>b. Continue to operate in an attempt to communicate through the jamming.</li> <li>c. Check for intentional or unintentional interference.</li> <li>d. Check equipment grounding.</li> <li>e. Use radio frequency (RF) gain/frequency vernier in an attempt to work through the jamming.</li> <li>f. Relocate radio set (mobile units) and/or antenna to take advantage of terrain features to reduce the effects of jamming.</li> <li>g. Submit initial MIJI 1 feeder voice template report to higher HQ communications branch.</li> <li>h. Reroute message traffic using alternate means of communications, such as relay (through another station, FM, or wire).</li> <li>i. Request (using alternate means) that the net change to a backup frequency.</li> </ul> </li> </ol>		

TASK STEPS AND PERFORMANCE MEASURES	GO	NO-GO
<ul> <li>6. Designated personnel maintain generator power.</li> <li>a. Operate generators IAW appropriate technical manuals.</li> <li>b. Construct sound barrier and screening system to muffle noise and minimize heat signature.</li> <li>c. Construct a fuel storage and fire control point for all generators with fire extinguishers as prescribed by the TSOP and commander's guidance.</li> </ul>		
<ul> <li>7. Designated personnel employ signal security (SIGSEC) measures. (01-5700.00-0001, 113-573-8006) <ul> <li>a. Employ communications security (COMSEC) measures to deny friendly telecommunications information to the enemy.</li> <li>b. Employ electronic security (ELSEC) measures to protect electromagnetic transmissions, other than communications devices, from threat detection.</li> <li>c. Evaluate TEMPEST controls to identify emanation vulnerabilities and implement countermeasures.</li> </ul></li></ul>		

TASK PERFORMANCE / EVALUATION SUMMARY BLOCK							
ITERATION	1	2	3	4	5	М	TOTAL
TOTAL TASK STEPS EVALUATED							
TOTAL TASK STEPS "GO"							
TRAINING STATUS "GO"/"NO- GO"							

# SUPPORTING INDIVIDUAL TASKS

Task Number	Task Title	References
01-5700.00-0001	Enforce Company Level Communications Security (COMSEC)	STP 21-II-MQS
01-5700.01-0001	Communicate on a Tactical Radio	STP 21-I-MQS
01-5700.01-0002	Determine Call Signs, Frequencies, and Item Numbers	STP 21-I-MQS
01-5700.01-0003	Employ a Numeral Cipher Authentication System	STP 21-I-MQS
01-5700.02-0001	Enforce Platoon and Company Communications Security Measures	STP 21-II-MQS
01-5711.02-0001	Install Hot Loop w/Telephone TA-312/PT	STP 21-II-MQS
113-571-1016	Send a Radio Message	STP 21-1-SMCT
113-572-4008	Transmit a Voice United States Message Text Format (USMTF) Message	STP 21-24-SMCT
113-572-5005	Receive a Voice United States Message Text Format (USMTF) Message	STP 21-24-SMCT
113-572-6005	Write a United States Message Text Format (USMTF) Message	STP 21-24-SMCT
113-573-6001	Recognize Electronic Countermeasures and Implement Electronic Counter- Countermeasures	STP 21-24-SMCT
113-573-7017	Prepare/Submit MIJIFEEDER Voice Template Message Report	STP 21-24-SMCT
113-573-8006	Use an Automated Signal Operation Instruction (SOI)	STP 21-24-SMCT

#### SUPPORTING COLLECTIVE TASKS: NONE

#### **OPFOR TASKS AND STANDARDS**

**TASK:** Conduct Electronic Warfare (12-OPFOR-1012)

**CONDITION:** OPFOR and other hostile elements, to include terrorists, monitor enemy communications means to identify communications being used and their locations; to collect operational information; and when directed, disrupt or destroy enemy communications capabilities.

**STANDARD:** 1. Identify enemy conventional communications capabilities including radio, wire, and automation systems/internet sites and linkages. 2. Determine the location of primary equipment. 3. Monitor transmissions. 4. Collect and record information. 5. Jam, hack or employ other means to disrupt or destroy enemy communications on order and to the level of intensity directed. 6. Assess the effectiveness of disruption and destruction activities.

ELEMENTS: PERSONNEL GROUP COMMAND SECTION HHD S1 SECTION

 TASK:
 Report Casualties
 (12-6-3403)

 (AR 600-8-1)
 (FM 12-6)

ITERATION:	1	2	3	4	5	М	(Circle)
COMMANDER/LEADER ASSESSM	IENT:		Т	Р	U		(Circle)

**CONDITIONS:** Soldiers have been either wounded, killed, captured, or are missing. Casualty reports are being received from subordinate units. Some iterations of this task should be performed in MOPP4.

**TASK STANDARDS:** Accurate casualty information was processed and given daily to the supporting higher headquarters. At MOPP4, performance degradation factors increase the time required for processing casualty information.

TASK STEPS AND PERFORMANCE MEASURES	GO	NO-GO
<ol> <li>The administrative section receives casualty information. (805C-42A-1255, 805C-75H-1266)         <ul> <li>a. Logs casualty information on DA Form 1594 (Daily Staff Journal).</li> <li>b. Completes missing information.</li> <li>c. Verifies data.</li> </ul> </li> </ol>		
<ul> <li>2. The administrative section processes casualty data. (805C-75H-1266, 805C-PAD-2060) <ul> <li>a. Posts personnel roster.</li> <li>b. Prepares casualty feeder report.</li> <li>c. Prints casualty feeder report.</li> <li>d. Backs-up feeder report file.</li> <li>e. Restores feeder files.</li> <li>f. Merges feeder reports for task force units.</li> <li>g. Prepares transmittal letters.</li> <li>h. Prepares letters of condolence and sympathy.</li> </ul> </li> </ul>		
<ul> <li>* 3. The personnel staff NCO (PSNCO) forwards casualty data. (805C-75H-1266) <ul> <li>a. Reviews casualty feeder reports for accuracy and completeness with DA Form 1594 entries.</li> <li>b. Reconciles casualty log with strength accounting data.</li> <li>c. Corrects any deficiencies.</li> <li>d. Forwards casualty feeder reports to supporting personnel services battalion (PSB) or personnel detachment (PD).</li> </ul> </li> </ul>		
<ul> <li>4. The administrative section issues casualty information. (01-1601.11-0001, 805C-75H-1266, 805C-PAD-2060)</li> <li>a. Provides data to unit command group and staff.</li> <li>b. Coordinates religious rites with supporting religious activity, as required.</li> </ul>		

TASK PERFORMANCE / EVALUATION SUMMARY BLOCK							
ITERATION	1	2	3	4	5	М	TOTAL
TOTAL TASK STEPS EVALUATED							
TOTAL TASK STEPS "GO"							
TRAINING STATUS "GO"/"NO- GO"							

# SUPPORTING INDIVIDUAL TASKS

<b>Task Number</b>	<b>Task Title</b>	<b>References</b>
01-1601.11-0001	Accommodate Religious Practices	STP 21-II-MQS
805C-42A-1255	Prepare Casualty Reports	STP 12-42A12-SM
805C-75H-1266	Process Casualty Reports	STP 12-75H12-SM
805C-PAD-2060	Report Casualties	STP 21-24-SMCT

# SUPPORTING COLLECTIVE TASKS: NONE

ELEMENTS:	PERSONNEL GROUP
	COMMAND SECTION
	HHD
	S1 SECTION

**TASK:** Treat Casualties (08-2-0003.12-0003)

 nout ououunioo	(00 2 0000:12 0000)							
( <u>FM 4-25.11</u> )	(AR 600-8-1)			(F	M 3-0)			
(FM 3-07)	(FM 3-11.21)			(F	M 3-11	-4)		
(FM 3-11-5)	(FM 4-02)			(F	M 4-02	2.283)		
(FM 4-02.6)	(FM 4-02.7)			(F	M 8-10	)-26)		
(FM 8-10-6)	(FM 8-284)			(F	M 8-28	35)		
(FM 8-42)	(FM 8-55)			(F	M 8-9)			
ITER	ATION:	1	2	3	4	5	Μ	(Circle)

COMMANDER/LEADER ASSESSMENT:	Т	Р	U	(Circle)
	-	-	-	()

**CONDITIONS:** The unit has sustained casualties. The unit has no organic medical treatment personnel. Threat force contact has been broken. Soldiers have been wounded and may have chemical contamination or non-battle injuries. Some unit members have been assigned the additional duty of combat lifesavers. Unit personnel are performing first aid (self-aid/buddy aid) treatment and combat lifesavers are providing enhanced first aid treatment until medical treatment personnel arrive. This task is performed simultaneously with other reorganization tasks. Higher HQ tactical standing operating procedure (TSOP) and operations order (OPORD) are available. Field-expedient and natural shelters are available. While treating casualties, the unit may encounter terrorist operations and hostile attempts to gain information about friendly forces.

NOTE: This task should not be trained in MOPP4 except when treating NBC casualties. Some iterations of this task should be performed in MOPP4.

**TASK STANDARDS:** Unit personnel provided first aid treatment for casualties in accordance with (IAW) FM 4-25-11, FM 8-285, and combat lifesaver certification standards. At MOPP4, performance degradation factors increase casualty treatment times and limit the type of treatment provided..

TASK STEPS AND PERFORMANCE MEASURES	GO	NO-GO
<ul> <li>* 1. Commander and leaders supervise first aid treatment of casualties. (081-831-1000, 081-831-1047, 081-831-1055, 113-571-1022, 113-600-2001, 113-637-2001, 805C-PAD-2060) <ul> <li>a. Establish site security.</li> <li>b. Implement treatment plan.</li> <li>c. Monitor treatment for compliance with FM 4-25.11 and to ensure all casualties are treated.</li> <li>d. Direct employment of combat lifesavers to treat casualties.</li> <li>e. Report casualties, as required.</li> <li>f. Coordinate replenishment of Class VIII supplies with appropriate agency IAW the TSOP.</li> <li>g. Direct distribution of Class VIII supplies and equipment IAW the TSOP.</li> <li>h. Enforce quality control procedures for Class VIII items.</li> </ul> </li> </ul>		
<ul> <li>2. Soldiers survey casualties. (081-831-1000) <ul> <li>a. Check casualty for responsiveness.</li> <li>b. Check for breathing.</li> <li>c. Check for pulse.</li> <li>d. Check for bleeding.</li> <li>e. Check for shock.</li> <li>f. Check for fractures.</li> <li>g. Check for burns.</li> </ul> </li> </ul>		

TASK STEPS AND PERFORMANCE MEASURES	GO	NO-GO
h. Check for possible head injury.		
<ul> <li>3. Soldiers administer lifesaving first aid treatment. (081-831-1003, 081-831-1042) <ul> <li>a. Clear all objects from throat of casualty.</li> <li>b. Open the airway using the head-tilt/chin-lift method.</li> </ul> </li> <li>NOTE: Do not use head-tilt/chin-lift method if casualty has a neck or severe head injury.</li> </ul>		
<ul> <li>c. If casualty has a neck or severe head injury, open the airway using the jaw-thrust method.</li> <li>d. Perform mouth-to-mouth resuscitation.</li> </ul>		
<ul> <li>4. Soldiers control bleeding. (081-831-1025, 081-831-1026, 081-831-1032, 081-831-1033) <ul> <li>a. Apply manual direct pressure to wound.</li> <li>b. Elevate extremities.</li> <li>c. Apply pressure dressing and bandages.</li> <li>d. Apply tourniquet as last resort.</li> </ul> </li> </ul>		
<ul> <li>5. Soldiers dress wounds. (081-831-1025, 081-831-1026, 081-831-1032, 081-831-1033) <ul> <li>a. Apply occlusive dressing to an open chest wound, if possible.</li> <li>b. Apply dressing to an open abdominal wound.</li> <li>c. Apply dressing to an open head wound.</li> </ul> </li> </ul>		
<ul> <li>6. Soldiers splint suspected fractures. (081-831-1034)</li> <li>a. Employ available materials to splint injury.</li> <li>b. Splint fracture in position found.</li> <li>c. Restrict movement of extremities.</li> <li>d. Check circulation for impairment.</li> </ul>		
<ul> <li>7. Soldiers provide first-aid treatment to casualties with burns. (081-831-1007) <ul> <li>a. Extinguish thermal burn agent(s).</li> <li>b. Remove chemical burn agent(s).</li> <li>c. Eliminate electrical burn source.</li> <li>d. Uncover burn unless stuck to clothing or a chemical environment exists.</li> <li>e. Apply field dressing.</li> </ul></li></ul>		
<ul> <li>8. Soldiers provide first-aid treatment for environmental injuries. (081-831-1008, 081-831-1045)</li> <li>a. Administer first aid for heat injury.</li> <li>b. Administer first aid for cold weather injury.</li> </ul>		
<ul> <li>9. Soldiers provide first-aid treatment for chemical casualties. (031-503-1019, 081-831-1044, 081-831-1053, 081-831-9000) <ul> <li>a. Take immediate protective steps to protect self and warn others.</li> <li>b. Segregate casualties.</li> <li>c. Protect casualty from further contamination.</li> <li>d. Administer nerve agent antidote for chemical casualties.</li> <li>e. Decontaminate casualty, if necessary.</li> </ul> </li> </ul>		
<ul> <li>10. Soldiers prevent shock. (081-831-1005)</li> <li>a. Position casualty in the correct anti-shock position.</li> <li>b. Loosen clothing and equipment.</li> <li>c. Prevent casualty from chilling or overheating.</li> <li>d. Calm casualty by reassuring him.</li> </ul>		

TASK STEPS AND PERFORMANCE MEASURES	GO	NO-GO
<ul> <li>11. Combat lifesavers perform advanced first-aid treatment. (081-831-1000, 081-831-1003, 081-831-1005, 081-831-1007, 081-831-1008, 081-831-1044, 081-831-1045, 081-831-1055) <ul> <li>a. Evaluate casualty for condition and type treatment needed.</li> <li>b. Measure casualty's vital signs.</li> <li>c. Insert oropharyngeal airway in an unconscious casualty.</li> <li>d. Apply splint to a fractured limb.</li> <li>e. Administer first aid to chemical agent casualties.</li> <li>f. Initiate an intravenous infusion for hypovolemic shock.</li> <li>g. Identify environmental injuries.</li> <li>h. Treat environmental injuries.</li> <li>i. Manage battle fatigue casualties.</li> </ul> </li> </ul>		

TASK PERFORMANCE / EVALUATION SUMMARY BLOCK								
ITERATION	1	2	3	4	5	м	TOTAL	
TOTAL TASK STEPS EVALUATED								
TOTAL TASK STEPS "GO"								
TRAINING STATUS "GO"/"NO- GO"								

# SUPPORTING INDIVIDUAL TASKS

Task Number	Task Title	References
031-503-1019	React to Chemical or Biological Hazard/Attack	STP 21-1-SMCT
081-831-1000	Evaluate a Casualty	STP 21-1-SMCT
081-831-1003	Perform First Aid to Clear an Object Stuck in the Throat of a Conscious Casualty	STP 21-1-SMCT
081-831-1005	Perform First Aid to Prevent or Control Shock	STP 21-1-SMCT
081-831-1007	Perform First Aid for Burns	STP 21-1-SMCT
081-831-1008	Perform First Aid for Heat Injuries	STP 21-1-SMCT
081-831-1025	Perform First Aid for an Open Abdominal Wound	STP 21-1-SMCT
081-831-1026	Perform First Aid for an Open Chest Wound	STP 21-1-SMCT
081-831-1032	Perform First Aid for Bleeding of an Extremity	STP 21-1-SMCT
081-831-1033	Perform First Aid for an Open Head Wound	STP 21-1-SMCT
081-831-1034	Perform First Aid for a Suspected Fracture	STP 21-1-SMCT
081-831-1042	Perform Mouth-To-Mouth Resuscitation	STP 21-1-SMCT
081-831-1044	Perform First Aid for Nerve Agent Injury	STP 8-91W15-SM-TG
081-831-1045	Perform First Aid for Cold Injuries	STP 8-91W15-SM-TG
081-831-1047	Supervise the Implementation of Preventive Medicine Policies	STP 21-1-SMCT
081-831-1053	Practice Individual Preventive Medicine Countermeasures	STP 21-1-SMCT
081-831-1055	Ensure Unit Combat Lifesaver Requirements Are Met	STP 21-1-SMCT
081-831-9000	Implement Preventive Medicine Measures (PMM)	STP 21-1-SMCT
113-571-1022	Perform Voice Communications	STP 21-1-SMCT
113-600-2001	Communicate Via a Tactical Telephone	STP 21-1-SMCT

# SUPPORTING INDIVIDUAL TASKS

Task Number	Task Title	References
113-637-2001	Communicate Via a Tactical Radio in a Secure Net	STP 21-1-SMCT
805C-PAD-2060	Report Casualties	STP 21-24-SMCT

# SUPPORTING COLLECTIVE TASKS: NONE

#### ELEMENTS: PERSONNEL GROUP COMMAND SECTION HHD

TASK:	<b>Transport Casualties</b>	(08-2-C316.12-C316)							
	( <u>FM 8-10-6</u> )	(AR 385-10)			(A	R 600-	-8-1)		
	(FM 12-6)	(FM 3-0)			(F	M 3-07	7)		
	(FM 3-100-4)	(FM 3-11.21)			(F	M 3-11	-4)		
	(FM 3-11-5)	(FM 4-02)			(F	M 4-02	2.6)		
	(FM 4-02.7)	(FM 4-25.11)			(F	M 8-10	)-26)		
	(FM 8-285)	(FM 8-42)			(F	M 8-55	5)		
	(FM 8-9)				-				
	ITERATIO	ON:	1	2	3	4	5	М	(Circle)

COMMANDER/LEADER ASSESSMENT:	Т	Р	U	(Circle)

**CONDITIONS:** Unit personnel are wounded and some may be chemically contaminated. The unit has no organic medical treatment personnel. Threat force contact has been broken. Unit defenses have been reorganized. Casualties are transported from defensive positions to designated casualty collection points. All methods of transport are employed. Some wounded enemy prisoners of war (EPW) casualties may require transport. This task is performed simultaneously with other reorganization tasks. The tactical standing operating procedures (TSOP) and higher HQ operations order (OPORD) are available. Simplified collective protection equipment (SCPE) is on hand and/or field-expedient and natural shelters are available. While transporting casualties, the unit may encounter terrorist operations and hostile attempts to gain information about friendly forces. MOPP4 would only be worn when transporting chemically contaminated casualties. Some iterations of this task should be performed in MOPP4.

**TASK STANDARDS:** Casualties were transported as soon as the tactical situation permitted IAW TSOP, OPORD, and FM 8-10-6. At MOPP4, performance degradation factors increase time required to transport casualties.

TASK STEPS AND PERFORMANCE MEASURES	GO	NO-GO
<ul> <li>* 1. Commander and leaders supervise transport of casualties. (113-571-1022, 113-600-2001, 113-637-2001, 805C-PAD-2060) <ul> <li>a. Monitor casualty transport operations for compliance with FM 8-10-6 and TSOP.</li> <li>b. Identify casualty collection points.</li> <li>c. Identify transport requirements.</li> <li>d. Designate organizational personnel to participate in preparation for transport.</li> <li>e. Supervise preparation of casualties for transport.</li> <li>f. Coordinate transport of casualties for the pickup site with higher HQ.</li> <li>g. Coordinate security requirements for the pickup site with sub-elements and higher HQ.</li> <li>h. Disseminate transport information to unit personnel.</li> <li>i. Forward casualty feeder reports and witness statements to higher HQ.</li> <li>j. Enforce safety procedures.</li> </ul> </li> </ul>		
<ul> <li>k. Enforce environmental protection procedures.</li> <li>2. Designated personnel prepare casualties for transport. (113-571-1022, 113-600-2001, 113-637-2001, 805C-PAD-2060) <ul> <li>a. Provide first aid treatment to casualties.</li> <li>b. Report casualties, as required.</li> <li>c. Collect classified documents such as signal operation instructions (SOI), maps, overlays, and key lists.</li> </ul> </li> </ul>		

TASK STEPS AND PERFORMANCE MEASURES	GO	NO-GO
<ul> <li>d. Secure custody of organizational equipment.</li> <li>e. Forward casualty feeder reports to HQ section.</li> </ul>		
<ol> <li>Designated personnel transport casualties to collection points using manual carries. (081-831-1046, 081-831-1054)         <ul> <li>a. Select type of movement appropriate to situation and injury.</li> <li>b. Transport casualty without causing further injury.</li> </ul> </li> </ol>		
<ul> <li>4. Designated personnel transport casualties to casualty collection points using litter carries. (081-831-1046, 081-831-1054) <ul> <li>a. Identify litter team(s).</li> <li>b. Construct improvised litter from available material, as required.</li> <li>c. Secure casualty on litter.</li> <li>d. Transport casualty without causing further injury.</li> </ul> </li> </ul>		
<ol> <li>Designated personnel transport casualties to a medical treatment facility (MTF) using available vehicles. (081-831-1046, 081-831-1054)         <ul> <li>a. Load maximum number of casualties with the most seriously injured last.</li> <li>b. Secure casualties in vehicle.</li> <li>c. Transport casualties without causing further injury.</li> </ul> </li> </ol>		
<ul> <li>* 6. Commander and leaders request aeromedical evacuation. (081-831-0101, 113-571-1022, 113-600-2001, 113-637-2001) <ul> <li>a. Transmit request.</li> <li>b. Select landing site which provides sufficient space for helicopter hover, landing, and takeoff.</li> <li>c. Direct the removal of all dangerous objects likely to be blown about prior to aircraft arrival.</li> <li>d. Establish security of landing site.</li> <li>e. Ensure landing zone is appropriately marked (light sets, smoke, etc.), if required.</li> </ul> </li> </ul>		
<ul> <li>7. Soldiers assist in loading ambulance. (081-831-1046, 081-831-1054) <ul> <li>a. Employ proper carrying and loading techniques.</li> <li>b. Load casualties in the sequence directed by crew.</li> <li>c. Load casualties without causing unnecessary discomfort or further injury.</li> <li>d. Employ safety procedures.</li> <li>e. Employ environmental protection procedures.</li> </ul> </li> </ul>		
<ul> <li>8. Designated personnel transport chemically contaminated casualties. (031-503-1015, 031-503-1023, 031-503-1035, 031-503-3008, 081-831-1046, 081-831-1054) <ul> <li>a. Assume MOPP4.</li> <li>b. Mark contaminated casualties.</li> <li>c. Notify supporting medical element that contaminated casualties are enroute to their location.</li> <li>d. Transport casualties directly to a designated decontamination and treatment station.</li> <li>e. Protect casualties from further contamination during transport.</li> </ul> </li> </ul>		
<ul> <li>9. Designated personnel transport EPW casualties. (081-831-1046, 081-831-1054, 191-377-5250)</li> <li>a. Maintain security of EPW casualties.</li> <li>b. Search EPW casualties for weapons, documents, and ordnance prior to evacuation.</li> <li>c. Transport EPW casualties IAW Geneva Convention agreements.</li> </ul>		

TASK PERFORMANCE / EVALUATION SUMMARY BLOCK							
ITERATION	1	2	3	4	5	М	TOTAL
TOTAL TASK STEPS EVALUATED							
TOTAL TASK STEPS "GO"							
TRAINING STATUS "GO"/"NO- GO"							

#### SUPPORTING INDIVIDUAL TASKS

Task Number	Task Title	References
031-503-1015	Protect Yourself and Others from NBC Injury/Contamination with the Appropriate Mission-Oriented Protective Posture (MOPP)	STP 21-1-SMCT
031-503-1023	Protect Yourself from Nuclear, Biological, and Chemical (NBC) Injury/Contamination When Changing Mission-Oriented Protective Posture (MOPP) Gear	STP 21-1-SMCT
031-503-1035	Protect Yourself from Chemical/Biological Contamination Using Your Assigned Protective Mask	MOS E 54B 1
031-503-3008	Implement Mission-Oriented Protective Posture (MOPP)	STP 21-24-SMCT
081-831-0101	Request Medical Evacuation	STP 21-24-SMCT
081-831-1046	Transport a Casualty	STP 21-1-SMCT
081-831-1054	Transport Casualties	STP 21-1-SMCT
113-571-1022	Perform Voice Communications	STP 21-1-SMCT
113-600-2001	Communicate Via a Tactical Telephone	STP 21-1-SMCT
113-637-2001	Communicate Via a Tactical Radio in a Secure Net	STP 21-1-SMCT
191-377-5250	Handle Enemy Personnel and Equipment	STP 21-24-SMCT
805C-PAD-2060	Report Casualties	STP 21-24-SMCT

# SUPPORTING COLLECTIVE TASKS: NONE

#### ELEMENTS: PERSONNEL GROUP COMMAND SECTION HHD

 TASK:
 Perform Unit Graves Registration (GRREG) Operations (10-2-C318.12-C318)

 (JP 4-06) (FM 10-64) (FM 3-11-5)
 (FM 3-11-4)

ITERATION:	1	2	3	4	5	М	(Circle)
COMMANDER/LEADER ASSES	SMENT:		Т	Ρ	U		(Circle)

**CONDITIONS:** The unit has sustained fatalities. The tactical situation permits the performance of grave registration (GRREG) operations. Some remains may be contaminated. Tactical standing operating procedure (TSOP) is available. There are no GRREG personnel available. Non-Mortuary Affairs personnel perform the task. The theater commander has authorized emergency burials. Some iterations of this task should be performed in MOPP4.

**TASK STANDARDS:** The unit either recovered the killed in action (KIA) and evacuated them to a designated mortuary affairs collection point, or performed an emergency burial. Personal possessions were not lost. Locations of emergency graves were recorded and reported to higher headquarters. At MOPP4, performance degradation factors increase time required to conduct GRREG operations.

TASK STEPS AND PERFORMANCE MEASURES	GO	NO-GO
<ul> <li>* 1. Commander designates search and recovery team(s). (03-5104.00-0026)</li> <li>a. Selects team leaders.</li> <li>b. Issues guidance.</li> </ul>		
<ul> <li>* 2. Search and recovery team leader(s) prepares for the search. (03-5104.00-0007) <ul> <li>a. Establishes site security.</li> <li>b. Performs a map or aerial reconnaissance of the search area.</li> <li>c. Identifies additional support requirements.</li> <li>d. Requests additional support requirements from higher HQ.</li> <li>e. Identifies search pattern to be used.</li> <li>f. Coordinates NBC and explosive ordnance disposal (EOD) assistance with supporting activities.</li> <li>g. Coordinates security of area.</li> </ul> </li> </ul>		
<ul> <li>* 3. Search and recovery team leader(s) supervises the search, recovery, and evacuation operations. (03-5104.00-0007, 101-515-1900) <ul> <li>a. Briefs search and recovery team(s) on operational procedures.</li> <li>b. Issues personal effects bags, human remains pouches, if available, and NBC agent tags.</li> <li>c. Assigns area of search.</li> <li>d. Monitors search and recovery team(s) operations for compliance with TSOP and commander's guidance.</li> <li>e. Coordinates evacuation operations with appropriate activity.</li> <li>f. Forwards situation report (SITREP) as required by TSOP.</li> </ul> </li> </ul>		
<ul> <li>4. Search and recovery team(s) conducts the search. (101-515-1900) <ul> <li>a. Checks immediate area for mines or booby traps.</li> <li>b. Searches assigned areas for remains and personal effects.</li> <li>c. Marks terrain locations of remains.</li> <li>d. Collects all disassociated personal effects.</li> <li>e. Records the eight-digit grid coordinate of the recovery site.</li> </ul> </li> </ul>		

TASK STEPS AND PERFORMANCE MEASURES	GO	NO-GO
<ul> <li>5. Search and recovery team(s) recovers remains. (101-515-1900) <ul> <li>a. Establishes tentative identification.</li> <li>b. Identifies and marks contaminated remains IAW directives or TSOP.</li> </ul> </li> <li>NOTE: Remains found in a contaminated area are to be handled IAW procedures set forth in FM 10-64 and buried according to mass burial procedures.</li> <li>c. Attaches personal effects to remains.</li> <li>d. Shrouds remains with available materials.</li> <li>e. Prepares a site sketch of the recovery site.</li> <li>f. Prepares a map overlay of the recovery site.</li> </ul>		
<ul> <li>6. Search and recovery team(s) transports remains. (101-515-1900)</li> <li>a. Verifies personal effects are attached to remains.</li> <li>b. Loads remains in ground transportation feet first, in aircraft head first.</li> <li>c. Transports remains in a covered vehicle or aircraft to a designated Mortuary Affairs collection point.</li> </ul>		
<ul> <li>* 7. Search and recovery team leader supervises emergency burials. (03-5104.00-0007, 101-515-1900) <ul> <li>a. Identifies specific burial site.</li> <li>b. Supervises marking of gravesite.</li> <li>c. Supervises the burying of all recovered remains and their personal effects.</li> <li>d. Reports burial data to higher HQ.</li> </ul> </li> </ul>		
<ul> <li>8. Search and recovery team(s) performs emergency burials. (101-515-1900) <ul> <li>a. Prepares the gravesite.</li> <li>b. Places remains in the grave.</li> <li>c. Marks all gravesites.</li> <li>d. Buries U.S., Allied, and enemy forces remains and personal effects in separate gravesites.</li> </ul> </li> </ul>		

TASK PERFORMANCE / EVALUATION SUMMARY BLOCK							
ITERATION	1	2	3	4	5	м	TOTAL
TOTAL TASK STEPS EVALUATED							
TOTAL TASK STEPS "GO"							
TRAINING STATUS "GO"/"NO- GO"							

# SUPPORTING INDIVIDUAL TASKS

# Task NumberTask TitleReferences03-5104.00-0007Supervise Graves Registration SupportSTP 21-II-MQS03-5104.00-0026Plan Graves Registration SupportSTP 21-II-MQS101-515-1900Perform Mortuary Affairs OperationsSTP 21-II-SMCT

#### SUPPORTING COLLECTIVE TASKS: NONE

ELEMENTS: PERSONNEL GROUP COMMAND SECTION HHD S1 SECTION S2/S3 SECTION S4 SECTION

#### **TASK:** Process Enemy Prisoners of War (19-3-3106.12-3106) (<u>FM 19-40</u>)

ITERATION:	1	2	3	4	5	(Circle)
COMMANDER/LEADER ASSESS	MENT:		Т	Р	U	(Circle)

**CONDITIONS:** Enemy soldiers are surrendering or being captured. Unit personnel are supporting forces conducting tactical operations. Military police (MP) have established an enemy prisoner of war (EPW) collection point in the support area. The applicable operations orders (OPORD) are available. While processing enemy prisoners, the unit may encounter terrorist operations and hostile attempts to gain information about friendly forces. This task should not be trained in MOPP4.

**TASK STANDARDS:** EPWs were searched and separated, and evacuated to the designated holding area within the time prescribed in the tactical standing operating procedure (TSOP) and/or area commander's directives.

TASK STEPS AND PERFORMANCE MEASURES	GO	NO-GO
<ul> <li>* 1. Commander and leaders supervise EPW processing in the unit area. (03-3751.01-0101, 191-379-4450)</li> <li>a. Disseminate designated EPW collection point locations to all sections.</li> <li>b. Coordinate disposition of EPW with the supporting HQ before transporting to the rear.</li> <li>c. Monitor processing procedures to ensure compliance with the TSOP and current intelligence summary (INTSUM).</li> </ul>		
<ol> <li>Soldiers search EPWs. (03-3711.13-0001, 191-377-5250, 301-371-1200)         <ul> <li>a. Remove all weapons and documents.</li> <li>b. Return personal items of no military intelligence value, i.e., mess kit (minus knife), protective mask, photos, etc.</li> <li>c. Provide EPW a receipt for personal items impounded, i.e., money, watches, rings.</li> <li>d. Tag each EPW and each item removed with date/time group, location of capture, capturing unit, and circumstances of capture.</li> </ul> </li> </ol>		
<ul> <li>3. Soldiers segregate EPWs. (191-377-5250) <ul> <li>a. Segregate EPWs by rank, sex, deserters, civilians, nationality, and ideology, when possible.</li> <li>b. Treat EPW casualties.</li> </ul> </li> <li>NOTE: See task 08-2-0003.12-0003 for detailed treatment procedures. <ul> <li>c. Transport EPW casualties.</li> </ul> </li> <li>NOTE: See task 08-2-C316.12-C316 for detailed procedures for transport.</li> </ul>		
<ul> <li>4. Soldiers silence EPWs. (191-377-5250)</li> <li>a. Prevent EPW leaders from giving orders.</li> <li>b. Prevent communications between captured personnel.</li> <li>c. Conduct no conversations in front of enemy prisoners except to issue orders and maintain discipline.</li> </ul>		

TASK STEPS AND PERFORMANCE MEASURES	GO	NO-GO
<ul> <li>5. Soldiers transport EPWs to the rear</li> <li>a. Remove EPWs from dangers of the immediate battle area</li> <li>b. Prevent abuse of EPWs by fellow soldiers or local populace.</li> <li>c. Transport EPWs to the nearest collection point by vehicle.</li> <li>NOTE: If transportation unavailable or time and distance factors permit, march EPWs to the nearest collection point.</li> </ul>		

TASK PERFORMANCE / EVALUATION SUMMARY BLOCK							
ITERATION	1	2	3	4	5		TOTAL
TOTAL TASK STEPS EVALUATED							
TOTAL TASK STEPS "GO"							
TRAINING STATUS "GO"/"NO- GO"							

#### SUPPORTING INDIVIDUAL TASKS

Task Number	Task Title	References
03-3711.13-0001	Process Captured Material	STP 21-II-MQS
03-3751.01-0101	Supervise Processing of Captives at Unit Level	STP 21-II-MQS
191-377-5250	Handle Enemy Personnel and Equipment	STP 21-24-SMCT
191-379-4450	Supervise Handling of Enemy Personnel and Equipment at Squad Level	STP 21-24-SMCT
301-371-1200	Process Captured Material	STP 21-24-SMCT

# SUPPORTING COLLECTIVE TASKS: NONE

# **OPFOR TASKS AND STANDARDS**

TASK: Disrupt Enemy Prisoner of War Processing (12-OPFOR-1015)

**CONDITION:** A male OPFOR officer and a male noncommissioned officer, along with a female civilian, have been taken prisoner as members of a group. The OPFOR personnel are in uniform and possess weapons (hidden), money, military maps, personal items, protective masks, and some rations. The civilian is dressed as a local national and is carrying two hidden explosive detonators, civilian identification, money, personal items, and a passport with a slightly different name.

**STANDARD:** Captured personnel actively and passively resist their captors up to a point of physical restraint. All decisions by the captors are verbally challenged in a loud voice claiming Geneva Convention protection. Weapons, maps, and money are hidden to a maximum possible extent. Escape attempts are made if the opportunity is provided.

ELEMENTS: PERSONNEL GROUP COMMAND SECTION HHD S1 SECTION S2/S3 SECTION S4 SECTION

 
 TASK:
 Process Captured Documents and Equipment (19-2-C701.12-C701) (FM 19-40)
 (FM 34-54)

ITERATION:	1	2	3	4	5	(Circle)
COMMANDER/LEADER ASSESSM	IENT:		Т	Р	U	(Circle)

**CONDITIONS:** Threat equipment and documents are captured. The unit is supporting forces engaged in tactical operations. The higher headquarters and unit tactical standing operating procedures (TSOP) and operations order are available. This task should not be trained in MOPP4.

**TASK STANDARDS:** Unit personnel processed all captured documents and equipment IAW disposition instructions in the TSOP.

TASK STEPS AND PERFORMANCE MEASURES	GO	NO-GO
<ul> <li>* 1. Commander and leaders supervise captured document and equipment processing. (03-3711.13-0001, 301-371-1200) <ul> <li>a. Disseminate instructions to all teams/sections for processing captured documents and equipment.</li> <li>b. Coordinate disposition of captured documents and equipment with higher headquarters/area commander.</li> <li>c. Coordinate with higher headquarters/area commander for transportation of documents and equipment to the rear.</li> <li>d. Monitor processing procedures to ensure compliance with unit, higher headquarters, and area commanders' guidance and the tactical standing operating procedures.</li> </ul> </li> </ul>		
<ul> <li>* 2. Leaders report capture of documents and/or equipment to higher headquarters commander. (071-331-0802, 301-371-1200) <ul> <li>a. Report type of document or equipment.</li> <li>b. Report date and time of capture.</li> <li>c. Report place of capture (grid coordinates), circumstances of capture, and prisoner's name.</li> <li>d. Request disposition of captured documents and equipment from higher headquarters commander.</li> <li>e. Tag all captured documents and equipment before evacuation.</li> </ul> </li> </ul>		
<ul> <li>3. Designated personnel execute approved disposition of captured equipment. (071-331-0802) <ul> <li>a. Evacuate captured equipment IAW disposition instructions.</li> <li>b. Destroy the captured equipment IAW disposition instructions.</li> </ul> </li> <li>NOTE: If tactical situation does not permit equipment destruction or evacuation, or other special instructions exist, abandon captured equipment IAW disposition instructions.</li> <li>c. Evacuate documents through the higher headquarters/area commander to intelligence personnel.</li> </ul>		

TASK PERFORMANCE / EVALUATION SUMMARY BLOCK							
ITERATION	1	2	3	4	5		TOTAL
TOTAL TASK STEPS EVALUATED							
TOTAL TASK STEPS "GO"							
TRAINING STATUS "GO"/"NO- GO"							

#### SUPPORTING INDIVIDUAL TASKS

Task Number	Task Title	References
03-3711.13-0001	Process Captured Material	STP 21-II-MQS
071-331-0802	Process Enemy Personnel and Equipment	STP 21-1-SMCT
301-371-1200	Process Captured Material	STP 21-24-SMCT

# SUPPORTING COLLECTIVE TASKS: NONE

ELEMENTS: PERSONNEL GROUP COMMAND SECTION HHD S1 SECTION S2/S3 SECTION S4 SECTION

( <u>AR 2</u> (AR 6 (FM 3	2 <u>15-1</u> ) 608-99)	Morale and Con	nbat Capability (AR 27-1) (FM 21-20) (FM 3-07)	(12-7-3	338)	(F	R 600- M 22-5 M 4-02	51)	
	ITE	RATION:		1	2	3	4	5	(Circle)
	co	MMANDER/LEA	ADER ASSESS	MENT:		Т	Р	U	(Circle)

**CONDITIONS:** The unit is supporting forces engaged in full spectrum operations. Support operations have continued at a high level of intensity over a prolonged period of time, causing high stress among all personnel. The commander has directed steps be taken to enhance soldier morale and effectiveness. This task should not be trained in MOPP4.

**TASK STANDARDS:** Unit personnel followed and applied techniques and took other actions that countered performance degradation and enhanced soldier effectiveness.

TASK STEPS AND PERFORMANCE MEASURES	GO	NO-GO
<ul> <li>* 1. Commander and leaders execute actions to keep soldiers informed. (01-9001.17-0003) <ul> <li>a. Issue warning orders, operations orders (OPORDs), and fragmentary orders (FRAGOs) to the lowest possible level.</li> <li>b. Provide soldiers an accurate assessment of the friendly and enemy situations.</li> <li>c. Tell the soldiers of the leaders' intentions.</li> <li>d. Speak positively concerning the unit's mission, purpose, and abilities.</li> <li>e. Encourage a positive attitude throughout the unit.</li> <li>f. Quell and prevent rumors.</li> <li>g. Disseminate command information.</li> </ul> </li> </ul>		
<ul> <li>* 2. Commander/leaders implement the unit sleep plan.</li> <li>a. Develop the unit sleep plan.</li> <li>b. Provide a safe and secure area away from vehicles and other high-noise activities.</li> <li>c. Provide opportunity for the maximum number of soldiers to sleep/rest where possible.</li> <li>d. Specify and provide time for leaders to sleep/rest.</li> <li>e. Adjust the plan as dictated by the tactical situation.</li> <li>f. Enforce the sleep plan in accordance with the TSOP.</li> </ul>		
<ul> <li>* 3. Leaders implement task rotation or restructuring procedures.</li> <li>a. Alternate cross-trained unit personnel on critical tasks, as required.</li> <li>b. Rotate unit personnel between demanding and non-demanding tasks.</li> <li>c. Assign two soldiers to function independently on tasks requiring a high degree of accuracy.</li> <li>d. Adjust task rotation policies and procedures to the tactical situation.</li> </ul>		

TASK STEPS AND PERFORMANCE MEASURES	GO	NO-GO
<ul> <li>* 4. Leaders implement stress coping and management techniques. (805C-PAD-4597, S3-9001.18-0002) <ul> <li>a. Integrate new unit members into the unit immediately.</li> <li>b. Assist soldiers in resolving homefront problems.</li> <li>c. Provide instruction on relaxation techniques to all personnel prior to deployment.</li> <li>d. Implement a buddy system to observe signs of stress or battle fatigue among soldiers and leaders.</li> <li>e. Ensure that soldiers use relaxation techniques when needed.</li> <li>f. Re-integrate returned-to-duty stressed or battle fatigued soldiers into the unit.</li> <li>g. Conduct after-action debriefings.</li> </ul> </li> </ul>		
<ul> <li>* 5. Commander and leaders implement stress control techniques. (S3-9001.18-0002) <ul> <li>a. Implement a plan to deal with mild, seriously stressed, or battle fatigue cases.</li> <li>b. Assign soldiers who show signs of stress or battle fatigue to the performance of simpler tasks.</li> <li>c. Ensure that soldiers are supportive in speech and behavior of soldiers suffering from stress or battle fatigue.</li> <li>d. Move stressed or battle fatigued soldiers (who do not show improvement after resting) to unit trains, supporting units or medical facilities.</li> <li>e. Refer for medical evaluation or care, those soldiers who have serious signs of stress or battle fatigue or are not recuperating.</li> </ul> </li> <li>* 6. Commander/leaders provide morale, welfare and recreation (MWR) support. (113-571-1022, 113-600-2001, 113-637-2001) <ul> <li>a. Implement sports programs as situation allows.</li> <li>b. Coordinate reliations support</li> </ul> </li> </ul>		
<ul> <li>b. Coordinate religious support.</li> <li>c. Coordinate personal electronic mail and telephonic communications support.</li> <li>d. Coordinate for hot rations.</li> <li>e. Coordinate postal support.</li> <li>f. Coordinate combat payments.</li> <li>g. Coordinate clothing exchange and bath support.</li> <li>h. Coordinate issue and sale of soldier comfort, morale, and welfare items.</li> <li>i. Coordinate legal support.</li> <li>j. Advise higher headquarters on unit MWR status.</li> </ul> * 7. Leaders maintain soldiers' fitness. (03-8310.00-9000, 158-300-0030A)		
<ul> <li>a. Monitor soldiers' fitness. (03-8310.00-9000, 158-300-0030A)</li> <li>a. Monitor soldiers' fitness.</li> <li>b. Conduct physical training (as the time and combat situation allow).</li> <li>c. Implement personal hygiene and field sanitation procedures.</li> <li>d. Correct problem areas.</li> <li>e. Brief the commander on soldiers fitness status.</li> <li>* 8. Commander administers UCMJ. (01-9080.10-3001)</li> <li>a. Evaluates evidence and determines appropriate disposition of reported violations of the UCMJ.</li> <li>b. Administers nonjudicial punishment.</li> <li>c. Forwards charges for trial by courts-martial.</li> </ul>		
<ul> <li>* 9. Commander disposes of disciplinary infractions and misconduct by other than judicial or nonjudicial proceedings. (03-9001.15-0002, S3-0150.00-1002)</li> </ul>		

TASK STEPS AND PERFORMANCE MEASURES	GO	NO-GO
a. Counsels soldiers for indebtedness.		
<ul> <li>b. Counsels soldiers for nonsupport of dependents.</li> </ul>		
c. Initiates letters of reprimand/ admonition.		
d. Initiates administrative separations.		

TASK PERFORMANCE / EVALUATION SUMMARY BLOCK							
ITERATION	1	2	3	4	5		TOTAL
TOTAL TASK STEPS EVALUATED							
TOTAL TASK STEPS "GO"							
TRAINING STATUS "GO"/"NO- GO"							

# SUPPORTING INDIVIDUAL TASKS

Task Number	Task Title	References
01-9001.17-0003	Develop a Cohesive Unit or Organization	STP 21-II-MQS
01-9080.10-3001	Administer Military Justice at Company Level	STP 21-II-MQS
03-8310.00-9000	Supervise Unit Preventive Medicine and Field Sanitation Procedures	STP 21-II-MQS
03-9001.15-0002	Conduct Subordinate Counseling	STP 21-II-MQS
113-571-1022	Perform Voice Communications	STP 21-1-SMCT
113-600-2001	Communicate Via a Tactical Telephone	STP 21-1-SMCT
113-637-2001	Communicate Via a Tactical Radio in a Secure Net	STP 21-1-SMCT
158-300-0030A	Brief to Inform, Persuade, or Direct	STP 21-II-MQS
805C-PAD-4597	Integrate Newly Assigned Soldiers	STP 21-24-SMCT
S3-0150.00-1002	Process Administrative Discharges	STP 21-II-MQS
S3-9001.18-0002	Minimize Combat Stress	STP 21-II-MQS

# SUPPORTING COLLECTIVE TASKS: NONE

ELEMENTS: PERSONNEL GROUP COMMAND SECTION HHD S1 SECTION S2/S3 SECTION S4 SECTION

# **TASK:** Perform Risk Management Procedures (12-7-4033)<br/>(FM 100-14)(AR 385-10)

( <u>FM 100-14</u> )	(AR 385-10)	,		(AR 385-16) 2 3 4 5 M				
ITERATION:		1	2	3	4	5	М	(Circle)
COMMANDER/L	EADER ASSESSM	ENT:		т	Р	U		(Circle)

**CONDITIONS:** Unit personnel are performing required duties in a field and/or garrison environment. Safety hazards for personnel and equipment exist. Hazards increase as operations intensify. Appropriate tactical standing operating procedure (TSOP), operations order (OPORD) and/or standing operating procedure are available. Risk management activities are continuous and are performed simultaneously with all operational tasks. Some iterations of this task should be performed in MOPP4.

**TASK STANDARDS:** All potential safety hazards were identified and either reduced or eliminated. At MOPP4, performance degradation factors increase the time it takes to conduct risk management procedures.

TASK STEPS AND PERFORMANCE MEASURES	GO	NO-GO
<ul> <li>* 1. Commander and leaders identify risk and/or safety hazards. (03-9003.02-0001, 03-9003.03-0001, 850-001-4001)</li> <li>a. Identify specified and implied missions and tasks in the operations plan (OPLAN), OPORD, and fragmentary order (FRAGO).</li> <li>b. Identify all risks associated with specified and implied missions and tasks.</li> <li>c. Integrate safety into every phase of planning process.</li> <li>d. Identify the benefits of safety measures to the unit's mission versus the potential cost of risk or hazard.</li> <li>e. Conduct continuous assessment of all operational phases for safety and risk reduction.</li> </ul>		
<ul> <li>* 2. Commander and leaders evaluate risk or safety hazards identified during operations. (03-9003.02-0001, 03-9003.03-0001, 850-001-2001, 850-001-3001) <ul> <li>a. Identify previously executed unsafe acts and their corrective actions.</li> <li>b. Identify unwarranted risks.</li> <li>c. Compare identified risk to acceptable risk level stated in the commander's intent and based on the mission objective.</li> <li>d. Calculate projected loss of equipment and personnel from accidents by reviewing historical records.</li> <li>e. Describe operations in terms of risk level (extremely high, high, medium, low).</li> <li>f. Prepare control measures that minimize accidental losses.</li> </ul> </li> </ul>		
<ul> <li>* 3. Commander and leaders eliminate or reduce risk and safety hazards. (03-9003.02-0001, 03-9003.03-0001, 850-001-3001, 850-001-4001) <ul> <li>a. Select course of action that maximizes operational effectiveness and minimizes exposure to risk.</li> <li>b. Develop procedures that reduce risks.</li> <li>c. Provide guidance that enhances safety in all phases of operation.</li> <li>d. Prescribe safety or protective equipment that enhances safety and reduces risks.</li> </ul> </li> </ul>		

TASK STEPS AND PERFORMANCE MEASURES	GO	NO-GO
<ul> <li>Brief assigned personnel on implementation of risk management and safety.</li> </ul>		
<ul> <li>4. Soldiers employ safety enhancement procedures.</li> <li>a. Practice safety procedures during all mission rehearsals and operations.</li> <li>b. Correct unsafe acts on the spot.</li> <li>c. Report risks or safety violations beyond unit's corrective level to unit safety officer.</li> </ul>		

TASK PERFORMANCE / EVALUATION SUMMARY BLOCK							
ITERATION	1	2	3	4	5	М	TOTAL
TOTAL TASK STEPS EVALUATED							
TOTAL TASK STEPS "GO"							
TRAINING STATUS "GO"/"NO- GO"							

# SUPPORTING INDIVIDUAL TASKS

Task Number	Task Title	References
03-9003.02-0001	Manage Accident Risk in Unit Operations	STP 21-II-MQS
03-9003.03-0001	Supervise the Management of Accident Risk in Unit Operations	STP 21-II-MQS
850-001-2001	Assess Potential for Accidents	STP 21-24-SMCT
850-001-3001	Control Mission Safety Hazard	STP 21-24-SMCT
850-001-4001	Integrate Risk Management Into Platoon	STP 21-24-SMCT

# SUPPORTING COLLECTIVE TASKS: NONE

#### ELEMENTS: S4 SECTION PERSONNEL OPERATIONS DIVISION FIELD OPERATIONS DIVISION PERSONNEL GROUP COMMAND SECTION HHD S1 SECTION S2/S3 SECTION

TASK: Plan Unit Operations	(12-7-4050)						
( <u>FM 101-5</u> )	(FM 101-5-1)			(F	M 12-6	)	
ITERATIO	DN:	1	2	3	4	5	(Circle)
COMMA	NDER/LEADER ASSESSM	ENT:		Т	Ρ	U	(Circle)

**CONDITIONS:** The unit is operating independently or as part of a higher HQ supporting forces engaged in full spectrum operations. The unit has communications with higher, supported, supporting, and subordinate units. Staff sections and leaders have comprehensive situational understanding. Staff elements have up-to-date planning data, maps, intelligence reports, tools, and other planning materials and information. An operations order (OPORD), warning order (WARNO) or fragmentary order (FRAGO) has been received. Command and staff elements have been alerted to prepare to commence planning. This task should not be trained in MOPP4.

**TASK STANDARDS:** The unit employs the military decision-making process (MDMP) to develop OPORDs and operational plans (OPLANs) that are in accordance with the SOP; support the higher commander's intent; meet times specified by higher HQ; and provide subordinate units two-thirds of the available time to complete their planning process.

TASK STEPS AND PERFORMANCE MEASURES	GO	NO-GO
<ul> <li>* 1. Commander and staff conduct initial mission assessment. (01-9002.03-0010, 01-9002.04-0010) <ul> <li>a. Determine time available from mission receipt to mission execution.</li> <li>b. Allocate time to planning phases.</li> <li>c. Identify existing staff estimates and materials that relate to the mission.</li> <li>d. Estimate time required to reposition key elements.</li> </ul> </li> </ul>		
<ul> <li>* 2. Commander issues initial guidance. (01-9002.03-0010, 01-9002.04-0010) <ul> <li>a. Establishes initial allocation of time.</li> <li>b. Authorizes movement of key elements.</li> <li>c. Provides instructions to liaison personnel.</li> <li>d. Identifies key decision points.</li> <li>e. Assigns key tasks to staff elements.</li> <li>f. Issues warning order relaying key information to subordinate and supported elements.</li> </ul> </li> </ul>		
<ul> <li>3. Commander and staff conduct mission analysis. (01-9002.03-0010, 01-9002.04-0010) <ul> <li>a. Analyze higher HQ order.</li> <li>b. Clarify unclear issues with higher HQ.</li> <li>c. Determine specified, implied, and essential tasks.</li> <li>d. Review available assets.</li> <li>e. Determine constraints.</li> <li>f. Identify critical facts and assumptions.</li> <li>g. Conduct risk assessment.</li> <li>h. Plan use of available time.</li> <li>i. Write the restated mission.</li> </ul> </li> </ul>		

TASK STEPS AND PERFORMANCE MEASURES	GO	NO-GO
j. Conduct mission analysis briefing.		
k. Commander approves restated mission.		
I. Commander develops intent.		
* 4. Commander issues commander's guidance. (01-9002.03-0010, 01-9002.04- 0010)		
a. Provides staff additional guidance.		
b. Emphasizes in broad terms, when, where, and how he intends to		
accomplish the mission.		
c. Establishes priorities.		
d. Provides risk guidance.		
e. States security measures.		
f. Provides time plan.		
<ul> <li>g. Issues warning order relaying key information to subordinate and supported elements.</li> </ul>		
<ul> <li>5. Staff develops courses of action (COA). (01-9002.03-0010, 01-9002.04-0010) <ul> <li>a. Ensures COAs are suitable, feasible, acceptable, distinguishable, and complete.</li> <li>b. Continues the risk management process.</li> <li>c. Develops COAs.</li> <li>d. Wargames COAs.</li> </ul> </li> </ul>		
e. Determines most feasible COA.		
<ol> <li>Staff prepares the order or plan. (01-9002.03-0010, 01-9002.04-0010, 158-300- 0030A)</li> </ol>		
a. Provides COA decision briefing to the commander.		
b. Gains commander's approval of COA.		
<ul> <li>c. Issues warning order relaying key information to subordinate and supported elements.</li> </ul>		
d. Revises COA based on commander's decision and final guidance.		
e. Prepares order or plan.		
f. Provides order or plan to commander for review and approval.		
a Bonroducos briefs and distributes order or plan	1	

g. Reproduces, briefs, and distributes order or plan.

TASK PERFORMANCE / EVALUATION SUMMARY BLOCK							
ITERATION	1	2	3	4	5		TOTAL
TOTAL TASK STEPS EVALUATED							
TOTAL TASK STEPS "GO"							
TRAINING STATUS "GO"/"NO-GO"							

"\*" indicates a leader task step.

L

# SUPPORTING INDIVIDUAL TASKS

Task Number	Task Title	References
01-9002.03-0010	Apply Decision Making Process	STP 21-II-MQS
01-9002.04-0010	Apply the Planning Process	STP 21-II-MQS
158-300-0030A	Brief to Inform, Persuade, or Direct	STP 21-II-MQS

# SUPPORTING COLLECTIVE TASKS: NONE

PERSONNEL GROUP
COMMAND SECTION
HHD
S1 SECTION
S2/S3 SECTION
S4 SECTION

TASK: Plan Unit Move (63-2 ( <u>FM 4-01.011</u> ) (FM 20-3) (FM 7-20) (JP 4-01.3)	-1001.12-1001) (AR 220-1) (FM 55-10) (FORS REG 55-1)		(F	FM 101 FM 55-3 IP 3-08	30)	
ITERATIO	<b>N:</b> 1	2	3	4	5	(Circle)
COMMAN	DER/LEADER ASSESSMENT	Γ:	Т	Р	U	(Circle)

**CONDITIONS:** Unit receives a warning order to relocate. The higher HQ coordinates external support requirements. Movement can occur in a field or urban environment. The unit's tactical standing operating procedure (TSOP) and current loading plans are available. The higher HQ issues maps with tentative locations. This task should not be trained in MOPP4.

**TASK STANDARDS:** The unit movement order was completed IAW the TSOP, unit warning order, and command guidance.

TASK STEPS AND PERFORMANCE MEASURES	GO	NO-GO
<ul> <li>* 1. Commander conducts analysis of the movement. (01-7300.75-0500, 03-7151.00-0002, 03-7151.01-0100, 04-3303.02-0039, 551-88N-0003, 551-88N-0004)</li> <li>a. Identifies and lists all specified and implied movement tasks in the warning order.</li> <li>b. Identifies all documented relocation policies and procedures required from the TSOP and movement order.</li> <li>c. Coordinates with supporting activity for external transportation.</li> <li>d. Identifies all movement constraints that can be identified by a map reconnaissance of possible routes from old site to new site.</li> <li>e. Issues warning order to all subordinate elements.</li> </ul>		
<ul> <li>* 2. Key leaders coordinate for additional support requirements with higher HQ. (01-7300.75-0500, 03-7151.01-0100, 551-88N-0002, 551-88N-0003, 551-88N-0004)</li> <li>a. Coordinate convoy marking equipment, vehicles, and other equipment item requirements.</li> <li>b. Coordinate tactical information and security requirements.</li> </ul>		
<ul> <li>* 3. Commander and leaders prepare and brief the stay-behind party plan. (031-503-1033, 031-503-1035, 03-7151.01-0100, 158-300-0030A)</li> <li>a. Coordinate stay-behind party requirements with higher headquarters.</li> <li>b. Identify stay-behind party leader and composition based on higher HQ directives.</li> <li>c. Identify operational limitations/security requirements in coordination with higher HQ.</li> <li>d. Designate assembly area location for stay-behind party that provides cover and concealment and does not interfere with departure of the main body from the area.</li> <li>e. Brief stay-behind party leader on the tactical scenario, operational and security requirements, communications, and site close-down procedures.</li> </ul>		

TASK STEPS AND PERFORMANCE MEASURES	GO	NO-GO
<ul> <li>* 4. Commander and leaders prepare a displacement plan. (01-7300.75-0500, 03-7151.01-0100, 04-3302.01-0003, 04-3303.02-0039, 071-326-5805, 071-329-1019, 158-300-0030A, 551-88N-0003, 551-88N-0004)</li> <li>a. Calculate unit's operational readiness level using all vehicle, equipment, and personnel status reports.</li> <li>b. List sequentially all tasks required to relocate the unit and subordinate elements.</li> <li>c. List all equipment required to relocate the unit and subordinate elements.</li> <li>d. Assign time limitations for the completion of each relocation task.</li> <li>e. Adjust load plans to accommodate current operational readiness levels.</li> <li>f. Designate personnel and equipment for advance/quartering and reconnaissance parties.</li> </ul>		NO-GO
g. Assign all relocation tasks to specific sections.		
<ul> <li>h. Designate uniform and equipment requirements for road march.</li> <li>i. Provide relocation plan to higher HQ.</li> </ul>		
j. Brief relocation plan to all personnel.		

TASK PERFORMANCE / EVALUATION SUMMARY BLOCK							
ITERATION	1	2	3	4	5		TOTAL
TOTAL TASK STEPS EVALUATED							
TOTAL TASK STEPS "GO"							
TRAINING STATUS "GO"/"NO- GO"							

# SUPPORTING INDIVIDUAL TASKS

Task Number	Task Title	References
01-7300.75-0500	Plan Convoy Operations	STP 21-II-MQS
031-503-1035	Protect Yourself from Chemical/Biological	MOSE 54B 1
	Contamination Using Your Assigned	
	Protective Mask	
03-7151.00-0002	Supervise Unit Movement Operations	STP 21-II-MQS
03-7151.01-0100	Prepare/Execute Unit Movement Plans	STP 21-II-MQS
04-3302.01-0003	Conduct a Reconnaissance	STP 21-I-MQS
04-3303.02-0039	Plan and Execute a Route	STP 21-II-MQS
071-326-5805	Conduct a Routine Reconnaissance Mission	STP 21-24-SMCT
071-329-1019	Use a Map Overlay	STP 21-24-SMCT
158-300-0030A	Brief to Inform, Persuade, or Direct	STP 21-II-MQS
551-88N-0002	Prepare for Unit Movement	STP 21-24-SMCT
551-88N-0003	Plan Unit Move	STP 21-24-SMCT
551-88N-0004	Coordinate Unit Movement	STP 21-24-SMCT

# SUPPORTING COLLECTIVE TASKS: NONE

#### **CHAPTER 6**

#### **External Evaluation**

6-1. <u>General</u>. Evaluations are conducted to determine the unit's ability to perform its missions. This chapter is a guide for preparing evaluations. Using units may modify this evaluation, based on mission, enemy, terrain, troops, time available, and civil considerations (METT-TC) and other considerations as deemed appropriate by the commander. Selected T&EOs in Chapter 5 are used for evaluation. At the end of the evaluation, the commander can identify the units' strengths and weaknesses. These strengths and weaknesses are the basis for future training and resource allocations.

6-2. <u>Preparing the Evaluation</u>. The commander must standardize evaluation procedures to accurately measure the unit's capabilities.

a. Preparing the Evaluation Instrument. The sample evaluation scenario in Table 6-1 contains the missions as well as the appropriate tasks necessary to develop the scenario and execute the mission. A graphic representation of the scenario is provided in Chapter 4, Figure 4-1. Selective tailoring is required because it is not possible to evaluate every task. The following procedures are suggestions for developing the evaluation.

(1) Identify the missions for evaluating each echelon or element, using Table 2-1 in Chapter 2. Record the selected missions using DA Form 7506, Unit Proficiency/Evaluation Worksheet. A blank copy of this form is provided in Figure 6-1 for your information.

(2) List each mission on DA Form 7502, Task Summary Sheet. A blank copy of this form is provided in Figure 6-2 for your information.

(3) Select the tasks for the evaluation of every mission. List the selected tasks on the Task Summary Sheets which are used for recording the results of the evaluation.

(4) Compile the selected missions and tasks in the order they logically occur in the detailed scenario. Group the selected missions and tasks into parts, as in Table 6-1, for continuous operations. Assess multiple integrated laser engagement system (MILES) casualties and conduct in-process AARs by interrupting parts at logical points.

b. Forecasting and Requisitioning Resources. Adequate training ammunition, equipment and supplies must be forecasted and requisitioned. Table 6-2 is a consolidated list of support requirements for this evaluation. It is based on experiences with the scenario in Table 6-1. The evaluating headquarters will prepare its own consolidated support requirements.

c. Selecting and Preparing the Field Evaluation Site. Required size, type of terrain, opposing forces (OPFOR) and administrative requirements are the basis for site selection. OPFOR positioning is according to threat doctrine. The site must provide space for the administrative area required to support the evaluation.

6-3. <u>Selecting Observer Controllers (OC)</u>. OCs must know the unit's missions, organization, equipment, and employment. The senior OC should be at least equal in rank to the unit commander and have successfully performed in that specific or similar command position.

#### 6-4. Training the OCs.

a. Evaluation Design. Each part of an evaluation is designed to evaluate specific missions or tasks within the overall scenario. OCs must thoroughly understand and correctly implement the evaluation.

b. MILES. Each OC must have full knowledge of the unit's weapons as well as the MILES system the unit will use.

c. Evaluation Control System. This system ensures that the evaluation is administered in a consistent and standardized manner, and that correct data is collected for the final evaluation. It includes the following elements:

- (1) Rules of engagement
- (2) OC duties and responsibilities
- (3) Communication systems
- (4) Evaluation data collection plan

#### 6-5. Recording External Evaluation Information.

a. The evaluating headquarters uses the following data recording instruments for the OCs:

(1) DA Form 7505, Unit Data Sheet, is used to document demographic information which may reflect on a unit's performance. A blank copy of this form is provided for your information at Figure 6-3.

(2) DA Form 7503, Environmental Data Sheet, documents weather information in order to compare missions under differing environmental conditions. A blank copy of this form is provided for your information at Figure 6-4.

(3) DA Form 7504, Personnel and Equipment Loss Report, documents information that may affect the unit's degree of success during engagements with the OPFOR. A blank copy of this form is provided for your information at Figure 6-5.

b. The senior OC has the overall responsibility for preparation of the external evaluation report. This evaluation is based on his own findings and input by subordinate OCs. Subordinate OCs use the task evaluation criteria (T&EO from Chapter 5 and Task Summary Sheets) to determine overall proficiency in their particular areas. The senior OC compiles the external evaluation results as prescribed by the evaluating commander. Deviations from the task standard assessed by the subordinate OCs may be addressed in the senior OC comments portion of the Unit Proficiency Worksheet.

6-6. <u>Selecting and Training the OPFOR</u>. The selection and training of the OPFOR are crucial to the success of a standardized evaluation. The OPFOR provides one of the control measures that influences the conditions under which the evaluation is administered. The unit should face an opponent that realistically resembles the threat in strength, weapons, and skill.

a. Selection. Any qualified skill level 1 or 2 soldier may serve as OPFOR. Ideally, the OPFORs should be a small cohesive unit under the control of their leader or commander.

- b. Training. The OPFOR must understand the following six major areas:
  - (1) Installation and operation of the MILES devices
  - (2) Rules of engagement
  - (3) Threat/terrorist small unit tactics
  - (4) Training scenarios
  - (5) OPFOR weapons and equipment, if available
  - (6) Safety

c. OPFOR Strength. The OPFOR should be strong enough to offer the unit a realistic challenge, but one that the unit can defeat when proper tactics are employed. The OPFOR should be allowed to plan their own attack for each mission and not be forced into a "canned" attack that the unit will quickly defeat. When attacking a fixed defensive location, the OPFOR generally should have a three-to-one ratio of superiority.

6-7. <u>Conducting the Evaluation</u>. Evaluations are divided into three distinct phases: pre-evaluation, evaluation, and post-evaluation. Each phase requires a different degree of preparation and coordination.

a. Pre-evaluation.

(1) All OCs must recon the evaluation area to know the unit's boundaries, disposition of the OPFOR, and to gain a general appreciation of the field evaluation site's area of operation.

(2) Observer controllers must prepare an operations order (OPORD) and fragmentary order (FRAGO) to control the exercise. An order is prepared for each mission in the evaluation scenario. These can be prepared by using the skeleton orders contained in the STXs in Chapter 4.

(3) Unit preparatory activities include installation and troubleshooting of MILES equipment, loading vehicles, conducting inspections, and performing other logistics and administrative actions, as required.

(4) The OPFOR is placed in position and briefed while the unit is conducting its preparatory activities.

#### b. Evaluation.

(1) The evaluation team controls the evaluation in two ways. First, it uses measures established in the movement order and the OPORD or FRAGO. Second, the team controls the evaluation through the team commander (simulated by the senior OC for this evaluation) on the team net. The team does not control in the traditional sense; instead, it accompanies the unit as observers.

(2) OCs are neutral throughout the evaluation. Only the senior OC has direct verbal contact with the unit commander. Other OCs do not speak to, aid, advise, point out positions, or in any way influence the unit's performance, except for a possible or actual safety issue or emergency.

(3) Once the senior OC issues the OPORD and movement order, the unit commander executes the events and actions prescribed in the first part of the evaluation scenario within the estimated time. From this point on, all successive parts begin with a FRAGO.

(4) The senior OC terminates a part when the unit has completed all the events and actions in a particular area or has suffered so many casualties or so much damage that the part cannot be completed. He must record the reasons for the termination in the margin of the OC's Task Summary Sheets and report his action to the senior evaluator. During this period, the senior OC will direct the unit to remain in position while "replacements" for personnel and equipment designated as killed or destroyed are sent forward to reconstitute the unit. At this time, OC must perform the following actions:

(a) Inspect all MILES equipment, record "kill" codes and reset equipment. Replace any damaged or inoperative MILES equipment.

(b) Resolve all casualty data to determine the time, place, number, and cause of casualties.

(c) Debrief the unit to resolve questions. Afterwards, the senior OC directs the unit to continue its mission after it receives a FRAGO or OPORD for the next part.

(5) These guidelines should be followed by the OCs:

(a) Enforce rules of engagement.

(b) Observe critical tactical events of time. OCs must spot and record any action that might have an effect on later performance or mission outcome.

(c) Record travel routes and unit's location.

(d) Inform OPFOR controllers of the unit's location, direction, and intent. This is necessary to enable control of OPFOR action in accordance with the desired sequence of events.

(e) Enforce safety.

(f) Terminate mission.

c. Post-evaluation. After the evaluation is terminated, the unit moves to an appropriate area and performs the following actions:

(1) The unit OC debriefs subordinate OCs and compiles all data (evaluator packets) for the evaluation.

(2) The unit OC completes the task summary sheets.

(3) The unit OC turns in all completed OC packets (with the OC scoring system) to control headquarters for recording and analysis.

(4) The unit OC must conduct an after action review (AAR) of the unit's performance.

(5) Each element OC should conduct an AAR of his element's performance.

#### 6-8. Conducting the AAR.

a. General. At the completion of each evaluation phase, the AAR leader provides feedback to the unit in order to increase and reinforce learning.

b. Feedback. Because all members of the unit participate in an AAR, each member becomes a source of feedback. This provides a richer database for key points. The AAR leader will draw information from each member, which becomes an important part of the discussion. This information is the basis for discussing alternate courses of action.

c. Preparing the AAR. AAR preparation involves five steps:

(1) Review training orders and objectives. Training objectives are the focus of the discussion of the exercise results. The FRAGOs and OPORDs included in the exercise design implement these objectives. OCs should be familiar with the objectives, FRAGOs, and OPORDs so they can note orders given by leaders of the evaluated unit and its subordinate elements that either implement these objectives or deviate from them.

(2) Observe the exercise. This is an active process. The emphasis is on noting those actions that make the difference between the unit's success or failure. Because unit orders identify important activities and checkpoints, the OC must be present when the commander issues the order. The OC should position himself where he can best observe anticipated critical events.

(3) Select the AAR site. After the exercise, select a site for the AAR. If possible, hold the AAR where the majority of action occurred or where most of the critical events took place.

(4) Debrief the OCs. While the units are moving to the selected site, the OCs should be debriefed. The senior OC must have a complete understanding of what happened during the exercise. The fourth step in AAR preparation is to obtain a detailed description of the exercise's events in the order in which they occurred.

(5) Review the events. After the senior OC has a sound understanding of what happened during the exercise, he reviews the events that are ranked in terms of their relevance to the training objectives and their contributions to the exercise outcome. He selects as many events as can be covered in detail during the time allocated for the AAR and places them in chronological order.

d. Conducting the AAR. Conducting the AAR involves five steps:

(1) Organize the participants. The OC and AAR leader should group the participants according to their organization in the exercise. Each subordinate element's OC is with the element for which he is responsible.

(2) State the training objectives. The AAR leader makes a brief statement of the training objectives for the exercise. These are described as specifically as possible. He states any additional teaching points that he intends to cover during the AAR. These should be limited to three or four key points in order to keep the AAR focused and prevent it from becoming excessively long.

(3) Lead the discussion. The AAR leader guides the discussion of the events in their order of occurrence. Diagrams help players visualize the exercise development. Each event is discussed in detail to make teaching points about the unit's performance during the event. In an effective AAR, the AAR leader should:

- (a) Avoid giving a critique or lecture.
- (b) Guide the discussion by asking leading questions.
- (c) Suggest the players describe what occurred in their own terms.

(d) Suggest the players discuss not only what happened, but how it happened and how it could be done better.

- (e) Focus the discussion to ensure that important tactical lessons are made explicit.
- (f) Relate events to subsequent results.
- (g) Avoid detailed examination of events not directly related to major training objectives.
- (h) Encourage the participants to use diagrams to illustrate teaching points.
- (i) Prohibit players from offering self-serving excuses for inappropriate tactical actions.

(4) Review the sequence of the events associated with the hazards of the risk assessment made prior to the exercise. Discuss each incident of fratricide or near-fratricide and how it can be avoided in the future. In addition, the AAR leader should address the following:

- (a) Were effective controls put into place to avoid accidents?
- (b) Was training realism reduced through artificial control measures?
- (c) Were all participants aware of hazards down to the lowest level?

(d) Did any hazard that was not identified present itself, and, if so, what was done to overcome it?

(5) Summarize key points. The AAR leader briefly summarizes teaching points in terms of training objectives covered in the AAR. After the summary, he can have a private conversation with the unit commander regarding his unit's strengths and weaknesses, and what he can do to improve his performance and that of his unit. A good AAR leader:

(a) Maintains order and discipline.

(b) Reviews the training objectives.

(c) Addresses important events as they occurred and how the unit could have done them better. During the discussion, the leader avoids a detailed examination of events not directly related to the training objective.

(d) Traces the chain of events so all participants understand the results of mistakes. One mistake is often the partial cause of another.

- (e) Clearly relates tactical events to teaching points.
- (f) Involves participants in the discussion.
- (g) Clearly and concisely gives summary and new training objectives.
- (h) Reinforces points by using sketches, diagrams, or terrain models in the AAR.

# Table 6-1Personnel Group Sample Evaluation Scenario

SEQUENCE	EVENT	ESTIMATED TIME
	PART 1	
1 Conduct mobilization activities	PARTI	3 hr
2 Conduct predeployment activities		6 hr
3 Conduct non-tactical road march		2 hr
4 Conduct embarkation functions		2 m 2 hr
5 Conduct debarkation functions		2 hr
6 Conduct intermediate AAR		1 hr
	PART 2	
7 Conduct tactical road march		10 hr
8 Cross contaminated areas		* 2 hr
9 Conduct operational decontamination		* 2 hr
10 React to hostile air attack		* 1 hr
11 React to ground ambush		* 3 hr
12 Conduct intermediate AAR		1 hr
	PART 3	
13 Establish support site		** 2 hr
14 Establish unit defense		** 3 hr
15 Perform human resources support ope	rations	10 hr
16 Defend support site		4 hr
17 Conduct intermediate AAR		1 hr
	PART 4	
18 Prepare to redeploy		3 hr
19 Conduct redeployment processing		3 hr
20 Conduct demobilization activities		3 hr
21 Conduct AAR		2 hr
ΤΟΤΑΙ	ESTIMATED TIME	56 hr
NOTES:		
<ul> <li>(1)* Times for these events are included in</li> <li>(2)** Events in this group are performed simestablishing the total estimated time.</li> </ul>		

# Table 6-2Consolidated Support Requirements

Ammunition 5.56mm blank, M200 5.56mm blank, M200 Blank Adapter Simulator, Boobytrap, Illum, M118 Simulator, Boobytrap, Whistling, M119 Flare, Surface, Trip, M49A1/M49A2 Grenade, Smoke, HC, AN-M8 Simulator, Projectile, Ground Burst, M115A2 Grenade, Smoke, CS, M25A2 Signal, Illum, Ground, M159, WHITE Star Signal, Illum, Ground, M158, RED Star Equipment All organic equipment to include TO&E and CTA authorized.	Quantity 80 rounds per weapon 200 rounds per weapon 1 per weapon 8 per exercise 8 per exercise 10 per exercise 18 per exercise 22 per exercise 8 per exercise 8 per exercise 2 per exercise 2 per exercise			
MILES Fuel Use vehicle technical manuals to calculate fuel requirements.	1 set per soldier/OPFOR			
<u>Other</u> Field rations, as required	1 ea per soldier per meal			
NOTE: The consolidated support requirements outlined above are suggested for this FTX. DA Pam 350-38 establishes this unit's maximum annual allocation of training ammunition and pyrotechnics. Commanders and trainers should review these recommendations and allocate ammunition as necessary to suit their situation and training needs.				

٦

	For use		UNIT s form											TRADOC.
1. UNIT								2. ARTEP MTP NUMBER				BER	3. DATE (YYYYMMDD)	
4. TR	AINING OBJECTIVE													
5. SU	PPORTING PLATOON TASK	S						6. S	UPPÖ	RTING	LEA	DER T	ASKS	3
7. EL8	EMENT RATED. Enter the ele	ement	being	rated	in col	umns	3c thr	u 3h;	for ex	cample	e, Batt	talion,	Com	pany, Platoon, Section, Squad, Team.
a.	b.	c.		d.		e.		f.		g.		h.		i.
NO	UNIT MISSION/ TASK													OVERALL UNIT RATING/REMARKS
		GO	NO- GO	GO	NO- GO	GO	NO- GO	GO	NO- GO	GO	NO- GO	GO	N0- G0	
8. CO	MMENTS													
9. AP	PROVED BY												1	10. DATE (YYYYMMDD)
	DRM 7506, APR 2003													USAPA V1.00

DA FORM 7506, APR 2003

Figure 6-1. Unit Proficiency/Evaluation Worksheet

TASK SUMI For use of this form. see the applicable AR	MARY SHEET TEP MTP; the proponent a	agency is TRADOC.		
INSTRUCTIONS: A separate task summary sheet will be prepared for e enclosure to each task summary sheet.	each mission evaluated. A	dditional comments may be	e placed on	an
1. MISSION				
2. UNIT IDENTIFICATION	3. ARTEP MTP NU	JMBER		
4. TASK TITLE		5. T&EO NUMBER	6. EVAL GO	UATION NO-GO
			1	
			+	
			+	
			+	
7. COMMENTS				
8. OBSERVER/CONTROLLER OR EVALUATOR'S SIGNATURE				
				0.404.544.0
DA FORM 7502, APR 2003			ι	SAPA V1.0



UNIT For use of this form. see the applicable	ARTEP MTP; the	proponent ag	ency is TR/	ADOC.		
1. UNIT DESIGNATION			2.	DATE (YY)	YYMMDD)	
0. UNIT LEADERO						
3. UNIT LEADERS		<u> </u>	o TIME	IN UNIT //	fonthol	
a. POSITION	b. RANK	1-3	4-6	7-12	13-18	Over 19
						010110
		+				
A LINE OFFICIEL (Control of a deader)						
<ol> <li>UNIT STRENGTH (Excluding leaders)</li> </ol>						
<ol> <li>EQUIPMENT SHORTAGES (Major items)</li> <li>COMMENTS</li> </ol>						
7. OBSERVER/CONTROLLER SIGNATURE						
DA FORM 7505, APR 2003						USAPA V1.00



ENVIRONMENTAL DATA For use of this form, see the applicable ARTEP MTP; the		
1. EXERCISE NUMBER AND DESCRIPTION	2a. DATE EXERCISE STARTED (YYYYMMDD)	2b. TIME EXERCISE STARTED
	2c. DATE EXERCISE ENDED (YYYYMMDD)	2d. TIME EXERCISE ENDED
3. UNIT IDENTIFICATION	4. ARTEP MTP NUMBER	
5. WEATHER CONDITIONS (Check appropriate description) CLEAR PARTLY CLOUDY CLOUDY HAZY	RAINING SNOWING	FOG
OTHER (Describe)	TEMPERATURE:	
6. GROUND CONDITIONS (Check appropriate description) DRY WET ICE SNOW OTHER (Description)	ribe)	
7. LIGHT CONDITIONS (Check appropriate description) DAY NIGHT		
8. MOON PHASE (Check appropriate description) 1/4 1/2 3/4 FULL NONE		
AVERAGE RANGE OF VISIBILITY DUE TO LIGHT:		
9. TERRAIN (Check appropriate description)  FLAT ROLLING MOUNTAINOUS JUNGLE	DESERT URBAN	ARCTIC
OTHER (Describe)		
10. TOP SOIL (Check appropriate description) SANDY ROCKY CLAY AVERAGE RANGE OF VISIBILITY DU	E TO TERRAIN:	
OTHER (Describe)		
11. REMARKS		
DA FORM 7503, APR 2003		Page 1 of 2 USAPA V1.00



. UNIT IDENTIFICATION			2. ARTE	EP MTP N	UMBER			
3. MISSION TITLE OR TASK NUMBER	4. ENEMY C DATE (YYYYMMDD)	ONTACT TIME	5. FRIENDLY WIA KIA		6. ENEMY WIA KIA		7. FRIENDLY VEHICLES DESTROYED	VEHICLES
. COMMENTS								

Figure 6-5. Personnel and Equipment Loss Report

## **APPENDIX A - THREAT ASSESSMENT**

## A-1. The Contemporary Operational Environment (COE).

a. The COE is a composite of the conditions, circumstances, and influences that are expected to effect the employment of military forces and bear on the decisions of unit commanders both now and in the near future. The range of threats during this period extend from smaller, low technology opponents using more adaptive, asymmetric methods (methods that avoid attacking a US strength while using advantages against US weaknesses) to larger modernized forces that engage US forces in more conventional ways. In some possible conflicts (or in multiple, concurrent conflicts) a combination of these types of threats is possible.

b. It is particularly important that commanders, leaders, and soldiers develop a mindset shaped and influenced by a solid understanding of the COE and assure that all training is consistent with the contemporary operational environment. While every effort has been made to comprehensively integrate the COE into this training publication commanders, leaders, trainers, OCs and all personnel participating in training must work to assure the complete integration of COE considerations. The materials in this appendix are designed to assist in this process.

## A-2. The Threat (See FM 3.0, Operations).

a. The potential for armed conflict between nation-states, non-state actors, and transnational entities is expected to remain a serious challenge for the foreseeable future. Disparities in wealth, technology, and information will create unstable conditions. The influence of non-state actors will have increasing regional and worldwide implications. Conflict between multinational groups is expected to increase while conflict involving only two elements is expected to decrease.

b. Multiple threats to US interests exist. Some are direct, such as a cross-border attack; others are indirect, such as coercion. Some regional powers aspire to dominate their neighbors and have the conventional force capabilities required to do so. Such situations may threaten US vital interests, US allies, or regional stability. Many transnational groups are capable of conducting a range of activities that threaten US interests and citizens at home and abroad. Such activities include terrorism, illegal drug trading, illicit arms and strategic material trafficking, international organized crime, piracy, and deliberate environmental damage. Additionally, extremism, ethnic disputes, religious rivalries, and human disasters contribute to huge refugee migrations and often cause instability.

c. In the foreseeable future, most nations will modernize and maintain military capabilities for countering regional threats or seeking opportunities. Military change will incorporate advances in information technology, ballistic and cruise missile capabilities, and weapons of mass destruction (WMD). Potential threats vary from heavy conventional units to adaptive, asymmetric forces structured for local and regional use. Adversaries will seek and obtain technologies that challenge US strengths in information technology, navigation, night vision systems, and precision targeting and strike capabilities. The proliferation of WMD and long-range delivery systems will enable adversaries to threaten the US at greater ranges with increased lethality and precision.

d. Adversaries will develop warfighting doctrine that takes perceived US strengths and vulnerabilities into account. They will try to prevent the projection of US forces and control the nature and tempo of US actions through asymmetric operations and adaptive forces. They will try to counter US air operations and neutralize US technological advantages, such as precision strike capabilities. Further, they will adapt to more nonlinear, simultaneous operations conducted throughout the area of operations. They will use conventional and unconventional means to destroy US national will and the capability to wage war.

## ARTEP 12-402-MTP

e. Adversaries will seek to shape conditions to their advantage. They will try to change the nature of the conflict or use capabilities they believe are difficult for US forces to counter. They will use complex terrain, urban environments, and force dispersal methods to offset US advantages. These methods will increase targeting difficulties and may result in US forces wasting precision weapons on relatively unimportant assets.

f. Generally, adversaries will seek to operate against US forces according to the following concepts:

- Conduct force-oriented operations. Inflict unacceptable casualties.
- Attempt to control the tempo. Create conditions to defeat US forcible entry operations.

• Transition to a defensive framework that avoids decisive battle, preserves capability, and prolongs the conflict. If US forces deploy, use terrorist tactics and other attacks to erode public support, alliance or coalition cohesion, and the will to fight.

• Use modernized intelligence, surveillance, and reconnaissance (ISR) assets and WMD to conduct sophisticated ambushes. Destroy key operating systems or inflict mass casualties within and outside the theater of operations.

• Use terrain and urban areas to disperse mechanized and armored units. Concentrate and disperse them as opportunities allow. Maneuver forces during periods of reduced exposure to US technology. Use upgraded camouflage and deception capabilities.

• Form coalitions against the US.

• Acquire or modify advanced technological systems to create surprise and limited duration overmatch in specific areas.

g. Adversaries will continue to seek every opportunity for advantage over US and multinational forces. When countered, they will adapt to the changing conditions and pursue all available options to avoid destruction or defeat. This environment and the wide array of threats present significant challenges. Army forces must simultaneously defeat an adversary while protecting noncombatants and the infrastructure on which they depend.

## A-3. Threat Implications for Human Resource and Financial Management Units.

a. Human resource and financial management units must be fully capable of performing their mission through the full spectrum of operations in war and in military operations other than war (MOOTW). Often, they will be supporting Army forces operating as part of a joint force within a multinational and interagency environment. Supported forces can be conducting offensive, defensive, stability, and support operations singly or in combination, often simultaneously.

b. Insights on how human resource and financial management units must operate can be developed by applying contemporary threat considerations to the full spectrum of operations. Commanders and leaders must develop further guidance based on lessons learned materials and current intelligence information. General considerations include the following:

• Units must be fully prepared to operate effectively in the full spectrum of operations in war, conflict and peace.

• Units must maintain a high state of deployability regardless of their locations. They must be prepared to quickly respond to worldwide contingencies and varying threats.

• Units must have the capability to support designated forces by accompanying them or by supporting them from a distant location.

• Units must consistently provide timely and highly responsive support. They must ensure high unit readiness and a similar level of personnel readiness in the forces they support regardless of the location of that element.

• Units must adapt to new requirements and be fully prepared to support joint and combined forces, multinational forces, intergovernmental agencies, forces under other non-US command and control and, in some cases, non-governmental organizations.

• Commanders and leaders must place special emphasis on counter terrorist activities and force protection for unit personnel, replacements, and supported soldiers.

• Units must maintain a capability to respond to mass casualty situations caused by conventional weapons as well as weapons of mass destruction.

• Leaders need to train and condition soldiers to offset the adverse morale impacts of high-tech combat, terrorism, and weapons of mass destruction. Information, training, force protection, strong leadership, and an effective MWR program help counter these situations.

• Units must respond quickly to special requirements that arise from nontraditional missions such as drug interdiction and humanitarian relief.

• Units must be fully prepared to perform their branch-specific missions in a NBC environment. In addition, they must address the challenges of NBC casualties, and contaminated remains and materiel.

• Leaders must be trained and prepared to deal with the complexity of new technologies, with diverse new missions, and with the uncertainty and ambiguity that characterize many current situations.

• Personnel must be prepared to provide necessary lifesaving measures to soldiers attacked by NBC weapons.

• Units must be fully capable of using their technical skills to support domestic civilian and governmental agencies and comparable agencies in foreign governments.

• Commanders and leaders must develop and maintain an updated threat/terrorism assessment for their units. They must take prompt action to correct problems identified in this assessment.

• Organizations must be aware of the fact that almost any threat force can possess modern sophisticated weaponry and equipment. This includes directed energy, communications, intercept, and electronics.

• Units must be well trained on threat capabilities and the ability to counter them. Hands-on training and rehearsals are key to assuring unit personnel can respond to threat actions.

• Unit personnel must understand asymmetric warfare concepts and consistently probe their operational posture to identify and correct areas of weakness and vulnerability that might become hostile targets.

# A-4. Supporting Materials.

- a. FM 3-0, Operations (also available on the Reimer Digital Library).
- b. COE Handbook, Center for Army Lessons Learned (CALL) (available on the CALL web page).

## APPENDIX B - TRAINING SAFETY AND ENVIRONMENTAL PROTECTION

B-1. <u>Safety</u>. In a training environment, leaders have a threefold safety mission. First, leaders must assure safe training. Second, they must continue to develop and enforce the concept that safety is a way of life for all members of their unit and in every situation to include everyday tasks. Finally, leaders must work to develop soldier and leader skills in the use and application of safety techniques and procedures such as the risk management process that will subsequently be applied to all military operations conducted by the unit. A comprehensive training safety program built around these focuses serves to build and conserve combat power through accident prevention while at the same time providing for a force that is well prepared, through realistic training, for all types of operations. Guidelines for an effective training safety program include:

a. Train to standard on all individual and collective tasks. Ensure all personnel understand and apply the safety precautions contained in appropriate technical manuals, field manuals, training materials, operations plans (OPLAN), operational orders (OPORD), and other pertinent publications.

b. Genuinely integrate safety considerations into all planning, preparation, execution, and evaluation phases of training.

c. Collect and integrate safety lessons learned into all unit training and operational activities. Emphasize unique safety implications for your type of unit and its equipment. Periodically brief personnel on these matters and spot check to assure the information is relayed to all soldiers.

d. Continuously work to build a positive safety environment and awareness so safety becomes a way of life for all soldiers in all situations.

e. Integrate the risk management and decision-making processes for use in training activities and the operational missions. Balance training realism and unnecessary risk. Train and require leaders at all levels to use the risk management process. Check to ensure they are correctly using this process. Accept risks only if benefits outweigh potential costs or losses. Always make informed, conscious decisions to accept risks at acceptable levels.

B-2. <u>Risk Management</u>. Risk management is a tool that is used to analyze situations to determine hazards and to establish and implement accident prevention steps and measures. It applies to all phases of training to include planning, execution, and assessment as well as to all operational environments. Proper use of risk management procedures enables commanders and leaders to provide maximum possible realism in training while properly safeguarding personnel and equipment. A Risk Assessment Matrix for assessing safety hazards is at Figure B-1. At Figure B-2 is a Risk Management Worksheet, with instructions, that may be used as a tool for assessing both safety and environmental hazards.

a. Army missions are inherently dangerous. To effectively prepare their personnel to accomplish assigned mission, commanders must train their units to standard under the most realistic conditions possible. Application of the risk management process does not detract from training, but enhances effective, realistic training and serves to conserve combat power. Risk management is a continuous process that must be incorporated into all training plans and supporting events. It must be an integral part of all training decisions, operations, and related activities.

b. Risk management is a five-step cyclic process that identifies, assesses, and controls risks arising from operational situations, and ensures decisions are made that balance risk with training benefits. In this process, leaders and staffs continuously work to identify hazards and assess both accident and tactical risks. They then develop, coordinate and implement control measures to mitigate or eliminate hazards. (See FM 101-5, Appendix J for further information.) The five steps are:

(1) Identify Hazards. Identify the most probable hazards for the missions.

(2) Assess Hazards. Analyze each hazard to determine the probability of its causing an accident and the probable effect of the accident. Identify control options to eliminate or reduce the hazard.

(3) Make Risk Decisions. Weigh the risk against the benefits of performing the operations. Accept no unnecessary risks and make any residual risk decisions at the proper level of command.

(4) Implement Controls. Integrate specific controls into training plans, OPLANs, OPORDs, standing operating procedures (SOP) and rehearsals. Communicate controls to the individual soldier.

(5) Supervise. Determine the effectiveness of controls in reducing the probability and effect of identified hazards to include follow up and after action review (AAR). Develop the lessons learned.

B-3. <u>Fratricide</u>. Fratricide is friendly force weapon employment in a manner that results in unforeseen and unintentional death or injury of friendly personnel. Fratricide is classified as an accident, as it is an individual or unit error that produces friendly casualties. Fratricide prevention is built around soldiers and units who are trained to standard and aware of factors contributing to fratricide.

a. Fratricide results in unacceptable losses and increases the risk of mission failure. Fratricide undermines the unit's ability to survive and function. Units experiencing fratricide tend to exhibit the following behaviors:

- (1) Loss of confidence in unit leadership
- (2) Increasing self-doubt among leaders
- (3) Hesitation to use supporting combat systems
- (4) Over-supervision of units
- (5) Hesitation to conduct night operations
- (6) Loss of aggressiveness during fire and maneuver
- (7) Loss of initiative
- (8) Disrupted operations
- (9) General degradation of cohesiveness, morale, and combat power

b. The primary causes of fratricide are a lack of positive target identification and the inability to maintain situational awareness. Specific problems contributing to fratricide include one, or a combination of several of the following:

(1) Direct Fire Control Plan Failures. They occur when units fail to develop defensive and, particularly, offensive fire control plans.

(2) Land Navigation Failures. They result when units stray out of sector, report wrong locations, and become disoriented.

(3) Combat Identification Failures. These failures include gunners or pilots being unable to distinguish thermal and optical signatures near the maximum range of their sighting systems and units in proximity mistaking each other for the enemy under limited visibility conditions.

(4) Inadequate Control Measures. Units fail to disseminate the minimum maneuver and fire support control measures necessary to tie control measures to recognizable terrain or events.

(5) Reporting Communication Failures. Units at all levels face problems in generating timely, accurate, and complete reports as locations and tactical situations change.

(6) Weapons Error. Lapses in individual discipline lead to charge errors, accidental discharges, mistakes with explosives and hand grenades, and similar incidents.

(7) Battlefield Hazards. Unexploded ordnance, unmarked or unrecorded minefields, family of scatterable mines (FASCAM), and booby traps litter the battlefield. Failure to mark, remove, record or anticipate these hazards increases the risk of friendly casualties.

c. Fratricide awareness and prevention measures must be incorporated into all training activities at every level. Training exercises must incorporate provisions that increase fratricide awareness of soldiers, and cause them to exercise fratricide prevention measures. Fratricide considerations need to be incorporated into all after action reviews. Live fire exercises must incorporate extra fratricide precautions. Leaders need special training on the use of the risk assessment and management tool as a means to reduce the incidence of fratricide.

B-4. <u>Protecting the Environment</u>. Protection of the environment, its natural resources such as air and water, its threatened or endangered species, and its archeological and historical sites must be a key factor in the preparation and conduct of all training. As embodied in the concept "train as we fight" environmental awareness and sound environmental practices built in training also provide the foundation for incorporating environmental protection considerations into the full spectrum of military operations. Detailed information on environmental protection is contained in FM 3-100.4, Environmental Considerations in Military Operations.

a. Environmental protection measures that must be addressed as part of the preparation for collective training include the following:

(1) Coordinate training plans and activities with the installation environmental compliance officer and his staff.

(2) Assure basic environmental awareness training is provided all personnel.

(3) Conduct an environmental risk assessment of the training area.

(4) Inform all soldiers of the environmentally sensitive areas, constraints, and preventive practices and procedures related to the training area.

(5) Brief commanders and leaders on the environmental risk assessment and its control measures to include identified sensitive areas, constraints, and other issues.

(6) Incorporate environmental protection provisions into SOPs, training plans, and OPORDS

b. During training, the following environmental protection considerations should be made:

(1) Monitor training for compliance with environmental protection provisions in SOPs, training plans, and OPORDS.

(2) Assure control measures contained in the environmental protection risk assessment are followed.

(3) Reassess hazards as situations change.

(4) Spot check all training activities.

(5) Incorporate environmental considerations into AARs.

B-5. <u>The Risk Management Worksheet</u>. Figure B-2 is provided as a tool for use in tracking and documenting all risks to include environmental risks. Key considerations that should be incorporated into environmental protection assessment include air pollution, archeological and historical sites, hazardous material/waste, noise pollution, threatened/endangered species, water pollution and wetland protection.

	400	RISK		HA	ZARD	PROB	ABILI	TΥ			
		ESSMENT /IATRIX		Frequent	Likely	Occasional	Seldom	Unlikely			
	I.			Α	в	С	D	E			
E	Cata	strophic	Ι	EXTREN H	/IELY						
F	с	ritical	II	- G H		HIGH					
E C	Мо	derate	III		ME	NUIC	w				
т	Neg	gligible	IV		Low						
Critica Moder Neglig <u>Prok</u> Freque Likely Occas Seldor Unlike	rophic I ate ible <u>pability</u> ent ional n	Death or permanent total disability, system loss, major property damage.         Permanent partial disability, temporary total disability in excess of three months, major system damage, significant property damage.         Minor injury, lost workday accident, compensable injury or illness, minor system damage, minor property damage.         First aid or minor supportive medical treatment, minor system impairment.         Individual soldier/itemOccurs frequently in career/equipment service life.         All soldier sexposed or item inventoryContinuously experienced.         Individual soldier/itemOccurs soveral times in career/equipment service life.         All soldiers exposed or item inventoryContocurs sporadically or several times in inventory service life.         All soldiers exposed or item inventoryCocurs sporadically or several times in inventory service life.         All soldiers exposed or item inventory									
	<u>: Levels</u> nety High m	Loss of ability to accomplish mission. Significantly degrades mission capabilities in terms of required mission standards. Degrades mission capabilities in terms of required mission standards. Little or no impact on mission accomplishment.									

Figure B-1. Risk Assessment Matrix

RISK MANAGEMENT WORKSH         %:       2. 010 BE01         %:       2. 010 BE01         %:       3. HAZARD       7. CONTROLS         %:       8. INT LEVEL       7. CONTROLS         # NODERATE (M)       HIGH (H)       EXTREMELY HIGH (E)	Page of pages	3. DATE PREPARED:		10. HOW TO SUPERVISE SUPERVISE 11. CONTROLS 11. CONTROLS	ION AUTHORITY:	sition / Organi zašon	
ANAGEMENT WORKSH 2. OT6 BEG EN 7. CONTROLS 7. CONTROLS 13. () EXTREMELY HIGH (E)	F	ő		9. HOW TO IMPLEMENT	JRE OF RISK DECIS	Rank / Last Name / Duty Position / Organization	
ALTARK MANAGEMENT WORKS ALTARK ALTARK ALTARK ALTAR ALT	HEE	GIN: ND:		BISK LEVEL 8. RESIDUAL		Rank / L	
A/TASK: FED BY: 5. HAZARD 5. HAZARD 6. INITIAL 6. INITIAL 6. INITIAL 6. INITIAL 6. INITIAL 6. INITIAL 6. INITIAL 6. INITIAL 1. MODERATE (M) HIGH (H	ANAGEMENT WORKS	2. 016 8		7. CONTROLS		) EXTREMELY HIGH (E)	
A/TASK: ED BY: 5. HAZARD 5. HAZARD 1. MODERATE (M) F	ISK M			ושוצא רבאבר S פ' ואונושר פ' ואונושר	d foircle one	HGH (H	
	RI	1. MISSION/TASK:	4, PREPARED BY:	5. HAZARD	rerall risk level after all cortrols are implemente	LOW (L) MODERATE (M) H	

Figure B-2. Risk Management Worksheet

Instructions for Completing the Risk Management Worksheet

- Blocks 1 4 Self-explanatory
- Block 5 Hazard identify hazards by reviewing METT-TC factors for the mission or task. Additional factors include historical lessons learned, experience, judgment, equipment characteristics and warnings, and environmental considerations.
- Block 6 Initial Risk Level assessment includes historical lessons learned, intuitive analyses, experience, judgment, equipment characteristics and warnings, and environmental considerations. Determine initial risk for each hazard by applying the risk assessment matrix. Enter the risk level (L - M - H - E) for each hazard.
- Block 7 Controls develop one or more controls for each hazard to either eliminate the hazard or reduce the risk (probability and/or severity) associated with a hazardous incident. Specify who, what, when, where, and how for each control. Enter controls.
- Block 8 Residual Risk Level determine the residual risk for each hazard by applying the risk assessment matrix. Enter the residual risk level (L M H E) for each hazard.
- Block 9 How To Implement decide how each control will be put into effect or communicated to the personnel who will make it happen (written or verbal instruction; tactical, safety, garrison SOPs; rehearsals).
- Block 10 How To Supervise determine the best method for ensuring controls are in place and effective (such as random sampling, constant supervision, checklist, etc.).
- Block 11 Controls Effective during AAR, determine whether new controls need to be developed, present controls are adequate, or controls are so constraining that the training is ineffective.
- Block 12 Determine Overall Mission/Task Risk select the highest residual risk level and circle it. This level becomes the overall mission or task risk level.
- Block 13 Signature of Risk Decision Authority the commander decides whether the controls are sufficient to accept the risk. If the risk is too great to continue the mission or task, the commander directs development of additional controls or modifies, changes, or rejects the COA.

# GLOSSARY

# ABBREVIATIONS/ACRONYMS

AA AACG AAFES AAM AAR AC ACIPS ACIPS ACMS	assembly area arrival airfield control group Army and Air Force Exchange Service Army Achievement Medal after-action review; after-action report Active Component Army Casualty Information Processing System Automated Casualty Management System
AD	active duty
ADC	area damage control
ADP	automated data processing
ADSN	accounting and disbursing station number
ADT	active duty for training
AFTB	Army Family Team Building
AG	adjutant general
AIS	automated information system
AM	amplitude modulation
AMC	Army Materiel Command
AMSCO	Army management structure code Advanced Noncommissioned Officer Course
ANCOC AO	area of operations
AOC	area of concentration
AOR	area of responsibility
APC	accounting processing code
APFT	Army Physical Fitness Test
ΑΡΟ	Army Post Office
APOD	aerial port of debarkation
APOE	aerial port of embarkation
AR	Army regulation; Army Reserve
ARTEP	Army Training and Evaluation Program
ASA-FM	Assistant Secretary of the Army - Financial Management
ASAT ASD	Automated Systems Approach to Training Administrative Services Division
ASI	additional skill identifier
ASO	administrative services office(r)
ASP	ammunition supply point
ATC	Army Training Center
ATMCT	Air Terminal Movement Control Team
ATSC	Army Training Support Command
AUEL	automated unit equipment list
AUTL	Army Universal Task List
BAH	basic allowance for housing
BAS	basic allowance for subsistence
BBPCT BCOC	blocking, bracing, packing, crating, and tie-down base cluster operations center
BDAR	battle damage assessment repair
BDOC	base defense operations center
BMC	bulk mail center
BN	battalion
BNCOC	Basic Noncommissioned Officer Course
BOS	base operations support; battlefield operating system
BSA	brigade support area

C2SRS	command, control, and strength reporting system
CA	civil affairs
CALFEX	combined arms live fire exercise
CALL	Center for Army Lessons Learned
CAPS	Commercial Accounts Processing System
CAS	close air support
CASCOM	Combined Arms Support Command
CATS	combined arms training strategy
CB	chemical, biological
CBR	chemical, biological, and radiological
CD	Casualty Division
C-E	communications-electronic
CFR	
CH	casualty feeder report
CIF	Chaplain
	central issue facility
CMF	career management field
CO	company
COA	Comptroller of the Army; course of action
COE	contemporary operating environment
COEA	cost and operational effectiveness analysis
COMSEC	communications security
CONUS	Continental United States
COOP	Continuity of Operations Plan
COPE	custodian of postal effects
COR	contracting officer's representative
COSCOM	Corps Support Command
CP	command post; check point
CPO	Civilian Personnel Office
CPOC	Corps Personnel Operations Center
CPR	cardio pulmonary resuscitation
CPX	command post exercise
CQ	charge of quarters
CRC	CONUS Replacement Center
CS	combat support
CSS	combat service support
СТА	common table of allowances
СТС	Combat Training Center
DA	Department of the Army
DACG	departure airfield control group
DAO	Defense Accounting Office
DAR	daily activity report
DCDR	deputy commander
DDN	defense data network
DE	directed energy
DEL	deployment equipment list
DEPEX	deployment exercise
DET	detachment
DFAS	Defense Finance and Accounting Service
DFBS	Defense Finance Battlefield System
DFR	dropped from rolls
DFSA	Designated Finance Support Activity
DFSC	Defense Finance Service Center
DFSO	Division Finance Support Office
DIF	difficulty, importance, frequency
DISCOM	Division Support Command
DIV	division

DJMPS DKIE DMM	Defense Joint Military Pay System decontamination kit, individual equipment Domestic Mail Manual
DO	disbursing officer
DOA	direct obligation authority
DOD DODAC	Department of Defense
DODAC	Department of Defense Ammunition Code Department of Defense Financial Management Regulation
DODIC	Department of Defense identification code
DODPM	Department of Defense Military Pay and Allowances Entitlements Manual
DOPS	Disbursing Office Processing System
DOV	disbursing office voucher
DROT	daily register of transactions
DS	direct support; decontaminating solution
DSA	division support area
DSSN	disbursing station symbol number
DTG	date-time group
EARS	Evaluation and Analysis Reports System
ECCM ECM	electronic counter-countermeasures electronic countermeasures
ECSR	enroute convoy support requirement
EDAS	Enlisted Distribution Assignment System
EDRE	emergency deployment readiness exercise
EEFI	essential elements of friendly information
EIMW	Equipment Inspection and Maintenance Worksheet
EOC	Emergency Operations Center
EOD	explosive ordnance disposal
EPW	enemy prisoner of war
ER	evaluation report
ERB	enlisted records brief
ETA EW	estimated time of arrival electronic warfare
EXEVAL	external evaluation
FAO	Finance and Accounting Office
FASCAM	family of scatterable mines
FASD	funding allowance system document
FAST	forward area support team
FB	finance battalion
FCN	fiscal control number
FD	finance detachment
FDRI	financial data reporting identifier
FG FINCOM	finance group finance command
FMCOM	field manual
FN	foreign national
FORSCOM	(United States Army) Forces Command
FRA	funded reimbursement authority
FRAGO	fragmentary order
FSB	forward support battalion
FST	finance support team
FSU	finance support unit
FTX	field training exercise
FY GP	fiscal year
GPO	group Government Printing Office
GRREG	graves registration
	<u>g </u>

GS	general support; general service
GTA	graphic training aid
HAZMAT	hazardous materials
HG	hand grenade
HHC	headquarters and headquarters company
HHD	headquarters and headquarters detachment
HN	host nation
HQ	headquarters
HQDA	Headquarters, Department of the Army
IASO	information assurance security officer
IATS	
	Integrated Army Travel System
IAW	in accordance with
ICP	Internal Control Program
IDT	inactive duty training
IG	Inspector General
INTSUM	intelligence summary
IPB	intelligence preparation of the battlefield
IPR	in-progress review
ISR	intelligence, surveillance, and reconnaissance
ITO	
	Installation Transportation Officer
JFC	Joint Force Commander
JFTR	Joint Federal Travel Regulation
KIA	killed in action
LCX	logistical coordination exercise
LES	leave and earnings statement
LIN	line item number
LNO	liaison officer
LOC	line of communications
LOD	line of duty
LOI	letter of instruction
LOMAH	location of miss and hit
LP	listening post
MA	marshaling area
MACOM	Major Army Command
MAPEX	map exercise
MCP	medical collection point
MCSR	Materiel Condition Status Report
MCT	movement control team
MDMP	military decision-making process
MEDEVAC	medical evacuation
METL	mission essential task list
METT-TC	mission, enemy, terrain, troops, time available, and civil considerations
MHE	materials handling equipment
MI	military intelligence
MIJI	meaconing, intrusion, jamming, interference
MIL	master incident list
MILES	Multiple Integrated Laser Engagement System
MILPER	military personnel
MMPA	master military pay account
MOA	memorandum of agreement
MOOTW	military operations other than war
MOPP	mission oriented protective posture
MOS	military occupational specialty
MOU	memorandum of understanding
MOUT	military operations on urban terrain
MP	military police

	· · · · · · · · · · · · · · · · · · ·
MPC	military payment certificate
MPO	Military Post Office
MPPM	Military Pay Procedures Manual
MPS	Military Postal Service
MPSA	Military Postal Service Agency
MQS	military gualification standards
MRE	meal, ready to eat
MST	Maintenance Support Team
MSU	
	Major Support Unit
MTF	medical treatment facility
MTMC	Military Traffic Management Command
MTOE	modified table of organization and equipment
MTP	mission training plan
MWR	morale, welfare, and recreation
NBC	nuclear, biological, and chemical
NCS	net control station
NGB	National Guard Bureau
NOK	next of kin
NRP	non-unit related personnel
NSN	nonstandard number
NTC	National Training Center
OC	observer/controller
OCONUS	outside continental United States
OEG	
	operational exposure guidance officer foundation standard
OFS	
OMPF	official military personnel file
OP	observation post
OPCON	operational control
OPFOR	opposing forces
OPLAN	operations plan
OPORD	operations order
OPSEC	operations security
PAD	Public Affairs Division; Personnel Actions Division
PAI	personnel asset inventory
PAM	pamphlet
PAO	Public Affairs Office
PASR	personnel accounting and strength reporting
PBO	property book officer
PCI	pre-combat inspection
PCS	permanent change of station
PD	personnel detachment; point of departure
PDDE	power-driven decontamination equipment
PERSCOM	personnel command
PIR	priority intelligence requirement
PLL	prescribed load list
РМ	Provost Marshal
PMCS	preventive maintenance checks and services
POD	point of departure; port of debarkation
POE	port of embarkation
POL	petroleum, oils, and lubricants
POM	preparation for oversea movement
POR	preparation of replacements for oversea movement
POV	privately owned vehicle
POW	prisoner of war
PRR	personnel requirements report
PSA	port support activity

PSB	personnel services battalion
PSD	Personnel Systems Division
PSNCO	personnel staff noncommissioned officer
PSR	personnel summary report; personnel status report; personnel strength report
PSS	personnel service support
PSSD	Personnel Service Support Directorate
PST	personnel service team
PTRO	personnel transaction by originator
PTRU	personnel transaction register by unit
RAA	redeployment assembly area
RAOC RC	rear area operations center Reserve Component
RD	Replacement Directorate
RES	radiation exposure status
RF	Reserve Forces
ROE	rules of engagement
RON	remain overnight
RRD	replacement regulating detachment
RP	release point
RT	receiver transmitter
RTD	return to duty
SA	staging area
SALUTE SBU	size, activity, location, unit, time, and equipment sensitive but unclassified
SCPE	simplified collective protection equipment
SDK	skin decontaminating kit
SF	standard form
SHELLREP	shelling report
SITREP	situation report
SJA	Staff Judge Advocate
SM	soldier's manual
SMCT	soldier's manual of common tasks
SOFA	Status of Forces Agreement
SOI SOP	signal operation instructions
SP	standing operating procedures start point
SPOD	sea port of debarkation
SPOE	sea port of embarkation
SPOTREP	spot report
SRP	soldier readiness processing
SSAN	social security account number
SSI	signal supplemental instructions
STANFINS	Standard Finance System
STATREP	status report
STB STP	super tropical bleach
STRAC	soldier training publication standards in training commission
STRIKEWARN	
STX	situational training exercise
T&EO	training and evaluation outline
ТА	theater Army
ΤΑΑ	theater Army area
TACAIR	tactical air
TADSS	training aids, devices, simulators, and simulations
	target areas of interest
TAMCA	Theater Army Movement Control Agency

TAPOC TB	Theater Army Personnel Operations Center technical bulletin
ТС	
TC-ACCIS	training circular Transportation Coordinator-Automated Command and Control Information
IC-ACCIS	System
TCF	tactical combat force
тсо	tactical control officer
TCP	traffic control point
TDA	table of distribution and allowances
TDY	temporary duty
T&EO	training and evaluation outline
TEWT	tactical exercise without troops
TFS	Treasury Financial Service
TG	trainer's guide
TM	technical manual
ТМА	training mission area
тос	tactical operations center
TOE	table of organization and equipment
TPFDD	Time-Phased Force Development Data
TRADOC	(United States Army) Training and Doctrine Command
TRP	target reference point
TSC	Theater Support Command; Training Support Center
TSOP	tactical standing operating procedure
TTP	tactics, techniques, and procedures
UAA	unit assembly area
UAV	unmanned aerial vehicle
UCMJ	Uniform Code of Military Justice
UEL	unit equipment list
UIC	unit identification code
UJTL	Universal Joint Task List
UMA	unit marshaling area
UMO	unit movement officer
UMT	unit ministry team
USASSI	United States Army Soldier Support Institute
USDA	US Department of Agriculture
USMTF	United States message text format
USPS	United States Postal Service
USR UXO	unit status report
WARNO	unexploded ordnance warning order
WCS	
WMD	weapon control system weapons of mass destruction
WSRO	weapon system replacement operations
XO	executive officer
Z	zulu time (Greenwich Mean Time)
<b>~</b>	

## DEFINITIONS

#### After-action review

A professional discussion of an event, focused on performance standards, that enables soldiers to discover for themselves what happened, why it happened, and how to sustain strengths and improve on weaknesses. It is a tool leaders, trainers, and units can use to get maximum benefit from every mission or task.

#### Army Training and Evaluation Program (ARTEP)

The cornerstone of unit training. It is the umbrella program used by the trainer and training manager in the training and evaluation of units. The ARTEP is a complete program enabling commanders to evaluate and develop collective training based on unit weaknesses, train the unit to overcome those weaknesses, and reevaluate. Success on the battlefield depends on the coordinated performance of collective and individual skills that are taught through the ARTEP MTP.

#### **Combined Arms Training Strategy (CATS)**

The Army's overarching strategy for the current and future training of the force. Its basis is a series of branch proponent unit and institutional strategies describing training events, frequencies, and resources required to train to standard. These strategies describe how the Army will train the total force to standard in the institutions and units and through self-development. CATS also documents the quantity and justification for all training resources required to execute the training.

## Military Qualification Standards (MQS) Manual (Will be replaced by OFS products)

MQS manuals list all common, shared, and branch-specific critical individual tasks for officers. The MQS manuals establish critical tasks, professional knowledges, and special emphasis areas required for officers to successfully perform their jobs. These manuals also provide reference courses and job aids to assist in task performance and self-development. They include --MQS I Manual of Common Tasks (Precommissioning Requirements); MQS II Manual of Common Tasks for Lieutenants and Captains; MQS II branch manuals (Lieutenants and Captains); MQS III Leader Development Manual (Majors and Lieutenant Colonels).

#### Mission essential task list (METL)

A compilation of collective mission essential tasks which must be successfully performed if an organization is to accomplish its wartime mission(s).

#### Serial

A serial can be a group of people, vehicles, equipment, or supplies and is used in airborne, air assault, amphibious operations, and convoys.

#### Soldier Manual of Common Tasks (SMCT)

A document which contains the critical tasks which every soldier must be able to perform in order to fight and win on the battlefield. It provides the conditions, standards, and performance measures for each common soldier critical task.

## Soldier Training Publication (STP)

Publications that contain critical individual tasks and other training information used to train soldiers in a specified MOS/SL. They standardize individual training; provide information and guidance in conducting individual training in the unit; and aid in training critical individual tasks. They consist of Soldier's Manuals, Trainer's Guides, Military Qualification Standards Manuals, and Officer Foundations Standards System Manuals.

## Soldier's manual (SM)

List critical task summaries for a specific MOS and skill level (SL); provide conditions, standards, and performance measures for each critical task.; and are the base documents for all MOS-specific individual task training and evaluation.

## **Warrior Ethos**

The Warrior Ethos forms the foundation for the American Soldier's spirit and total commitment to victory, in peace and war, always exemplifying ethical behavior and Army Values. Soldiers put the mission first, refuse to accept defeat, never quit, and never leave behind a fellow American. Their absolute faith in themselves and their comrades makes the United States Army invariably persuasive in peace and invincible in war.

## REFERENCES

Army Regulations		
AR 135-155	Promotion of Commissioned Officers and Warrant Officers other than General Officers 24 October 2001	
AR 140-158	Enlisted Personnel Classification, Promotion and Reduction 17 December 1997	
AR 190-11	Physical Security of Arms, Ammunition, and Explosives	
	12 February 1998	
AR 215-1	Administration of Morale, Welfare, and Recreation Activities and Nonappropriated Funds Instrumentalities 25 October 1998	
AR 220-1	Unit Status Reporting 10 June 2003	
AR 220-10	Preparation for Oversea Movement of Units (POM) 15 June 1973	
AR 25-1	Army Information Management 31 May 2002	
AR 27-1	Legal Services, Judge Advocate Legal Services 30 September 1996	
AR 350-1	Army Training 9 April 2003	
AR 350-41	Training in Units 19 March 1993	
AR 380-19	Information System Security 27 February 1998	
AR 380-5	Department of the Army Information Security Program 29 September 2000	
AR 385-10	Army Safety Program 29 February 2000	
AR 385-16	System Safety Engineering and Management 2 November 2001	
AR 525-13 (DR)	Antiterrorism 1 April 2002	
AR 530-1	Operations Security (OPSEC) 3 March 1995	
AR 55-162	Permits for Oversized, Overweight, or Other Special Military Movement	
AR 55-102	on Public Highways in the United States 1 January 1979	
AR 600-15	Indebtedness of Military Personnel 14 March 1986	
AR 600-55	The Army Driver and Operator Standardization Program (Selection, Training, Testing and Licensing) 31 December 1993	
AR 600-8-1	Army Casualty Operations/Assistance/Insurance 20 October 1994	
AR 600-8-101	Personnel Processing (In-and-Out and Mobilization Processing) 18 July 2003	
AR 600-8-19	Enlisted Promotions and Reductions 2 May 2003	
AR 600-8-22	Military Awards 25 February 1995	
AR 600-8-24	Officer Transfers and Discharges 3 February 2003	
AR 600-8-29	Officer Promotions 30 November 1994	
AR 600-8-6	Personnel Accounting and Strength Reporting 24 September 1998	
AR 608-18	The Army Family Advocacy Program 1 September 1995	
AR 608-99	Family Support, Child Custody, and Paternity 1 November 1994	
AR 635-10	Processing Personnel for Separation 1 July 1984	
AR 635-200	Enlisted Personnel 1 November 2000	
AR 635-5	Separation Documents 15 September 2000	
AR 690-11	Mobilization Planning and Management 14 September 1990	
AR 700-138	Army Logistics Readiness and Sustainability 16 September 1997	
AR 700-84	Issue and Sale of Personal Clothing 28 February 1994	
AR 710-2	Inventory Management Supply Policy Below the Wholesale Level	
	31 October 1997	

AR 710-3	Asset and Transaction Reporting System 31 March 1998
AR 750-1	Army Materiel Maintenance Policy and Retail Maintenance Operations
	1 July 1996

# Department of Army Pamphlets

DA PAM 360-525	Family Assistance Handbook for Mobilization 1 January 1984	
DA PAM 600-72	Army Manpower Mobilization 8 July 1990	
DA PAM 600-8-1	Standard Installation/Division Personnel System (SIDPERS) Battalion S Level Procedures 1 March 1989	
DA PAM 608-47	A Guide to Establishing Family Support Groups 16 August 1993	
DA PAM 710-2-1	Using Unit Supply System (Manual Procedures) 31 December 1997	
DA PAM 710-2-2	Supply Support Activity Supply System: Manual Procedures 30 September 1998	
DA PAM 738-750	Functional Users Manual for the Army Maintenance Management System (TAMMS) 1 August 1994	
DA PAM 750-35	Guide for Motor Pool Operations 1 August 1994	

# Department of Defense Publications

# **Field Manuals**

FM 100-14	Risk Management 23 April 1998		
FM 100-17	Mobilization, Deployment, Redeployment, Demobilization		
	28 October 1992		
FM 100-17-5	Redeployment 29 September 1999		
FM 10-1	Quartermaster Principles 11 August 1994		
FM 101-5	Staff Organization and Operations 31 May 1997		
FM 101-5-1	Operational Terms and Graphics 30 September 1997		
FM 10-23	Basic Doctrine for Army Field Feeding and Class I Operations Management 18 April 1996		
FM 10-27	General Supply in Theaters of Operations 20 April 1993		
FM 10-27-1	Tactics, Techniques, and Procedures for Quartermaster General Support Supply Operations 20 April 1993		
FM 10-27-2	Tactics, Techniques, and Procedures for Quartermaster Direct Support Supply and Field Service Operations 18 June 1991		
FM 10-27-4	Organizational Supply and Services for Unit Leaders 14 April 2000		
FM 10-64	Mortuary Affairs Operations 16 February 1999		
FM 12-6	Personnel Doctrine 9 September 1994		
FM 19-4	Military Police Team, Squad, Platoon Combat Operations 7 May 1993		
FM 19-40	Enemy Prisoners of War, Civilian Internees, and Detained Persons		
	27 February 1976		
FM 20-3	Camouflage, Concealment, and Decoys 30 August 1999		
FM 21-10	Field Hygiene and Sanitation 1 June 2000		
FM 21-20	Physical Fitness Training 30 September 1992		
FM 21-60	Visual Signals 30 September 1987		
FM 21-75	Combat Skills of the Soldier 3 August 1984		
FM 22-51	Leaders' Manual for Combat Stress Control 29 September 1994		
FM 24-1	Signal Support in the Airland Battle 15 October 1990		
FM 24-18	Tactical Single-Channel Radio Communications Techniques		

	30 September 1987		
FM 24-33	Communications Techniques Electronic Counter-Countermeasures		
	17 July 1990		
FM 24-35	Communication-Electronics Operations Instructions (CEOI)		
	26 October 1990		
FM 24-35-1	Signal Supplemental Instructions 2 October 1990		
FM 25-5	Training for Mobilization and War 25 January 1985		
FM 3-0	Operations 14 June 2001		
FM 3-06	Urban Operations 1 June 2003		
FM 3-07	Stability Operations and Support Operations		
FM 3-100-4	Environmental Considerations in Military Operations 15 June 2000		
FM 3-11	Multiservice, Tactics, Techniques, and Procedures for Nuclear,		
	Biological, and Chemical Defense Operations 10 March 2003		
FM 3-11.21	Multi-Service Tactics, Techniques, and Procedures for Nuclear,		
	Biological, and Chemical Aspects of Consequential Management		
	12 December 2001		
FM 3-11-3	NBC Contamination Avoidance 16 November 1992		
FM 3-11-4	Multiservice Tactics, Techniques, and Procedures for Nuclear, Biological, and Chemical (NBC) Protection 2 June 2003		
FM 3-11-5	NBC Decontamination 28 July 2000		
FM 3-19.30	Physical Security 8 January 2001		
FM 3-19-30	Physical Security 8 January 2001		
FM 3-25.26	Map Reading and Land Navigation 20 July 2001		
FM 34-1	Intelligence and Electronic Warfare Operations 27 September 1994		
FM 34-54	Technical Intelligence 30 January 1998		
FM 34-60	Counterintelligence 3 October 1995		
FM 34-80	Brigade and Battalion Intelligence and Electronic Warfare Operations		
1 1 1 3 4 - 00	15 April 1986		
FM 3-6	Field Behavior of NBC Agents (Including Smoke & Incendiaries)		
	3 November 1986		
FM 3-90	Tactics 4 July 2001		
FM 4-0	Combat Service Support 29 August 2003		
FM 4-01.011	Unit Movement Operations 31 October 2002		
FM 4-02	Force Health Protection in a Global Environment 13 February 2003		
FM 4-02.283	Treatment of Nuclear and Radiological Casualties 20 December 2001		
FM 4-02.6	The Medical Company - Tactics, Techniques, and Procedures		
	1 August 2002		
FM 4-02.7	Health Service Support in a Nuclear, Biological, and Chemical		
	Environment, Tactics, Techniques, and Procedures 1 October 2002		
FM 4-25.11	First Aid 23 December 2002		
FM 4-30.3	Maintenance Operations and Procedures 1 September 2000		
FM 44-8	Combined Arms for Air Defense 1 June 1999		
FM 44-80	Visual Aircraft Recognition 30 September 1996		
FM 5-104	General Engineering 12 November 1986		
FM 55-1	Transportation Operations 3 October 1995		
FM 55-10	Movement Control 9 February 1999		
FM 55-12	Movement of Units in Air Force Aircraft		
FM 55-15	Transportation Reference Data 27 October 1997		

FM 55-30	Army Motor Transport Units and Operations 27 June 1997		
FM 6-22-5	Combat Stress 23 June 2000		
FM 6-30	Tactics, Techniques, and Procedures for Observed Fire 16 July 1991		
FM 7-0	Training the Force 22 October 2002		
FM 7-1	Battle Focused Training		
FM 7-10	The Infantry Rifle Company 14 December 1990		
FM 7-20	The Infantry Battalion 6 April 1992		
FM 7-30	The Infantry Brigade 3 October 1995		
FM 7-8	The Infantry Platoon and Squad (Infantry, Airborne, Air Assault, Ranger) (How to Fight) 22 April 1992		
FM 8-10-26	Employment of the Medical Company (Air Ambulance)		
	16 February 1999		
FM 8-10-6	Medical Evacuation in a Theater of Operations, Tactics, Techniques, and Procedures 14 April 2000		
FM 8-284	Treatment of Biological Warfare Agent Casualties 17 July 2000		
FM 8-285	Treatment of Chemical Agent Casualties and Conventional Military Chemical Injuries 22 December 1995		
FM 8-42	Combat Health Support in Stability Operations and Support Operations 22 October 1997		
FM 8-55	Planning for Health Service Support 9 September 1994		
FM 8-9	NATO Handbook on the Medical Aspects of NBC Defensive Operations 1 February 1996		
Joint Publications			
JP 3-07.2	Joint Tactics, Techniques, and Procedures for Antiterrorism 17 March 1998		
JP 3-08	Interagency Coordination During Joint Operation Vol II 9 October 1996		
JP 3-54	Joint Doctrine for Operations Security 24 January 1997		
JP 4-01.3	Joint Tactics, Techniques, and Procedures for Movement Control 21 June 1996		
JP 4-06	Joint Doctrine and Joint Tactics, Techniques, and Procedures for Mortuary Affairs Operations		
Other Product Types			
FC 100-37-1	Unit Terrorist Counteraction		
FORS REG 55-1	Unit Movement Planning 1 October 1995		

ARTEP MISSION TRAINING PLAN USER FEEDBACK For use of this form, see the applicable ARTEP MTP; the proponent agency is TRADOC.			
An important aspect of the MTP is user feedback. To produce the best possible product that meets the needs of the leader and trainer, your opinion of this product is solicited and will be helpful in the development of future products and revisions to this product. Please answer all questions frankly by checking your response or by providing specific comments.			
1. MTP NUMBER 2. DATE (YYYYMMDD)			
3. MTP TITLE			
4. NAME	5. DUTY POSITION		
6. ADDRESS	7. PHONE NUMBER		
	8. FAX PHONE NUMBER		
	9. E-MAIL ADDRESS		
YES NO 10. Do chapters 1 through 6 and the appendices aid in the understanding and use of this MTP?			
YES NO 11. Are training objectives complete, correct, and clear?			
YES NO 12. Is the MTP written so that it	YES NO 12. Is the MTP written so that it is usable by the first-line supervisor?		
YES NO 13. Are the conditions and stand	YES NO 13. Are the conditions and standards realistic?		
14. COMMENTS			
DA FORM 7507, APR 2003 USAPA V1.00			

ARTEP 12-402-MTP

# ARTEP 12-402-MTP 17 OCTOBER 2003

By Order of the Secretary of the Army:

# PETER J. SCHOOMAKER

General, United States Army Chief of Staff

Official:

Joel B. Hula

JOEL B. HUDSON Administrative Assistant to the Secretary of the Army 0328703

# **DISTRIBUTION:**

*Active Army, Army National Guard, and US Army Reserve:* Not to be distributed. Electronic Means Only.

PIN: 071644-000